FINITE TYPE INVARIANTS OF W-KNOTTED OBJECTS: FROM ALEXANDER TO KASHIWARA AND VERGNE

DROR BAR-NATAN AND ZSUZSANNA DANCSO

ABSTRACT. w-Knots, and more generally, w-knotted objects (w-braids, w-tangles, etc.) make a class of knotted objects which is <u>w</u>ider but <u>w</u>eaker than their "<u>u</u>sual" counterparts. To get (say) w-knots from u-knots, one has to allow non-planar "virtual" knot diagrams, hence enlarging the the base set of knots. But then one imposes a new relation, the "over-crossings commute" relation, further beyond the ordinary collection of Reidemeister moves, making w-knotted objects a bit weaker once again.

The group of w-braids was studied (under the name "welded braids") by Fenn, Rimanyi and Rourke [FRR] and was shown to be isomorphic to the McCool group [Mc] of "basisconjugating" automorphisms of a free group F_n — the smallest subgroup of $\operatorname{Aut}(F_n)$ that contains both braids and permutations. Brendle and Hatcher [BH], in work that traces back to Goldsmith [Gol], have shown this group to be a group of movies of flying rings in \mathbb{R}^3 . Satoh [Sa] studied several classes of w-knotted objects (under the name "weakly-virtual") and has shown them to be closely related to certain classes of knotted surfaces in \mathbb{R}^4 . So w-knotted objects are algebraically and topologically interesting.

In this article we study finite type invariants of several classes of w-knotted objects. Following Berceanu and Papadima [BP], we construct a homomorphic universal finite type invariant of w-braids, and hence show that the McCool group of automorphisms is "1formal". We also construct a homomorphic universal finite type invariant of w-tangles. We find that the universal finite type invariant of w-knots is more or less the Alexander polynomial (details inside).

Much as the spaces \mathcal{A} of chord diagrams for ordinary knotted objects are related to metrized Lie algebras, we find that the spaces \mathcal{A}^w of "arrow diagrams" for w-knotted objects are related to not-necessarily-metrized Lie algebras. Many questions concerning w-knotted objects turn out to be equivalent to questions about Lie algebras. Most notably we find that a homomorphic universal finite type invariant of w-knotted trivalent graphs is essentially the same as a solution of the Kashiwara-Vergne [KV] conjecture and much of the Alekseev-Torrosian [AT] work on Drinfel'd associators and Kashiwara-Vergne can be re-intepreted as a study of w-knotted trivalent graphs.

The true value of w-knots, though, is likely to emerge later, for we expect them to serve as a <u>w</u>armup example for what we expect will be even more interesting — the study of <u>v</u>irtual knots, or v-knots. We expect v-knotted objects to provide the global context whose projectivization (or "associated graded structure") will be the Etingof-Kazhdan theory of deformation quantization of Lie bialgebras [EK].

Date: Oct. 3, 2011.

¹⁹⁹¹ Mathematics Subject Classification. 57M25.

Key words and phrases. virtual knots, w-braids, w-knots, w-tangles, knotted graphs, finite type invariants, Alexander polynomial, Kashiwara-Vergne, associators, free Lie algebras.

This work was partially supported by NSERC grant RGPIN 262178. Electronic version and related files at BNO, http://www.math.toronto.edu/~drorbn/papers/WKO/.

Contents

1. Introduction	3
1.1. Dreams	3
1.2. Stories	4
1.3. The Bigger Picture	5
1.4. Plans	6
1.5. Acknowledgement	6
2. w-Braids	7
2.1. Preliminary: Virtual Braids, or v-Braids.	7
2.2. On to w-Braids	10
2.3. Finite Type Invariants of v-Braids and w-Braids	15
2.4. Expansions for w-Braids	18
2.5. Some Further Comments	20
3. w-Knots	24
3.1. v-Knots and w-Knots	25
3.2. Finite Type Invariants of v-Knots and w-Knots	28
3.3. Some Dimensions	30
3.4. Expansions for w-Knots	32
3.5. Jacobi Diagrams, Trees and Wheels	33
3.6. The Relation with Lie Algebras	38
3.7. The Alexander Polynomial	40
3.8. Proof of Theorem 3.27	42
3.9. Some Further Comments	49
4. Algebraic Structures, Projectivizations, Expansions, Circuit Algebras	50
4.1. Algebraic Structures	50
4.2. Projectivization	52
4.3. Expansions and Homomorphic Expansions	55
4.4. Circuit Algebras	56
5. w-Tangles	60
5.1. v-Tangles and w-Tangles	60
5.2. $\mathcal{A}^w(\uparrow_n)$ and the Alekseev-Torossian Spaces	61
5.3. The Relationship with u-Tangles	64
6. w-Tangled Graphs	65
7. Odds and Ends	66
7.1. What means "closed form"?	66
7.2. The Injectivity of $i_u: F_n \to wB_{n+1}$	67
7.3. Finite Type Invariants of v-Braids and w-Braids, in some Detail	68
7.4. Finite type invariants of w-braids	70
7.5. Arrow Diagrams to Degree 2	71
8. Glossary of notation	72
References	73
To Do	76
Recycling	76

1. INTRODUCTION

1.1. Dreams. I have a dream¹, at least partially founded on reality, that many of the difficult algebraic equations in mathematics, especially those that are written in graded spaces, more especially those that are related in one way or another to quantum groups [Dr1], and even more especially those related to the work of Etingof and Kazhdan EK, can be understood, and indeed, would appear more natural, in terms of finite type invariants of various topological objects.

I believe this is the case for Drinfel'd's theory of associators Drinfeld: QuasiHopf Dr2, which can be interpreted as a theory of well-behaved universal finite type invariants of parenthesized tangles² [LM2, BN3], and even more elegantly, as a theory of universal finite type invariants of knotted trivalent graphs Dal.

I believe this is the case for Drinfel'd's "Grothendieck-Teichmuller group" Dr3 which is better understood as a group of automorphisms of a certain algebraic structure, also related to universal finite type invariants of parenthesized tangles BN6.

And I'm optimistic, indeed I believe, that sooner or later the work of Etingof and Kazhdan EK on quantization of Lie bialgebras will be re-interpreted as a construction of a well-behaved universal finite type invariant of virtual knots [Ka2] or of some other class of virtually knotted objects. Some steps in that direction were taken by Haviv Havi.

I have another dream, to construct a useful "Algebraic Knot Theory". As at least a partial writeup exists BN8, I'll only state that an important ingredient necessary to fulfill that dream would be a "closed form"³ formula for an associator, at least in some reduced sense. Formulas for associators or reduced associators were in themselves the goal of several studies undertaken for various other reasons [LM1, Lie, Kur, Lee].

seecdreams

¹Understanding an author's history and psychology ought never be necessary to understand his/her papers, yet it may be helpful. Nothing material in the rest of this paper relies on Section I.I.

²"q-tangles" in [LM2], "non-associative tangles" in [BN3].

³The phrase "closed form" in itself requires an explanation. See Section 7.1.

1.2. Stories. Thus I was absolutely delighted when in January 2008 Anton Alekseev described to me his joint work [AT] with Charles Torossian — he told me they found a relationship between the Kashiwara-Vergne conjecture [KV], a cousin of the Duflo isomorphism (which I already knew to be knot-theoretic [BLT]), and associators taking values in a space called **soer**, which I could identify as "tree-level Jacobi diagrams", also a knot-theoretic space related to the Milnor invariants [BN2, HM]. What's more, Anton told me that in certain quotient spaces the Kashiwara-Vergne conjecture can be solved explicitly; this should lead to some explicit associators!

So I spent the following several months trying to understand [AT], and this paper is a summary of my efforts. The main thing I learned is that the Alekseev-Torossian paper, and with it the Kashiwara-Vergne conjecture, fit very nicely with my first dream recalled above, about interpreting algebra in terms of knot theory. Indeed much of [AT] can be reformulated as a construction and a discussion of a well-behaved universal finite type invariant Z of a certain class of knotted objects (which I will call here w-knotted), a certain natural quotient of the space of virtual knots (more precisely, virtual trivalent tangles). And my hopes remain high that later I (or somebody else) will be able to exploit this relationship in directions compatible with my second dream recalled above, on the construction of an "algebraic knot theory".

The story, in fact, is prettier than I was hoping for, for it has the following additional qualities:

- w-Knotted objects are quite interesting in themselves: as stated in the abstract, they are related to combinatorial group theory via "basis-conjugating" automorphisms of a free group F_n , to groups of movies of flying rings in \mathbb{R}^3 , and more generally, to certain classes of knotted surfaces in \mathbb{R}^4 . The references include [BH, FRR, Gol, Mc, Sa].
- The "chord diagrams" for w-knotted objects (really, these are "arrow diagrams") describe formulas for invariant tensors in spaces pertaining to not-necessarily-metrized Lie algebras in much of the same way as ordinary chord diagrams for ordinary knotted objects describe formulas for invariant tensors in spaces pertaining to metrized Lie algebras. This observation is bound to have further implications.
- Arrow diagrams also describe the Feynman diagrams of topological BF theory [CCM, CCFM] and of a certain class of Chern-Simons theories [Na]. Thus it is likely that our story is directly related to quantum field theory⁴.
- When composed with the map from knots to w-knots, Z becomes the Alexander polynomial. For links, it becomes an invariant stronger than the multi-variable Alexander polynomial which contains the multi-variable Alexander polynomial as an easily identifiable reduction. On other w-knotted objects Z has easily identifiable reductions that can be considered as "Alexander polynomials" with good behaviour relative to various knot-theoretic operations — cablings, compositions of tangles, etc. There is also a certain specific reduction of Z that can be considered as the "ultimate Alexander polynomial" in the appropriate sense, it is the minimal extension of the Alexander polynomial to other knotted objects which is well behaved under a whole slew of knot theoretic operations, including the ones named above.

⁴Some non-perturbative relations between BF theory and w-knots was discussed by Baez, Wise and Crans BWC.

	u-Knots	∣> v-Knots	w-Knots
Topology	Ordinary (<u>u</u> sual) knotted objects in 3D — braids, knots, links, tangles, knot- ted graphs, etc.	<u>V</u> irtual knotted objects — "algebraic" knotted objects, or "not specifically embed- ded" knotted objects; knots drawn on a surface, modulo stabilization.	Ribbon knotted objects in 4D; "flying rings". Like v, but also with "overcrossings commute".
Algebra Combinatorics	Chord diagrams and Jacobi diagrams, modulo $4T$, STU , IHX , etc.	Arrow diagrams and v- Jacobi diagrams, modulo $6T$ and various "directed" $STUs$ and $IHXs$, etc.	Like v, but also with "tails commute". Only "two in one out" internal vertices.
	Finite dimensional metrized Lie algebras, represen- tations, and associated spaces.	Finite dimensional Lie bi-algebras, representations, and associated spaces.	Finite dimensional co- commutative Lie bi-algebras (i.e., $\mathfrak{g} \ltimes \mathfrak{g}^*$), representations, and associated spaces.
High Algebra Low	The Drinfel'd theory of asso- ciators.	Likely, quantum groups and the Etingof-Kazhdan theory of quantization of Lie bi- algebras.	The Kashiwara-Vergne- Alekseev-Torossian theory of convolutions on Lie groups and Lie algebras.

Figure 1. The u-v-w Stories

1.3. The Bigger Picture. Parallel to the w-story run the possibly more significant u-story and v-story. The u-story is about u-knots, or more generally, u-knotted objects (braids, links, tangles, etc.), where "u" stands for <u>u</u>sual; hence the u-story is about ordinary knot theory. The v-story is about v-knots, or more generally, v-knotted objects, where "v" stands for <u>v</u>irtual, in the sense of Kauffman [Ka2].

The three stories, u, v, and w, are different from each other. Yet they can be told along similar lines — first the knots (topology), then their finite type invariants and their "chord diagrams" (combinatorics), then those map into certain universal enveloping algebras and similar spaces associated with various classes of Lie algebras (low algebra), and finally, in order to construct a "good" universal finite type invariant, in each case one has to confront a certain deeper algebraic subject (high algebra). These stories are summarized in a table form in Figure 1.

u-Knots map into v-knots, and v-knots map into w-knots⁵. The other parts of our stories, the "combinatorics" and "low algebra" and "high algebra" rows of Figure 1, are likewise related, and this relationship is a crucial part of our overall theme. Thus we cannot and will not tell the w-story in isolation, and while it is central to this article, we will necessarily also include some episodes from the u and v series.

fig:uvw

⁵Though the composition " $u \to v \to w$ " is not 0. In fact, the map $u \to w$ is injective.

1.4. **Plans.** Our order of proceedings is: w-braids (pp. 7), w-knots (pp. 24), generalities (pp. 50), w-tangles (pp. 60), w-tangled graphs (pp. 65), and then some odds and ends (pp. 66). For more detailed information consult the "Section Summary" paragraph at the beginning of each of the sections. A glossary of notation is on page 72.

1.5. Acknowledgement. I wish to thank Anton Alekseev, Jana Archibald, Scott Carter, Karene Chu, Zsuzsanna Dancso, Iva Halacheva, Joel Kamnitzer, Lou Kauffman, Peter Lee, Louis Leung, and Dylan Thurston for comments and suggestions.

2. W-BRAIDS

Section Summary. This section is largely a compilation of existing literature, though we also introduce the language of arrow diagrams that we use throughout the rest of the paper. We define v-braids and then w-braids and survey their relationship with basis-conjugating automorphisms of free groups and with "the group of flying rings in \mathbb{R}^{3n} (really, a group of knotted tubes in \mathbb{R}^4). We then play the usual game of introducing finite type invariants, weight systems, chord diagrams (arrow diagrams, for this case), and 4T-like relations. Finally we define and construct a universal finite type invariant for w-braids. It turns out that the only algebraic tool we need to use is the formal exponential function $\exp(a) := \sum a^n/n!$.

tualBraids

2.1. Preliminary: Virtual Braids, or v-Braids. Our main object of study for this section, w-braids, are best viewed as "virtual braids" [Ba, KL, BB], or v-braids, modulo one additional relation. Hence we start with v-braids.

It is simplest to define v-braids in terms of generators and relations, either algebraically or pictorially. This can be done in at least two ways — the easier-at-first but philosophically-less-satisfactory "planar" way, and the harder to digest but morally more correct "abstract" way.⁶

ec:Planar

2.1.1. The "Planar" Way. For a natural number n set vB_n to be the group generated by symbols σ_i $(1 \le i \le n-1)$, called "crossings" and graphically represented by an overcrossing \times "between strand i and strand i + 1" (with inverse \times)⁷, and s_i , called "virtual crossings" and graphically represented by a non-crossing, \times , also "between strand i and strand i + 1", subject to the following relations:

• The subgroup of wB_n generated by the virtual crossings s_i is the symmetric group S_n , and the s_i 's correspond to the transpositions (i, i + 1). That is, we have

$$s_i^2 = 1,$$
 $s_i s_{i+1} s_i = s_{i+1} s_i s_{i+1},$ and if $|i-j| > 1$ then $s_i s_j = s_j s_i.$ (1) eq:sRelation

In pictures, this is

$$\sum_{i \ i+1 \ i} \bigwedge_{i \ i+1} \bigvee_{i \ i+1i+2} \bigwedge_{i \ i+1i+2} \bigvee_{i \ i+1i+2} \bigvee_{i \ i+1} \cdots \bigvee_{j \ j+1} \bigwedge_{i \ i+1} \bigvee_{j \ j+1} (2)$$
 eq:sRels

Note that we read our braids from bottom to top.

• The subgroup of wB_n generated by the crossings σ_i 's is the usual braid group uB_n , and σ_i corresponds to the braiding of strand *i* over strand i + 1. That is, we have

$$\sigma_i \sigma_{i+1} \sigma_i = \sigma_{i+1} \sigma_i \sigma_{i+1}, \quad \text{and if } |i-j| > 1 \text{ then } \sigma_i \sigma_j = \sigma_j \sigma_i.$$
 (3) |eq:R3

⁶Compare with a similar choice that exists in the definition of manifolds, as either appropriate subsets of some ambient Euclidean spaces (module some equivalences) or as abstract gluings of coordinate patches (modulo some other equivalences). Here in the "planar" approach of Section 21.1 we consider v-braids as "planar" objects, and in the "abstract approach" of Section 2.1.2 they are just "gluings" of abstract "crossings", not drawn anywhere in particular.

⁷We sometimes refer to \times as a "positive crossing" and to \times as a "negative crossing".

In pictures, dropping the indices, this is

$$\begin{array}{c} & & \\ & & & \\ & & \\ & & & \\ & & \\ & & & \\ & & \\ & & & \\ & & & \\ & & & \\ & &$$

The first of these relations is the "Reidemeister 3 move"⁸ of knot theory. The second is sometimes called "locality in space" BN3.

• Some "mixed relations",

 $s_i \sigma_{i+1}^{\pm 1} s_i = s_{i+1} \sigma_i^{\pm 1} s_{i+1},$ and if |i-j| > 1 then $s_i \sigma_j = \sigma_j s_i.$ (5)eq:MixedRe

In pictures, this is

$$=$$
 and
$$=$$

$$=$$

$$=$$

$$=$$

$$=$$

$$=$$

$$=$$

$$=$$

$$=$$

$$=$$

$$=$$

$$=$$

$$=$$

$$=$$

$$=$$

$$=$$

$$=$$

$$=$$

$$=$$

$$=$$

$$=$$

$$=$$

$$=$$

$$=$$

$$=$$

$$=$$

$$=$$

$$=$$

$$=$$

$$=$$

$$=$$

$$=$$

$$=$$

$$=$$

$$=$$

$$=$$

$$=$$

$$=$$

$$=$$

$$=$$

$$=$$

$$=$$

$$=$$

$$=$$

$$=$$

$$=$$

$$=$$

$$=$$

$$=$$

$$=$$

$$=$$

$$=$$

$$=$$

$$=$$

$$=$$

$$=$$

$$=$$

$$=$$

$$=$$

$$=$$

$$=$$

$$=$$

$$=$$

$$=$$

$$=$$

$$=$$

$$=$$

$$=$$

$$=$$

$$=$$

$$=$$

$$=$$

$$=$$

$$=$$

$$=$$

$$=$$

$$=$$

$$=$$

$$=$$

$$=$$

$$=$$

$$=$$

$$=$$

$$=$$

$$=$$

$$=$$

$$=$$

$$=$$

$$=$$

$$=$$

$$=$$

$$=$$

$$=$$

$$=$$

$$=$$

$$=$$

$$=$$

$$=$$

$$=$$

$$=$$

$$=$$

$$=$$

$$=$$

$$=$$

$$=$$

$$=$$

$$=$$

$$=$$

$$=$$

$$=$$

$$=$$

$$=$$

$$=$$

$$=$$

$$=$$

$$=$$

$$=$$

$$=$$

$$=$$

$$=$$

$$=$$

$$=$$

$$=$$

$$=$$

$$=$$

$$=$$

$$=$$

$$=$$

$$=$$

$$=$$

$$=$$

$$=$$

$$=$$

$$=$$

$$=$$

$$=$$

$$=$$

$$=$$

$$=$$

$$=$$

$$=$$

$$=$$

$$=$$

$$=$$

$$=$$

$$=$$

$$=$$

$$=$$

$$=$$

$$=$$

$$=$$

$$=$$

$$=$$

$$=$$

$$=$$

$$=$$

$$=$$

$$=$$

$$=$$

$$=$$

$$=$$

$$=$$

$$=$$

$$=$$

$$=$$

$$=$$

$$=$$

$$=$$

$$=$$

$$=$$

$$=$$

$$=$$

$$=$$

$$=$$

$$=$$

$$=$$

$$=$$

$$=$$

$$=$$

$$=$$

$$=$$

$$=$$

$$=$$

$$=$$

$$=$$

$$=$$

$$=$$

$$=$$

$$=$$

$$=$$

$$=$$

$$=$$

$$=$$

$$=$$

$$=$$

$$=$$

$$=$$

$$=$$

$$=$$

$$=$$

$$=$$

$$=$$

$$=$$

$$=$$

$$=$$

$$=$$

$$=$$

$$=$$

$$=$$

$$=$$

$$=$$

$$=$$

$$=$$

$$=$$

$$=$$

$$=$$

$$=$$

$$=$$

$$=$$

$$=$$

$$=$$

$$=$$

$$=$$

$$=$$

$$=$$

$$=$$

$$=$$

$$=$$

$$=$$

$$=$$

$$=$$

$$=$$

$$=$$

$$=$$

$$=$$

$$=$$

$$=$$

$$=$$

$$=$$

$$=$$

$$=$$

$$=$$

$$=$$

$$=$$

$$=$$

$$=$$

$$=$$

$$=$$

$$=$$

$$=$$

$$=$$

$$=$$

$$=$$

$$=$$

$$=$$

$$=$$

$$=$$

$$=$$

$$=$$

$$=$$

$$=$$

$$=$$

$$=$$

$$=$$

$$=$$

$$=$$

$$=$$

$$=$$

$$=$$

$$=$$

$$=$$

$$=$$

$$=$$

$$=$$

$$=$$

$$=$$

$$=$$

$$=$$

$$=$$

$$=$$

$$=$$

$$=$$

$$=$$

$$=$$

$$=$$

$$=$$

$$=$$

$$=$$

$$=$$

$$=$$

$$=$$

$$=$$

$$=$$

$$=$$

$$=$$

$$=$$

$$=$$

$$=$$

$$=$$

$$=$$

$$=$$

$$=$$

$$=$$

$$=$$

$$=$$

$$=$$

$$=$$

$$=$$

$$=$$

$$=$$

$$=$$

$$=$$

$$=$$

$$=$$

$$=$$

$$=$$

$$=$$

$$=$$

$$=$$

$$=$$

$$=$$

$$=$$

$$=$$

$$=$$

$$=$$

$$=$$

$$=$$

$$=$$

$$=$$

$$=$$

$$=$$

$$=$$

$$=$$

$$=$$

$$=$$

$$=$$

$$=$$

$$=$$

$$=$$

m:Skeleton

Remark 2.1. The "skeleton" of a v-braid B is the set of strands appearing in it, retaining the association between their beginning and ends but ignoring all the crossing information. More precisely, it is the permutation induced by tracing along B, and even more precisely it is the image of B via the "skeleton morphism" $\varsigma: vB_n \to S_n$ defined by $\varsigma(\sigma_i) = \varsigma(s_i) = s_i$ (or pictorially, by $\varsigma(\aleph) = \varsigma(\aleph) = \aleph$). Thus the symmetric group S_n is both a subgroup and a quotient group of vB_n .

Like there are pure braids to accompany braids, there are pure virtual braids as well:

Definition 2.2. A pure v-braid is a v-braid whose skeleton is the identity permutation; the group PvB_n of all pure v-braids is simply the kernel of the skeleton morphism $\varsigma: vB_n \to S_n$.

We note the sequence of group homomorphisms

$$1 \longrightarrow PvB_n \longleftrightarrow vB_n \xrightarrow{\varsigma} S_n \longrightarrow 1. \tag{7} \quad \text{eq:ExcatSe}$$

This sequence is exact and split, with the splitting given by the inclusion $S_n \hookrightarrow vB_n$ mentioned above (1). Therefore we have that

$$vB_n = PvB_n \rtimes S_n.$$
 (8) |eq:vBSemiD

c:Abstract

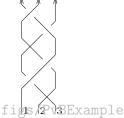
$$vB_n = PvB_n \rtimes S_n. \tag{8}$$

2.1.2. The "Abstract" Way. The relations $\begin{pmatrix} eq: sRelseq: MixedRels \\ 2 \end{pmatrix}$ and $\begin{pmatrix} eq: sRelseq: MixedRels \\ 6 \end{pmatrix}$ that govern the behaviour of virtual crossings precisely say that virtual crossings really are "virtual" — if a piece of strand is routed within a braid so that there are only virtual crossings around it, it can be rerouted in any other "virtual only" way, provided the ends remain fixed (this is Kauffman's "detour move" [Ka2, KL]). Since a v-braid B is independent of the routing of virtual pieces of strand, we may as well never supply this routing information.

⁸The Reidemeister 2 move is the relations $\sigma_i \sigma_i^{-1} = 1$ which is part of the definition of "a group". There is no Reidemeister 1 move in the theory of braids.

Thus for example, a perfectly fair verbal description of the (pure!) v-braid on the right is "strand 1 goes over strand 3 by a positive crossing then likewise positively over strand 2 then negatively over 3 then 2 goes positively over 1". We don't need to specify how strand 1 got to be near strand 3 so it can go over it it got there by means of virtual crossings, and it doesn't matter how. Hence we arrive at the following "abstract" presentation of PvB_n and vB_n :

<u>akov:VirtualAndUniversal</u>



Proposition 2.3. (E.g. [Ba])

(1) The group PvB_n of pure v-braids is isomorphic to the group generated by symbols σ_{ij} for $1 \le i \ne j \le n$ (meaning "strand i crosses over strand j at a positive crossing"⁹). subject to the third Reidemeister move and to locality in space (compare with (3) and (4)):

$\sigma_{ij}\sigma_{ik}\sigma_{jk} = \sigma_{jk}\sigma_{ik}\sigma_{ij}$	whenever	$ \{i, j, k\} = 3,$
$\sigma_{ij}\sigma_{kl}=\sigma_{kl}\sigma_{ij}$	whenever	$ \{i, j, k, l\} = 4.$

(2) If $\tau \in S_n$, then with the action $\sigma_{ij}^{\tau} := \sigma_{\tau i,\tau j}$ we recover the semi-direct product decomposition $vB_n = PvB_n \rtimes S_n$.

 $^{^{9}\}text{The inverse, }\sigma_{ij}^{-1},$ is "strand i crosses over strand j at a negative crossing"

ec:wBraids

2.2. On to w-Braids. To define w-braids, we break the symmetry between over crossings and under crossings by imposing one of the "forbidden moves" virtual knot theory, but not the other:

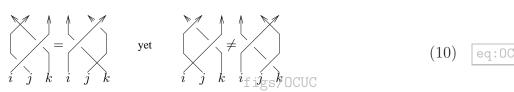
$$\sigma_i \sigma_{i+1} s_i = s_{i+1} \sigma_i \sigma_{i+1}, \quad \text{yet} \quad s_i \sigma_{i+1} \sigma_i \neq \sigma_{i+1} \sigma_i s_{i+1}. \tag{9} \quad |\text{eq:Over$$

yet $\sigma_{ik}\sigma_{jk} \neq \sigma_{jk}\sigma_{ik}$.

Alternatively,

 $\sigma_{ij}\sigma_{ik}=\sigma_{ik}\sigma_{ij},$

In pictures, this is



The relation we have just imposed may be called the "unforbidden relation", or, perhaps more appropriately, the "overcrossings commute" relation (OC). Ignoring the non-crossings¹⁰ \times , the OC relation says that it is the same if strand *i* first crosses over strand *j* and then over strand *k*, or if it first crosses over strand *k* and then over strand *j*. The "undercrossings commute" relation UC, the one we do not impose in (9), would say the same except with "under" replacing "over".

Definition 2.4. The group of w-braids is $wB_n := vB_n/OC$. Note that ς descends to wB_n and hence we can define the group of pure w-braids to be $PwB_n := \ker \varsigma : wB_n \to S_n$. We still have a split exact sequence as at (7) and a semi-direct product decomposition $wB_n = PwB_n \rtimes S_n$.

Exercise 2.5. Show that the OC relation is equivalent to the relation

$\sigma_i^{-1} s_{i+1} \sigma_i = \sigma_{i+1} s_i \sigma_{i+1}^{-1} \text{or} $	
$O_i S_{i+1}O_i = O_{i+1}S_iO_{i+1}$	

While mostly in this paper the pictorial / algebraic definition of w-braids (and other wknotted objects) will suffice, we ought describe at least briefly 2-3 further interpretations of wB_n :

ingDingg

2.2.1. The group of flying rings. Let X_n be the space of all placements of n numbered disjoint geometric circles in \mathbb{R}^3 , such that all circles are parallel to the xy plane. Such placements will be called horizontal¹¹. A horizontal placement is determined by the centers in \mathbb{R}^3 of the n circles and by n radii, so dim $X_n = 3n + n = 4n$. The permutation group S_n acts on X_n by permuting the circles, and one may think of the quotient $\tilde{X}_n := X_n/S_n$ as the space of all horizontal placements of n unmarked circles in \mathbb{R}^3 . The fundamental group $\pi_1(\tilde{X}_n)$ is a group of paths traced by n disjoint horizontal circles (modulo homotopy), so it is fair to think of it as "the group of flying rings".

Theorem 2.6. The group of pure w-braids PwB_n is isomorphic to the group of flying rings $\pi_1(X_n)$. The group wB_n is isomorphic to the group of unmarked flying rings $\pi_1(\tilde{X}_n)$.

¹⁰Why this is appropriate was explained in the previous section.

¹¹ For the group of non-horizontal flying rings see Section 2.5.4

For the proof of this theorem, see $\begin{bmatrix} \text{Goldsmith:}MotionGroups, Bread Republic Mathematic Boundary BH} \\ [Gol, Sa] and especially [BH]. Here we will contend ourselves with pictures describing the images of the generators of <math>wB_n$ in $\pi_1(\tilde{X}_n)$ and a few comments:



Thus we map the permutation s_i to the movie clip in which ring number *i* trades its place with ring number i + 1 by having the two flying around each other. This acrobatic feat is performed in \mathbb{R}^3 and it does not matter if ring number *i* goes "above" or "below" or "left" or "right" of ring number i + 1 when they trade places, as all of these possibilities are homotopic. More interestingly, we map the braiding σ_i to the movie clip in which ring i + 1shrinks a bit and flies through ring *i*. It is a worthwhile exercise for the reader to verify that the relations in the definition of wB_n become homotopies of movie clips. Of these relations it is most interesting to see why the "overcrossings commute" relation $\sigma_i \sigma_{i+1} s_i = s_{i+1} \sigma_i \sigma_{i+1}$ holds, yet the "undercrossings commute" relation $\sigma_i^{-1} \sigma_{i+1}^{-1} s_i = s_{i+1} \sigma_i \sigma_{i+1}$ NEW

Exercise 2.7. To be perfectly precise, we have to specify the fly-through direction. In our notation, σ_i means that the ring corresponding to the under-strand approaches the bigger ring representing the over-strand from below, flies through it and exists above. For σ_i^{-1} we are "playing the movie backwards", i.e., the ring of the under-strand comes from above and exists below the ring of the over-strand.

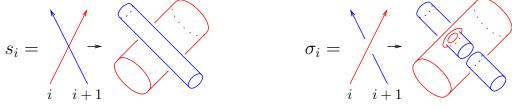
Let "the signed w braid group", swB_n , be the group of horizontal flying rings where both fly-through directions are allowed. This introduces a "sign" for each crossing σ_i :



In other words, swB_n is generated by s_i , σ_{i+} and σ_{i-} , for i = 1, ..., n. Check that in swB_n $\sigma_{i-} = s_i \sigma_{i+}^{-1} s_i$, and this, along with the other obvious relations implies $swB_n \cong wB_n$.

END NEW

2.2.2. Certain ribbon tubes in \mathbb{R}^4 . With time as the added dimension, a flying ring in \mathbb{R}^3 traces a tube (an annulus) in \mathbb{R}^4 , as shown in the picture below:



Note that we adopt here the drawing conventions of Carter and Saito $\frac{CarterSaito:KnottedSurfaces}{[CS]}$ we draw surfaces as if they were projected from \mathbb{R}^4 to \mathbb{R}^3 , and we cut them open whenever they are "hidden" by something with a higher t coordinate.

Note also that the tubes we get in \mathbb{R}^4 always bound natural 3D "solids" — their "insides". in the pictures above. These solids are disjoint in the case of s_i and have a very specific kind of intersection in the case of σ_i — these are transverse intersections with no triple points, and their inverse images are a meridional disk on the "thin" solid tube and an interior disk on the "thick" one. By analogy with the case of ribbon knots and ribbon singularities in \mathbb{R}^3 (e.g. [Ka1, Chapter V]) and following Satoh [Sa], we call this kind if intersections of solids in \mathbb{R}^4 "ribbon singularities" and thus our tubes in \mathbb{R}^4 are always "ribbon tubes".

2.2.3. Basis conjugating automorphisms of F_n . Let F_n be the free (non-Abelian) group with generators ξ_1, \ldots, ξ_n . Artin's theorem (Theorems 15 and 16 of |Ar|) says that that the (usual) braid group uB_n (equivalently, the subgroup of wB_n generated by the σ_i 's) has a faithful right action on F_n . In other words, uB_n is isomorphic to a subgroup H of Aut^{op}(F_n) (the group of automorphisms of F_n with opposite multiplication; $\psi_1\psi_2 := \psi_2 \circ \psi_1$). Precisely, using $(\xi, B) \mapsto \xi //B$ to denote the right action of $\operatorname{Aut}^{\operatorname{op}}(F_n)$ on F_n , the subgroup H consists of those automorphisms $B: F_n \to F_n$ of F_n that satisfy the following two conditions:

(1) B maps any generator ξ_i to a conjugate of a generator (possibly different). That is, there is a permutation $\beta \in S_n$ and elements $a_i \in F_n$ so that for every i,

$$\xi_i /\!\!/ B = a_i^{-1} \xi_{\beta i} a_i.$$
 (11) eq:

(2) B fixes the ordered product of the generators of F_n ,

 $\begin{array}{c} \xi_1\xi_2\cdots\xi_n \not \parallel B = \xi_1\xi_2\cdots\xi_n. \\ \text{McCool's theorem} & \underbrace{\text{McCool:BasisConjugating}}_{\text{Mc} \text{ says that the same holds true}^{12} \text{ if one replaces the braid group} \end{array}$ uB_n with the bigger group wB_n and drops the second condition above. So wB_n is precisely the group of "basis-conjugating" automorphisms of the free group F_n , the group of those automorphisms which map any "basis element" in $\{\xi_1, \ldots, \xi_n\}$ to a conjugate of a (possibly different) basis element.

The relevant action is explicitly defined on the generators of wB_n and F_n as follows (with the omitted generators of F_n always fixed):

$$(\xi_i, \xi_{i+1}) /\!\!/ s_i = (\xi_{i+1}, \xi_i) \qquad (\xi_i, \xi_{i+1}) /\!\!/ \sigma_i = (\xi_{i+1}, \xi_{i+1}\xi_i\xi_{i+1}^{-1}) \qquad \xi_j /\!\!/ \sigma_{ij} = \xi_i\xi_j\xi_i^{-1} \qquad (12)$$

It is a worthwhile exercise to verify that // respects the relations in the definition of wB_n and that the permutation β in (11) is the skeleton $\varsigma(B)$.

There is a more conceptual description of $/\!\!/$, in terms of the structure of wB_{n+1} . Consider the inclusions

$$wB_n \stackrel{\iota}{\hookrightarrow} wB_{n+1} \stackrel{i_u}{\longleftrightarrow} F_n.$$
 (13) eq:incl

 $x_i\mapsto \bigwedge_{1}\cdots \bigwedge_{i\ i+1}^{n} \prod_{n\in [\frac{1}{2}]}^{n}$

Here ι is the map of wB_n into wB_{n+1} by adding an inert (n + 1)1)-st strand (it is injective as it has a well defined one sided inverse — the deletion of the (n + 1)-st strand). The inclusion i_u of the free group F_n into wB_{n+1} is defined by $i_u(\xi_i) := \sigma_{i,n+1}$.

The image $i_u(F_n) \subset wB_{n+1}$ is the set of all w-braids whose first n strands are straight and vertical, and whose (n+1)-st strand wanders among the first n strands mostly virtually (i.e.,

sec:McCool

eq:Explici

¹²Though see Warning 2.8.

mostly using virtual crossings), occasionally slipping under one of those n strands, but never going over anything. In the "flying rings" picture of Section 2.2.1, the image $i_u(F_n) \subset wB_{n+1}$ can be interpreted as the fundamental group of the complement in \mathbb{R}^3 of n stationary rings (which is indeed F_n) — in $i_u(F_n)$ the only ring in motion is the last, and it only goes under, or "through", other rings, so it can be replaced by a point object whose path is an element of the fundamental group. The injectivity of i_u follows from this geometric picture. Putting the carriage ahead of the horses, we also sketch an algebraic proof of the injectivity of i_u which uses the existence of $/\!\!/$ in Section 7.2.

One may explicitly verify that $i_u(F_n)$ is normalized by $\iota(wB_n)$ in wB_{n+1} (that is, the set $i_u(F_n)$ is preserved by conjugation by elements of $\iota(wB_n)$). Thus the following definition (also shown as a picture on the right) makes sense, for $B \in wB_n \subset wB_{n+1}$ and for $\gamma \in F_n \subset wB_{n+1}$:

$$\gamma / B := i_u^{-1}(B^{-1}\gamma B)$$

It is a worthwhile exercise to recover the explicit formulas in (12) from the above definition.

(14)

eq:Concept

Warning 2.8. People familiar with the Artin story for ordinary braids should be warned that even though wB_n acts on F_n and the action is induced from the inclusions in (I3) in much of the same way as the Artin action is induced by inclusions $uB_n \stackrel{\iota}{\hookrightarrow} uB_{n+1} \stackrel{\iota}{\longleftrightarrow} F_n$, there are also some differences, and some further warnings apply:

- In the ordinary Artin story, $i(F_n)$ is the set of braids in uB_{n+1} whose first n strands are unbraided (that is, whose image in uB_n via "dropping the last strand" is the identity). This is not true for w-braids. For w-braids, in $i_u(F_n)$ the last strand always goes "under" all other strands (or just virtually crosses them), but never over.
- Thus unlike the isomorphism $PuB_{n+1} \cong PuB_n \ltimes F_n$, it is not true that PwB_{n+1} is isomorphic to $PwB_n \ltimes F_n$.
- The Overcrossings Commute relation imposed in wB breaks the symmetry between overcrossings and undercrossings. Thus let $i_o: F_n \to wB_n$ be the "opposite" of i_u , mapping into braids in which the last strand is always "over" or virtual. Then i_o is not injective (its image is in fact Abelian) and its image is not normalized by $\iota(wB_n)$. So there is no "second" action of wB_n on F_n defined using i_o .
- For v-braids, both i_u and i_o are injective and there are two actions of vB_n on F_n one defined by first projecting into w-braids, and the other defined by first projecting into v-braids modulo "Undercrossings Commute". Yet v-braids contain more information than these two actions can see. The "Kishino" v-braid below, for example, is visibly trivial if either overcrossings or undercrossings are made to commute, yet by computing its Kauffman bracket we know it is non-trivial as a v-braid [BN0, "The Kishino Braid"]:



Problem 2.9. Is PwB_n a semi-direct product of free groups? Note that both PuB_n and PvB_n are such semi-direct products: For PuB_n , this is the well known "combing of braids": it follows from $PuB_n \cong PuB_{n-1} \ltimes F_{\underline{Partdakov:VirtualAndOniversal}}$, it is a result stated in \underline{Ba} (though my own understanding of \underline{Ba} is incomplete).

rn:NoArtin

b:wCombing

rrezKrstic

Remark 2.10. Note that Gutiérrez and Krstić $\begin{bmatrix} GutiérrezKrstic:NormalForms \\ GK \end{bmatrix}$ find "normal forms" for the elements of PwB_n , yet they do not decide whether PwB_n is "automatic" in the sense of $\begin{bmatrix} Ep \end{bmatrix}$.

:FT4Braids

2.3. Finite Type Invariants of v-Braids and w-Braids. Just as we had two definitions for v-braids (and thus w-braids) in Section 2.1, we will give two (obviously equivalent) developments of the theory of finite type invariants of v-braids and w-braids — a pictorial/topological version in Section 2.3.1, and a more abstract algebraic version in Section 2.3.2.

TPictorial

2.3.1. Finite Type Invariants, the Pictorial Approach. In the standard theory of finite type invariants of knots (also known as Vassiliev or Goussarov-Vassiliev invariants) [Gou1, Vas, BN1, BN7] one progresses from the definition of finite type via iterated differences to chord diagrams and weight systems, to 4T (and other) relations, to the definition of universal finite type invariants, and beyond. The exact same progression (with different objects playing similar roles, and sometimes, when yet insufficiently studied, with the last step or two missing) is also seen in the theories of finite type invariants of braids [BN5], 3-manifolds [Oh, LMO, Le], virtual knots [GPV, Po] and of several other classes of objects. We thus assume that the reader has familiarity with these basic ideas, and we only indicate briefly how they are implemented in the case of v-braids and w-braids. Some further details are in Section 7.3.

Much like the formula $\times = \times -\times$ of the Vassiliev-Goussarov fame, given a v-braid invariant $V : vB_n \rightarrow A$ valued in some Abelian group A, we extend it to "singular" v-braids, braids that contain "semivirtual crossings" like \times and \times using the formulas $V(\times) := V(\times) - V(\times)$ and $V(\times) := V(\times) - V(\times)$ (see [GPV, Po]). We say that "V is of type m" if its extension vanishes on singular v-braids having more than m semi-virtual crossings. Up to invariants of lower type, an invariant of type m is determined by its "weight system", which is a functional $W = W_m(V)$ defined on "m-singular v-braids modulo $\times = \times = \times$ ". Let us denote the vector space of all formal linear combinations of such equivalence

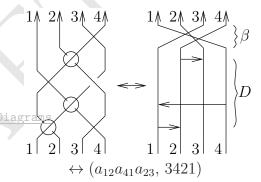


Figure 2. A 3-singular v-braid and its corresponding 3-arrow diagram, in picture and in algebraic notation.

classes by $\mathcal{G}_m \mathcal{D}_n^v$. Much as *m*-singular knots modulo $\times = \times$ can be identified with chord diagrams, the basis elements of $\mathcal{G}_m \mathcal{D}_n^v$ can be identified with pairs (D, β) , where D is a horizontal arrow diagram and β is a "skeleton permutation". See the figure on the right.

We assemble the spaces $\mathcal{G}_m \mathcal{D}_n^v$ together to form a single graded space, $\mathcal{D}_n^v := \bigoplus_{m=0}^{\infty} \mathcal{G}_m \mathcal{D}_n^v$. Note that throughout this paper, whenever we write an infinite direct sum, we automatically complete it. Thus in \mathcal{D}_n^v we allow infinite sums with one term in each homogeneous piece $\mathcal{G}_m \mathcal{D}_n^v$.

In the standard finite-type theory for knots, weight systems always satisfy the 4T relation, and are therefore functionals on $\mathcal{A} := \mathcal{D}/4T$. Likewise, in the case of v-braids, weight systems satisfy the "6T relation" of [GPV, Po], shown in Figure 3, and are therefore functionals on $\mathcal{A}_n^v := \mathcal{D}_n^v/6T$. In the case of w-braids, the "overcrossings commute" relation (9) implies the "Tails Commute" (TC) relation on the level of arrow diagrams, and in the presence of the TC relation, two of the terms in the 6T relation drop out, and what remains is the "4T" relation. These relations are shown in Figure 4. Thus weight systems of finite type invariants of w-braids are linear functionals on $\mathcal{A}_n^w := \mathcal{D}_n^v/TC, \overline{4T}$.

$$\begin{array}{c} & & & \\ \downarrow & \downarrow & \downarrow \\ i & j & k \end{array} + \begin{array}{c} & & \downarrow & \downarrow \\ j & k \end{array} + \begin{array}{c} & & \downarrow & \downarrow \\ j & k \end{array} = \begin{array}{c} & & \downarrow & \downarrow \\ j & k \end{array} + \begin{array}{c} & & \downarrow & \downarrow \\ j & k \end{array} + \begin{array}{c} & & \downarrow & \downarrow \\ j & k \end{array} + \begin{array}{c} & & \downarrow & \downarrow \\ j & k \end{array} + \begin{array}{c} & & \downarrow & \downarrow \\ j & k \end{array} + \begin{array}{c} & & \downarrow & \downarrow \\ j & k \end{array} + \begin{array}{c} & & \downarrow & \downarrow \\ j & k \end{array} + \begin{array}{c} & & \downarrow & \downarrow \\ j & k \end{array} + \begin{array}{c} & & \downarrow & \downarrow \\ j & k \end{array} + \begin{array}{c} & & \downarrow & \downarrow \\ j & k \end{array} + \begin{array}{c} & & \downarrow & \downarrow \\ j & k \end{array} + \begin{array}{c} & & \downarrow & \downarrow \\ j & k \end{array} + \begin{array}{c} & & \downarrow & \downarrow \\ j & k \end{array} + \begin{array}{c} & & \downarrow & \downarrow \\ j & k \end{array} + \begin{array}{c} & & \downarrow & \downarrow \\ j & k \end{array} + \begin{array}{c} & & \downarrow & \downarrow \\ j & k \end{array} + \begin{array}{c} & & \downarrow & \downarrow \\ j & k \end{array} + \begin{array}{c} & & \downarrow & \downarrow \\ j & k \end{array} + \begin{array}{c} & & \downarrow & \downarrow \\ j & k \end{array} + \begin{array}{c} & & \downarrow & \downarrow \\ j & k \end{array} + \begin{array}{c} & & \downarrow & \downarrow \\ j & k \end{array} + \begin{array}{c} & & \downarrow & \downarrow \\ j & k \end{array} + \begin{array}{c} & & \downarrow & \downarrow \\ j & k \end{array} + \begin{array}{c} & & \downarrow & \downarrow \\ j & k \end{array} + \begin{array}{c} & & \downarrow & \downarrow \\ j & k \end{array} + \begin{array}{c} & & \downarrow & \downarrow \\ j & k \end{array} + \begin{array}{c} & & \downarrow & \downarrow \\ j & k \end{array} + \begin{array}{c} & & \downarrow & \downarrow \\ j & k \end{array} + \begin{array}{c} & & \downarrow & \downarrow \\ j & k \end{array} + \begin{array}{c} & & \vdots \\ j & k \end{array} + \begin{array}{c} & & \vdots \\ j & k \end{array} + \begin{array}{c} & & \vdots \\ j & k \end{array} + \begin{array}{c} & & \vdots \\ j & k \end{array} + \begin{array}{c} & & \vdots \\ j & k \end{array} + \begin{array}{c} & & \vdots \\ j & k \end{array} + \begin{array}{c} & & \vdots \\ j & k \end{array} + \begin{array}{c} & & \vdots \\ j & k \end{array} + \begin{array}{c} & & \vdots \\ j & k \end{array} + \begin{array}{c} & & \vdots \\ j & k \end{array} + \begin{array}{c} & & \vdots \\ j & k \end{array} + \begin{array}{c} & & \vdots \\ j &$$

Figure 3. The 6T relation. Standard knot theoretic conventions apply — only the relevant parts of each diagram is shown; in reality each diagram may have further vertical strands and horizontal arrows, provided the extras are the same in all 6 diagrams. Also, the vertical strands are in no particular order — other valid 6T relations are obtained when those strands are permuted in other ways.

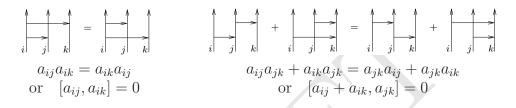


Figure 4. The TC and the $\overrightarrow{4T}$ relations.

The next question that arises is whether we have already found *all* the relations that weight systems always satisfy. More precisely, given a degree m linear functional on $\mathcal{A}_n^v = \mathcal{D}_n^v/6T$ (or on $\mathcal{A}_n^w = \mathcal{D}_n^v/TC, \overrightarrow{4T}$), is it always the weight system of some type m invariant V of v-braids (or w-braids)? As in every other theory of finite type invariants, the answer to this question is affirmative if and only if there exists a "universal finite type invariant" (or simply, an "expansion") of v-braids (w-braids):

Definition 2.11. An expansion for v-braids (w-braids) is an invariant $Z : vB_n \to \mathcal{A}_n^v$ (or $Z : wB_n \to \mathcal{A}_n^w$) satisfying the following "universality condition":

• If B is an m-singular v-braid (w-braid) and $D \in \mathcal{G}_m \mathcal{D}_n^v$ is its underlying arrow diagram as in Figure 2, then

Z(B) = D + (terms of degree > m).

Indeed if Z is an expansion and $W \in \mathcal{G}_m \mathcal{A}^*$,¹³ the universality condition implies that $W \circ Z$ is a finite type invariant whose weight system is W. To go the other way, if (D_i) is a basis of \mathcal{A} consisting of homogeneous elements, if (W_i) is the dual basis of \mathcal{A}^* and (V_i) are finite type invariants whose weight systems are the W_i 's, then $Z(B) := \sum_i D_i V_i(B)$ defines an expansion.

In general, constructing a universal finite type invariant is a hard task. For knots, one uses either the Kontsevich integral or perturbative Chern-Simons theory (also known as "configuration space integrals" [BT] or "tinker-toy towers" [Th]) or the rather fancy algebraic theory of "Drinfel'd associators" (a summary of all those approaches is at [BS]). For homology spheres, this is the "LMO invariant" [LMO, Le] (also the "Arhus integral" [BGRT]). For

fig:TCand4

fig:6T

¹³ \mathcal{A} here denotes either \mathcal{A}_n^v or \mathcal{A}_n^w , or in fact, any of many similar spaces that we will discuss later on.

v-braids, we still don't know if an expansion exists. As we shall see below, the construction of an expansion for w-braids is quite easy.

NEW remark

2.3.2. Finite Type Invariants, the Algebraic Approach. For any group G, one can form the group algebra $\mathbb{F}G$ for some field \mathbb{F} by allowing formal linear combinations of group elements and extending multiplication linearly. The augmentation ideal is the ideal generated by differences, or equivalently, the set of linear combinations of group elements whose coefficients sum to zero:

$$\mathcal{I} := \Big\{ \sum_{i=1}^k a_i g_i : a_i \in \mathbb{F}, g_i \in G, \sum_{i=1}^k a_i = 0 \Big\}.$$

Powers of the augmentation ideal provide a filtration of the group algebra. Let $\mathcal{A}(G) := \bigoplus_{m>0} \mathcal{I}^m / \mathcal{I}^{m+1}$ be the associated graded space corresponding to this filtration.

Definition 2.12. An expansion for the group G is a map $Z : G \to \mathcal{A}(G)$, such that the linear extension $Z : \mathbb{F}G \to \mathcal{A}(G)$ is filtration preserving and the induced map

gr $Z : (\text{gr } \mathbb{F}G = \mathcal{A}(G)) \to (\text{gr } \mathcal{A}(G) = \mathcal{A}(G))$

is the identity. An equivalent way to phrase this is that the degree m piece of Z restricted to \mathcal{I}^m is the projection onto $\mathcal{I}^m/\mathcal{I}^{m+1}$.

Exercise 2.13. Verify that for the groups vB_n and wB_n the m-th power of the augmentation ideal coincides with resolutions of *m*-singular *v*- or *w*-braids (by a resolution we mean the formal linear combination where each semivirtual crossing is replaced by the appropriate difference of a virtual and a regular crossing). Then check that the notion of expansion defined above is the same as that of Definition 2.11.

Finally, note the functorial nature of the construction above. What we have described is a functor, called "projectivization" proj : $Groups \to GradedAlgebras$, which assigns to each group G the graded algebra $\mathcal{A}(G)$. To each homomorphism $\phi : G \to H$, proj assigns the induced map gr $\phi : (\mathcal{A}(g) = \operatorname{gr} \mathbb{F}G) \to (\mathcal{A}(H) = \operatorname{gr} \mathbb{F}H)$.

MORE END NEW / Cmo/C

「Algebrai

dExpansion

2.4. Expansions for w-Braids. The space \mathcal{A}_n^w of arrow diagrams on n strands is an associative algebra in an obvious manner: If the permutations underlying two arrow diagrams are the identity permutations, we simply juxtapose the diagrams. Otherwise we "slide" arrows through permutations in the obvious manner — if τ is a permutation, we declare that $\tau a_{(\tau i)(\tau j)} = a_{ij}\tau$. Instead of seeking an expansion $wB_n \to \mathcal{A}_n^w$, we set the bar a little higher and seek a "homomorphic expansion":

versallity

Definition 2.14. A homomorphic expansion $Z : wB_n \to \mathcal{A}_n^w$ is an expansion that carries products in wB_n to products in \mathcal{A}_n^w .

To find a homomorphic expansion, we just need to define it on the generators of wB_n and verify that it satisfies the relations defining wB_n and the universality condition. Following [BP, Section 5.3] and [AT, Section 8.1] we set $Z(\times) = \times$ (that is, a transposition in wB_n gets mapped to the same transposition in \mathcal{A}_n^w , adding no arrows) and $Z(\times) = \exp(\mathbb{H}) \times$. This last formula is important so deserves to be magnified, explained and replaced by some new notation:

Thus the new notation $\xrightarrow{e^a}$ stands for an "exponential reservoir" of parallel arrows, much like $e^a = 1 + a + aa/2 + aaa/3! + \ldots$ is a "reservoir" of *a*'s. With the obvious interpretation for $\xrightarrow{e^{-a}}$ (the - sign indicates that the terms should have alternating signs, as in $e^{-a} = 1 - a + a^2/2 - a^3/3! + \ldots$), the second Reidemeister move $\times \times = 1$ forces that we set

$$Z\left(\swarrow\right) = \bigvee \exp\left(-\bigwedge\right) = \inf_{\text{figs/NegReservoir2}} \cdot \exp\left(-\bigwedge\left(-\bigwedge\right) + \exp\left(-\bigwedge\left(-\bigwedge\right) + \exp\left(-\bigwedge\left(-\bigwedge\right) + \exp\left(-\inf_{\text{figs/NegReservoir2}} + \exp\left(-\bigwedge\left(-\bigwedge\left(-\bigwedge\right) + \exp\left(-\inf_{\text{figs/NegReservoir2}} + \exp\left(-\inf_{\text{figs/NegReservoir2} + \exp\left(-\inf_{\text{figs/NegReservoir2} + \exp\left(-\inf_{\text{figs/NegReservoir2} + \exp\left(-\inf_{\text{figs/NegReservoir2} + \exp\left(-\inf_{\text{figs/NegReservoir2} + \exp\left(-\inf_{\text{figs/NegReservoir2} + \exp\left(-\inf_{$$

Invariance **Theorem 2.15.** The above formulas define an invariant $Z : wB_n \to \mathcal{A}_n^w$ (that is, Z satisfies all the defining relations of wB_n). The resulting Z is a homomorphic expansion (that is, it satisfies the universality property of Definition 2.14).

Proof. (Following [BP, AT]) For the invariance of Z, the only interesting relations to check are the Reidemeister 3 relation of (4) and the Overcrossings Commute relation of (10). For Reidemeister 3, we have

$$Z = e^{a_{12}} e^{a_{13}} \tau^{\frac{1}{2}} = e^{a_{12}+a_{13}} e^{a_{23}} \tau^{\frac{1}{2}} = e^{a_{12}+a_{13}} e^{a_{23}} \tau^{\frac{2}{2}} = e^{a_{12}+a_{13}+a_{23}} \tau,$$

where τ is the permutation 321 and equality 1 holds because $[a_{12}, a_{13}] = 0$ by a Tails Commute (TC) relation and equality 2 holds because $[a_{12} + a_{13}, a_{23}] = 0$ by a $\overrightarrow{4T}$ relation. Likewise, again using TC and $\overrightarrow{4T}$,

$$\begin{array}{c} & Z \\ & e^{a} \\ &$$

and so Reidemeister 3 holds. An even simpler proof using just the Tails Commute relation shows that the Overcrossings Commute relation also holds. Finally, since Z is homomorphic, it is enough to check the universality property at degree 1, where it is very easy:

$$Z\left(\bigotimes^{}\right) = \exp\left(\bigoplus^{}\right) \cdot \bigotimes^{} - \bigotimes^{} = \bigoplus^{} \cdot \bigotimes^{} + (\text{terms of degree} > 1),$$

and a similar computation manages the \boxtimes case.

2.5. Some Further Comments.

2.5.1. Compatibility with Braid Operations. As with any new gadget, we would like to know how compatible the expansion Z of the previous section is with the gadgets we already have; namely, with various operations that are available on w-braids and with the action of w-braids on the free group F_n (Section 2.2.3).

2.5.1.1. Z is Compatible with Braid Inversion. Let θ denote both the "braid inversion" operation $\theta: w\!B_n \to w\!B_n$ defined by $B \mapsto B^{-1}$ and the "antipode" anti-automorphism $\theta: \mathcal{A}_n^w \to \mathcal{A}_n^w$ defined by mapping permutations to their inverses and arrows to their negatives (that is, $a_{ij} \mapsto -a_{ij}$). Then the diagram on the right commutes.

 $wB_n \xrightarrow{\theta} wB_n$ Z ($\mathcal{A}_n^w \longrightarrow \mathcal{A}_n^w$

2.5.1.2. Braid Cloning and the Group-Like Property. Let Δ denote $wB_n \xrightarrow{\Delta} wB_n \times wB_n$ both the "braid cloning" operation $\Delta : wB_n \to wB_n wB_n$ defined Z ($Z \times Z$ by $B \mapsto (B, B)$ and the "co-product" algebra morphism $\Delta : \mathcal{A}_n^w \to$ $\mathcal{A}_n^w \otimes \mathcal{A}_n^w$ defined by cloning permutations (that is, $\tau \mapsto \tau \otimes \tau$) and $\mathcal{A}_n^w \longrightarrow \mathcal{A}_n^w \otimes \mathcal{A}_n^w$ by treating arrows as primitives (that is, $a_{ij} \mapsto a_{ij} \otimes 1 + 1 \otimes a_{ij}$). Then the diagram on the right commutes. In formulas, this is $\Delta(Z(B)) = Z(B) \otimes Z(B)$, which is the statement "Z(B) is group-like".

2.5.1.3. Strand Insertions. Let $\iota : wB_n \to wB_{n+1}$ be an operation of "inert strand insertion". Given $B \in wB_n$, the resulting $\iota B \in wB_{n+1}$ will be B with one strand S added at some location chosen in advance — to the left of all existing strands, or to the right, or starting from between the 3rd and the 4th strand of B and ending between the 6th and

 $wB_n \xrightarrow{\iota} wB_{n+1}$ $Z \downarrow \bigcirc \downarrow Z$ $\mathcal{A}_{n}^{w} \xrightarrow{} \mathcal{A}_{n+1}^{w}$

the 7th strand of B; when adding S, add it "inert", so that all crossings on it are virtual (this is well defined). There is a corresponding inert strand addition operation $\iota: \mathcal{A}_n^w \to \mathcal{A}_{n+1}^w$, obtained by adding a strand at the same location as for the original ι and adding no arrows. It is easy to check that Z is compatible with ι ; namely, that the diagram on the right is commutative.

2.5.1.4. Strand Deletions. Given k between 1 and n, let $d_k : wB_n \rightarrow uB_n$ wB_{n-1} the operation of "removing the kth strand". This operation induces a homonymous operation $d_k : \mathcal{A}_n^w \to \mathcal{A}_{n-1}^w$: if $D \in \mathcal{A}_n^w$ is an arrow diagram, $d_k D$ is D with its kth strand removed if no arrows in Dstart or end on the kth strand, and it is 0 otherwise. It is easy to check that Z is compatible with d_k ; namely, that the diagram on the right is commutative.¹⁴

 $wB_n \xrightarrow{d_k} wB_{n-1}$ $\begin{array}{c|c} z & & & & \\ \mathcal{A}_n^w & \xrightarrow{d_k} \mathcal{A}_{n-1}^w \end{array}$

par:theta

par:Delta

par:iota

¹⁴Using the language of Section $4.2, "d_k : wB_n \to wB_{n-1}$ " is an algebraic structure made of two spaces $(wB_n \text{ and } wB_{n-1})$, two binary operations (braid composition in wB_n and in wB_{n-1}), and one unary operation, d_k . After projectivization we get the algebraic structure $d_k : \mathcal{A}_n^w \to \mathcal{A}_{n-1}^w$ with d_k as described above, and an alternative way of stating our assertion is to say that Z is a morphism of algebraic structures. A similar remark applies (sometimes in the negative form) to the other operations discussed in this section.

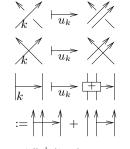
par:action

2.5.1.5. Compatibility with the action on F_n . Let FA_n denote the (degree- $F_n \quad \bigcirc \ wB_n$ completed) free associative (but not commutative) algebra on generators x_1, \ldots, x_n . Then there is an "expansion" $Z : F_n \to FA_n$ defined by Z $\xi_i \mapsto e^{x_i}$ (see [Lin] and the related "Magnus Expansion" of [MKS]). Also, \mathcal{A}_n^w there is a right action of \mathcal{A}_n^w on FA_n defined on generators by $x_i \tau = x_{\tau i}$ for $\tau \in S_n$ and by $x_j a_{ij} = [x_i, x_j]$ and $x_k a_{ij} = 0$ for $k \neq j$ and extended multiplicatively to the rest of \mathcal{A}_n^w and $F\mathcal{A}_n$.

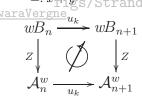
Exercise 2.16. Using the language of Section 4.2, verify that $FA_n = \operatorname{proj} F_n$ and that when the actions involved are regarded as instances of the algebraic structure "one monoid acting on another", we have that $(FA_n \circ \mathcal{A}_n^w) = \text{proj} (F_n \circ wB_n)$. Finally, use the definition of the action in (14) and the commutative diagrams of paragraphs 2.5.1.1, 2.5.1.2 and 2.5.1.3 to show that the diagram of paragraph 2.5.1.5 is also commutative.

2.5.1.6. Unzipping a Strand. Given k between 1 and n, let $u_k : wB_n \rightarrow u_k$ wB_{n+1} the operation of "unzipping the kth strand", briefly defined on the right¹⁵. The induced operation $u_k : \mathcal{A}_n^w \to \mathcal{A}_{n+1}^w$ is also shown on the right — if an arrow starts (or ends) on the strand being doubled, it is replaced by a sum of two arrows that start (or end) on either of the two "daughter strands" (and this is performed for each arrow independently; so if there are t arrows touching the kth strands in a diagram D, then $u_k D$ will be a sum of 2^t diagrams).

In some sense, this whole paper as well as the work of Kashiwara and Vergne [KV] and Alekseev and Torossian [AT] is about coming to grips with the fact that Z is **not** compatible with u_k (that the diagram on the right is **not** commutative). Indeed, let $x := a_{13}$ and $y := a_{23}$ be as on the right, and let s be the permutation 21 and τ the permutation 231. Then $d_1Z(\aleph) = d_1(e^{a_{12}}s) = e^{x+y}\tau$ while $Z(d_1\aleph) = e^y e^x\tau$. So



=: xfiys/StrandDoubling



the failure of d_1 and Z to commute is the ill-behaviour of the exponential function when its arguments are not commuting, which is measured by the BCH formula, central to both KV and [AT].

2.5.2. Power and Injectivity. The following theorem is due to Berceanu and Papadima BP Theorem 5.4]: a variant of this theorem are also true for ordinary basile BDVD to the BP Theorem 5.4]; a variant of this theorem are also true for ordinary braids [BN2, Ko, HM], and can be proven by similar means:

Theorem 2.17. $Z: wB_n \to \mathcal{A}_n^w$ is injective. In other words, finite type invariants separate w-braids.

Proof. Follows immediately from the faithfulness of the action $F_n \odot wB_n$, from the compatibility of Z with this action, and from the injectivity of $Z: F_n \to FA_n$ (the latter is well known, see e.g. [MKS, Lin]). Indeed if B_1 and B_2 are w-braids and $Z(B_1) = Z(B_2)$, then $Z(\xi)Z(B_1) = Z(\xi)Z(B_2)$ for any $\xi \in F_n$, therefore $\forall \xi Z(\xi / B_1) = Z(\xi / B_2)$, therefore $\forall \xi \xi /\!\!/ B_1 = \xi /\!\!/ B_2$, therefore $B_1 = B_2$.

¹⁵Unzipping a knotted zipper turns a single band into two parallel ones. This operation is also known as "strand doubling", but for compatibility with operations that will be introduced later, we prefer "unzipping".

Remark 2.18. Apart from the obvious, that \mathcal{A}_n^w can be computed degree by degree in exponential time, we do not know a simple formula for the dimension of the degree m piece of \mathcal{A}_n^w or a natural basis of that space. This compares unfavourably with the situation for ordinary braids (see e.g. [BN5]). Also compare with Problem 2.9 and with Remark 2.10.

2.5.3. Uniqueness. There is certainly not a unique expansion for w-braids — if Z_1 is an expansion and and P is any degree-increasing linear map $\mathcal{A}^w \to \mathcal{A}^w$ (a "pollution" map), then $Z_2 := (I + P) \circ Z_1$ is also an expansion, where $I : \mathcal{A}^w \to \mathcal{A}^w$ is the identity. But that's all, and if we require a bit more, even that freedom disappears.

Proposition 2.19. If $Z_{1,2} : wB_n \to \mathcal{A}_n^w$ are expansions then there exists a degree-increasing linear map $P : \mathcal{A}^w \to \mathcal{A}^w$ so that $Z_2 := (I + P) \circ Z_1$.

Proof. (Sketch). Let $\widehat{wB_n}$ be the unipotent completion of wB_n . That is, let $\mathbb{Q}wB_n$ be the algebra of formal linear combinations of w-braids, let \mathcal{I} be the ideal in $\mathbb{Q}wB_n$ be the ideal generated by $\mathbb{X} = \mathbb{X} - \mathbb{X}$ and by $\mathbb{X} = \mathbb{X} - \mathbb{X}$, and set

$$\widehat{wB_n} := \varprojlim_{m \to \infty} \mathbb{Q} wB_n / \mathcal{I}^m$$
.

 $\widehat{wB_n}$ is filtered with $\mathcal{F}_m \widehat{wB_n} := \varprojlim_{m'>m} \mathcal{I}^m / \mathcal{I}^{m'}$. An "expansion" can be re-interpreted as an "isomorphism of $\widehat{wB_n}$ and \mathcal{A}_n^w as filtered vector spaces". Always, any two isomorphisms differ by an automorphism of the target space, and that's the essence of I + P. \Box

Proposition 2.20. If $Z_{1,2}$: $wB_n \to A_n^w$ are homomorphic expansions that commute with braid cloning (paragraph 2.5.1.2) and with strand insertion (paragraph 2.5.1.3), then $Z_1 = Z_2$.

Proof. (Sketch). A homomorphic expansion that commutes with strand insertions is determined by its values on the generators \times, \times and \times of wB_2 . Commutativity with braid cloning implies that these values must be (up to permuting the strands) group like, that is, the exponentials of primitives. But the only primitives are a_{12} and a_{21} , and one may easily verify that there is only one way to arrange these so that Z will respect $\times^2 = \times \cdot \times = 1$ and $\boxtimes \mapsto \mathbb{H} + (\text{higher degree terms}).$

onHorRings

NEW remove

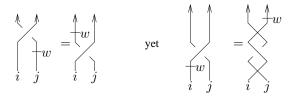
2.5.4. The group of non-horizontal flying rings. Let Y_n denote the space of all placements of n numbered disjoint oriented unlinked geometric circles in \mathbb{R}^3 . Such a placement is determined by the centers in \mathbb{R}^3 of the circles, the radii, and a unit normal vector for each circle pointing in the positive direction, so dim $Y_n = 3n + n + 3n = 7n$. $S_n \ltimes \mathbb{Z}_2^n$ acts on Y_n by permuting the circles and mapping each circle to its image in either an orientation-preserving or an orientation-reversing way. Let \tilde{Y}_n denote the quotient $Y_n/S_n \ltimes \mathbb{Z}_2^n$. The fundamental group $\pi_1(\tilde{Y}_n)$ can be thought of as the "group of flippable flying rings". Without loss of generality, we can assume that the basepoint is chosen to be a horizontal placement. We want to study the relationship of this group to wB_n .

the relationship of this group to wB_n . **Theorem 2.21.** $\pi_1(\tilde{Y}_n)$ is a \mathbb{Z}_2^n -extension of wB_n generated by s_i , σ_i and w_i ("flips"), for i = 1, ..., n; with the relations as above, and in addition:

$$w_i^2 = 1, \qquad w_i w_j = w_j w_i, \qquad w_i s_j = s_j w_i,$$
 (16)

$$w_i \sigma_j = \sigma_j w_i$$
 if $i \neq j$, but $w_i \sigma_j = s_j \sigma_j^{-1} s_j w_i$. (17) eq:FlipCro

The two interesting flip relations in pictures:



Instead of a proof, we provide some heuristics. Since each circle starts out in a horizontal position and returns to a horizontal position, there is an integer number of "flips" they do in between, these are the generators w_i , as shown on the right.

 $w_i = \begin{array}{c} w \\ \downarrow \\ i \end{array} \xrightarrow{\circ} \begin{array}{c} \circ \\ \circ \\ \circ \\ \circ \\ \circ \end{array}$

١

The first line of relations are obvious: two consecutive flips return the ring to its original position; flips of different rings commute, and if two rings fly around each other and one of them flips, the order of these moves can be switched by homotopy.

The only subtle point is how flips interact with crossings. First of all, if one ring flies through another while a third one flips, the order clearly does not matter. If a ring flies through another and also flips, the order can be switched. The first two observations combined give the first relation of 17. However, if ring A flips and then ring B flies through it, this is homotopic to ring B flying through ring A from the other direction and then ring A flipping. In other words, commuting σ_i with w_i changes the "sign of the crossing" in the sense of Exercise 2.7. This gives the last, and the only non-trivial flip relation.

To explain why the flip is denoted by w, let us consider the alternative description by ribbon tubes. A flipping ring traces a so called wen¹⁶ in \mathbb{R}^4 . A wen is a Klein bottle cut along a meridian circle, as shown. The wen is embedded in \mathbb{R}^4 .

Finally, note that $\pi_1 Y_n$ is exactly the pure *w*-braid group PwB_n : since each ring has to return to its original position and orientation, each does an even number of flips. The flips (or wens) can all be moved to the bottoms of the braid diagram strands (to the bottoms of the tubes, to the beginning of words), at a possible cost, as specified by Equation 17. Once together, they pairwise cancel each other. As a result, this group can be thought of as not containing wens at all. ENDARCY NEW

2.5.5. The Relationship with u-Braids. For the sake of ignoring strand permutations, we restrict our attention to pure braids.

By Section 2.3.2, for any expansion $Z^u : PuB_n \to \mathcal{A}_n^u$ (where PuB_n is the "usual" braid group and \mathcal{A}_n^u is the algebra of horizontal chord $PuB_n \xrightarrow{Z^u} \mathcal{A}_n^u$ diagrams on n strands), there is a square of maps as shown on the right, where Z^w is the expansion constructed in Section 2.4, the left $PwB_n \xrightarrow{Z^w} \mathcal{A}_n^w$ horizontal map is the composition of the inclusion and projection maps $PuB_n \to PvB_n \to PwB_n$, and α maps each chord to the sum of its two possible directed versions. Note that α is the naturally induced map from Exercise 2.13.

Note that this square is *not* commutative for any choice of Z^u even in degree 2: MORE

END NEW

¹⁶The term wen was coined by Kanenobu and Shima in [KS]

Zsuzzi - On second thought, I think we shall put in Section 2.5.5.2 as originally thought, yet being completely sincre about the shateomings in our understanding. D.

3. W-KNOTS

Section Summary. We define v-knots and w-knots (long v-knots and long w-knots, to be precise). We determine the space of "chord diagrams" for w-knots to be the space $\mathcal{A}^w(\uparrow)$ of arrow diagrams modulo $\overrightarrow{4T}$ and TC relations. We show that $\mathcal{A}^w(\uparrow)$ can be re-interpreted as a space of trivalent graphs modulo STU- and IHX-like relations, and this allows us to completely determine $\mathcal{A}^w(\uparrow)$. With no difficulty at all we construct a universal finite type invariant for w-knots. With a bit of further difficulty we show that it is essentially equal to the Alexander polynomial.

Knots are the wrong object for study in knot theory, v-knots are the wrong object for study in the theory of v-knotted objects and w-knots are the wrong object for study in the theory of w-knotted objects. Studying uvw-knots on their own is the parallel of studying cakes and pastries as they come out of the bakery — we sure want to make them our own, but the theory of deserts is more about the ingredients and how they are put together than about the end products. In algebraic knot theory this reflects through the fact that knots are not finitely generated in any sense (hence they must be made of some more basic ingredients), and through the fact that there are very few operations defined on knots (connected sums and satellite operations being the main exceptions), and thus most interesting properties of knots are transcendental or non-algebraic, when viewed from within the algebra of knots and operations on knots [BN8].

The right objects for study in knot theory, or v-knot theory or w-knot theory, are thus the ingredients that make up knots and that permit a richer algebraic structure. These are braids, studied in the previous section, and even more so tangles and tangled graphs, studied in the following sections. Yet tradition has its place and the sweets are tempting, and I feel compelled to introduce some of the tools we will use in the deeper and healthier study of w-tangles and w-tangled graphs in the limited but tasty arena of the baked goods of knot theory, the knots themselves.

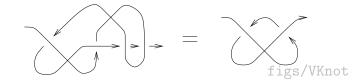


Figure 5. A long v-knot diagram with 2 virtual crossings, 2 positive crossings and 2 negative crossings. A positive-negative pair can easily be canceled using R2, and then a virtual crossing can be canceled using VR1, and it seems that the rest cannot be simplified any further.

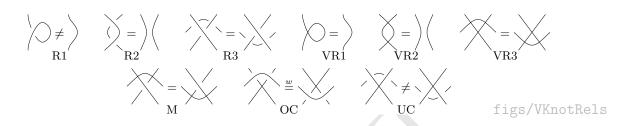


fig:VKnot

fig:VKnotR

Figure 6. The relations defining v-knots and w-knots, along with two relations that are *not* imposed.

rtualKnots

3.1. v-Knots and w-Knots. v-Knots may be understood either as knots drawn on surfaces modulo the addition or removal of empty handles [Ka2, Kup] or as "Gauss diagrams" (Remark 3.4), or simply "unimbedded but wired together" crossings modulo the Reidemeister moves ([Ka2, Rou] and Section 4.4). But right now we forgo the topological and the abstract and give only the "planar" (and somewhat less philosophically satisfying) definition of v-knots.

Definition 3.1. A "long v-knot diagram" is an arc smoothly drawn in the plane from $-\infty$ to $+\infty$, with finitely many self-intersections, divided into "virtual crossings" \times and over- and under-crossings, \times and \times , and regarded up to planar isotopy. A picture is worth more than a more formal definition, and one appears in Figure 5. A "long v-knot" is an equivalence class of long v-knot diagrams, modulo the equivalence generated by the Reidemeister 2 and 3 moves (R2 and R3), the virtual Reidemeister 1 through 3 moves (VR1 through VR3), and by the mixed relations (M); all these are shown in Figure 6. Finally, "long w-knots" are obtained from long v-knots by also dividing by the Overcrossings Commute (OC) relation, also shown in Figure 6. Note that we never mod out by the Reidemeister 1 (R1) move or by the Undercrossings Commute relation (UC).

Definition and Warning 3.2. A "circular v-knot" is like a long v-knot, except parametrized by a circle rather than by a long line. Unlike the case of ordinary knots, circular v-knots are **not** equivalent to long v-knots. The same applies to w-knots.

Definition and Warning 3.3. Long v-knots form a monoid using the concatenation operation #. Unlike the case of ordinary knots, the resulting monoid is **not** Abelian. The same applies to w-knots.

rem: GD Remark 3.4. A "Gauss diagram" is a straight "skeleton line" along with signed directed chords (signed "arrows") marked along it (more at [Ka2, GPV]). Gauss diagrams are in an

25

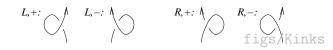
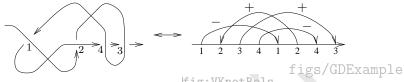


Figure 7. The positive and negative under-then-over kinks (left), and the positive and negative over-then-under kinks (right). In each pair the negative kink is the #-inverse of the positive kink. **fig:Kinks**

obvious bijection with long v-knot diagrams; the skeleton line of a Gauss diagram corresponds to the parameter space of the v-knot, and the arrows correspond to the crossings, with each arrow heading from the upper strand to the lower strand, marked by the sign of the relevant crossing:



One may also describe the relations in Figure 6 as well as circular v-knots and other types of v-knots (as we will encounter later) in terms of Gauss diagrams with varying skeletons.

Remark 3.5. Since we do not mod out by R1, it is perhaps more appropriate to call our class of v-knots "framed long v-knots", but since we care more about framed v-knots than about unframed ones, we reserve the unqualified name for the framed case, and when we do wish to mod out by R1 we will explicitly write "unframed long v-knots". This said, note that the monoid of long v-knots is just a central extension by \mathbb{Z}^2 of the monoid of unframed long v-knots, and so studying the framed case is not very different from studying the unframed case. Indeed the four "kinks" of Figure 7 generate a central \mathbb{Z}^2 within long v-knots, and it is not hard to show that the sequence

$$1 \longrightarrow \mathbb{Z}^2 \longrightarrow \{\text{long v-knots}\} \longrightarrow \{\text{unframed long v-knots}\} \longrightarrow 1$$
(18) eq:Frame

is split and exact. The same applies to w-knots.

Exercise 3.6. Show that a splitting of the sequence (18) is given by the "self-linking" invariants $sl = (sl_L, sl_R) : \{ \text{long v-knots} \} \to \mathbb{Z}^2$ defined by

$$sl_L(K) := \sum_{\substack{\text{left crossings} \\ x \text{ in } D}} \operatorname{sign} x \quad \text{and} \quad sl_R(K) := \sum_{\substack{\text{right crossings} \\ x \text{ in } D}} \operatorname{sign} x$$

where D is a v-knot diagram, a "left crossing" ("right crossing") is a crossing in which when traversing D, the lower strand is visited before (after) the upper strand, and the sign of a crossing x is defined so as to agree with the signs in Figure 7.

Remark 3.7. w-Knots are strictly weaker than v-knots — a notorious example is the Kishino knot (e.g. [Dye]) which is non-trivial as a v-knot yet both it and its mirror are trivial as w-knots. Yet ordinary knots inject even into w-knots, as the Wirtinger presentation makes sense for w-knots and therefore w-knots have a "fundamental quandle" which generalizes the fundamental quandle of ordinary knots [Ka2], and as the fundamental quandle of ordinary knots [Joy].

Following Satoh [Sa] and using the same constructions as in Section 2.2.2, we can map wknots to ("long") ribbon tubes in \mathbb{R}^4 (and the relations in Figure 6 still hold). It is natural to expect that this map is an isomorphism; in other words, that the theory of w-knots provides a "Reidemeister framework" for long ribbon tubes in \mathbb{R}^4 — that every long ribbon tube is in the image of this map and that two "w-knot diagrams" represent the same long ribbon tube iff they differ by a sequence of moves as in Figure 6. This remains unproven though very similar theorem about ribbon 2-spheres in \mathbb{R}^4 was proven by Winter [Win]. It is likely that Winter's techniques are sufficient to give a Reidemeister framework for w-knots and for all other classes of w-knotted objects studied elsewhere in this paper.

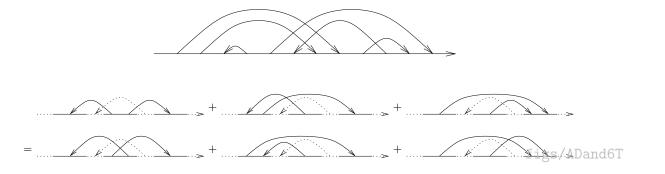


Figure 8. An arrow diagram of degree 6 and a 6T relation.

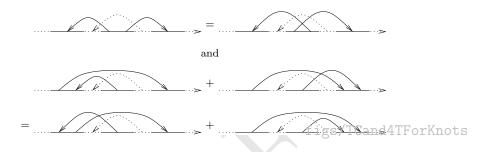


Figure 9. The TC and the $\vec{4T}$ relations for knots.

3.2. Finite Type Invariants of v-Knots and w-Knots. Much as for v-braids and wbraids (Section 2.3) and much as for ordinary knots (e.g. [BN1]) we define finite type invariants for v-knots and for w-knots using an alternation scheme with $\rtimes \to \rtimes - \rtimes$ and $\Join \to \aleph - \aleph$. That is, we extend any Abelian-group-valued invariant of v- or w-knots to v- or w-knots also containing "semi-virtual crossings" like \aleph and \aleph using the above assignments, and we declare an invariant "of type m" if it vanishes on v- or w-knots with more than msemi-virtuals. As for v- and w-braids and as for ordinary knots, such invariants have an "mth derivative", their "weight system", which is a linear functional on the space $\mathcal{A}^v(\uparrow)$ (for v-knots) or $\mathcal{A}^w(\uparrow)$ (for w-knots). We turn to the definition of these spaces:

owDiagrams

Definition 3.8. An "arrow diagram" is a chord diagram along a long line (called "the skeleton"), in which the chords are oriented (hence "arrows"). An example is in Figure 8. Let $\mathcal{D}^{v}(\uparrow)$ be the space of formal linear combinations of "arrow diagrams". Let $\mathcal{A}^{v}(\uparrow)$ be $\mathcal{D}^{v}(\uparrow)$ modulo all "6T relations", where a 6T relation is any (signed) combination of arrow diagrams obtained from the diagrams in Figure 3 by placing the 3 vertical strands there along a long line in any order, and possibly adding some further arrows in between. An example is in Figure 8. Let $\mathcal{A}^{w}(\uparrow)$ be the further quotient of $\mathcal{A}^{v}(\uparrow)$ by the "Tails Commute" (TC) relation, first displayed in Figure 4 and reproduced for the case of a long-line skeleton in Figure 9. Alternatively, $\mathcal{A}^{w}(\uparrow)$ is the space of formal linear combinations of arrow diagrams modulo TC and $4\vec{T}$ relations, displayed in Figures 4 and 9. Finally, grade $\mathcal{D}^{v}(\uparrow)$, $\mathcal{A}^{v}(\uparrow)$, and $\mathcal{A}^{w}(\uparrow)$ by declaring that the degree of an arrow diagram is the number of arrows in it.

As an example, the spaces $\mathcal{A}^{v}(\uparrow)$ and $\mathcal{A}^{w}(\uparrow)$ restricted to degrees up to 2 are studied in detail in Section 7.5.

fig:TCand4

fig:ADand6

In the same manner as in the theory of finite type invariants of ordinary knots (see especially [BN1, Section 3], the spaces $\mathcal{A}^{v,w}(\uparrow)$ carry much algebraic structure. The obvious juxtaposition product makes them into graded algebras. The product of two finite type invariants is a finite type invariant (whose type is the sum of the types of the factors); this induces a product for weight systems, and therefore a co-product Δ on arrow diagrams. In brief (and much the same as in the usual finite type story), the co-product ΔD of an arrow diagram D is the sum of all ways of dividing the arrows in D between a "left co-factor" and a "right co-factor". In summary,

Proposition 3.9. $\mathcal{A}^{v}(\uparrow)$ and $\mathcal{A}^{w}(\uparrow)$ are co-commutative graded bi-algebras.

eStructure

By the Milnor-Moore theorem [MM] we find that $\mathcal{A}^{v}(\uparrow)$ and $\mathcal{A}^{w}(\uparrow)$ are the universal enveloping algebras of their Lie algebras of primitive elements. Denote these (graded) Lie algebras by $\mathcal{P}^{v}(\uparrow)$ and $\mathcal{P}^{w}(\uparrow)$.

When I grow up I'd like to understand $\mathcal{A}^{v}(\uparrow)$. At the moment I know only very little about it beyond the generalities of Proposition 3.9: in the next section some dimensions of low degree parts of $\mathcal{A}^{v}(\uparrow)$ are displayed, and given a finite dimensional Lie bialgebra and a finite dimensional representation thereof, we know how to construct linear functionals on $\mathcal{A}^{v}(\uparrow)$ (one in each degree) [Hav, Leu]. But we don't even know which degree m linear functionals on $\mathcal{A}^{v}(\uparrow)$ are the weight systems of degree m invariants of v-knots (that is, we have not solved the "Fundamental Problem" [BS] for v-knots).

As we shall see below, the situation is much brighter for $\mathcal{A}^w(\uparrow)$.

3.3. Some Dimensions. The table below lists what we could find about \mathcal{A}^{v} and \mathcal{A}^{w} by crude brute force computations in low degrees. We list degrees 0 through 7. The spaces we study are $\mathcal{A}^{-}(\uparrow)$, $\mathcal{A}^{r-}(\uparrow)$ which is $\mathcal{A}^{-}(\uparrow)$ moded out by "short" arrows ¹⁷, $\mathcal{P}^{-}(\uparrow)$ which is the space of primitives in $\mathcal{A}^{-}(\uparrow)$, and $\mathcal{A}^{-}(\bigcirc)$ and $\mathcal{A}^{r-}(\bigcirc)$, which are the same as $\mathcal{A}^{-}(\uparrow)$ and $\mathcal{A}^{r-}(\uparrow)$ except with closed knots (knots with a circle skeleton) replacing long knots. Each of these spaces we study in three variants: the "v" and the "w" variants, as well as the \underline{u} sual knots "u" variant which is here just for comparison. We also include a row "dim $\mathcal{G}_m \mathcal{L}ie^-(\uparrow)$ " for the dimensions of "Lie-algebraic weight systems". Those are not explained here; for details, see [BN1, Hav, Leu].

		See	Section	n 7.5	C:101W	2				
m		0	1	2	3	4	5	6	7	Comments
$\dim \mathcal{G}_m \mathcal{A}^-(\uparrow)$	$u \mid v$	1 1	1 2	$2 \mid 7$	$3 \mid 27$	6 139	10 ?	19 ?	33 ?	comonkhongw
	w	1	2	4	7	12	19	30	45	
$\dim \mathcal{G}_m \mathcal{L}ie^-(\uparrow)$	$u \mid v$	1 1	1 2	2 7	$3 \mid 27$	$ 6 \ge 128$	10 ?	19 ?	33 ?	1 5m:wLie
$\dim \mathcal{G}_m \sim \mathcal{C}$	w	1	2	4	7	12	19	30	45	
$\dim \mathcal{G}_m \mathcal{A}^{r-}(\uparrow)$	$u \mid v$	1 1	0 0	1 2	1 7	$3 \mid 42$	4 ?	9 ?	14 ?	comowknexsfew
$\dim g_m \mathcal{A}$ (1)	w	1	0	1	1	2	2	4	4	3.8 conconcribts
$\dim \mathcal{G}_m \mathcal{P}^-(\uparrow)$	$u \mid v$	0 0	1 2	1 4	1 15	2 82	3 ?	5 ?	8 ?	1 9 com:wknots
$\operatorname{dim} \mathfrak{g}_m \mathcal{T} (1)$	w	0	2	1	1	1	1	1	1	concontractors edv
$\dim \mathcal{G}_m \mathcal{A}^-(\bigcirc)$	$u \mid v$	1 1	1 1	$2 \mid 2$	3 5	$6 \mid 19$	10 77	19 ?	33 ?	1 10 com:wknots
	w	1	1	1	1	1	1	1	1	
$\dim \mathcal{G}_m \mathcal{A}^{r-}(\bigcirc)$	$u \mid v$	1 1	0 0	$1 \mid 0$	1 1	3 4	4 17	9 ?	14 ?	1 10 com:wknots
	w	1	0	0	0	0	0	0	0	3

com:uknots

com:longv

com:wknots

com:wLie

fiwarning

om:nextfew

- *Comments* 3.10. (1) Much more is known computationally on the u-knots case. See especially [BN1, BN4, Kn, AS].
 - (2) These dimensions were computed by Louis Leung and myself using a program available at [BN0, "Dimensions"]. Degree 5 is probably also within reach but we have not attempted to optimize our program.
 - (3) As we shall see in Section 3.5, the spaces associated with w-knots are understood to all degrees.
 - (4) To degree 4, these numbers were also verified by [BN0, "Dimensions"].
 - (5) These dimensions were computed by Louis Leung and myself using a program available at BNO, "Arrow Diagrams and gl(N)"]. Note the match with the row above, and note that the degree 4 computation is still on going.
 - (6) See Section 3.6.
 - (6) See Section 5.6. (7) These numbers were computed by [BN0, "Dimensions"]. Contrary to the \mathcal{A}^u case, \mathcal{A}^{rv} is not the quotient of \mathcal{A}^{v} by the ideal generated by degree 1 elements, and therefore the dimensions of the graded pieces of these two spaces cannot be deduced from each other using the Milnor-Moore theorem.
 - (8) The next few numbers in this sequence are 7,8,12,14,21.

¹⁷That is, $\mathcal{A}^{r-}(\uparrow)$ is $\mathcal{A}^{-}(\uparrow)$ modulo "Framing Independence" (FI) relations [BN1]. It is the space related to finite type invariants of unframed knots, on which the first Reidemeister move is also imposed) in the same way as $\mathcal{A}^{-}(\uparrow)$ is related to framed knots.

(9) These dimensions were deduced from the dimensions of $\mathcal{G}_m \mathcal{A}^v(\uparrow)$ using the Milnor-Moore theorem

com:Pv

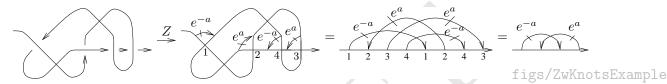
om:closedv

(10) Computed by [BN0, "Dimensions"]. Contrary to the \mathcal{A}^u case, $\mathcal{A}^v(\bigcirc)$ and $\mathcal{A}^{rv}(\bigcirc)$ are *not* isomorphic to $\mathcal{A}^v(\uparrow)$ and $\mathcal{A}^{rv}(\uparrow)$ and separate computations are required.

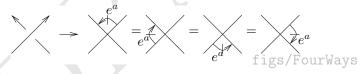
3.4. Expansions for w-Knots. The notion of "an expansion" (or "a universal finite type invariant") for w-knots (or v-knots) is defined in complete analogy with the parallel notion for ordinary knots (e.g. [BN1]), except replacing double points (\times) with semi-virtual crossings (\times and \times) and replacing chord diagrams by arrow diagrams. Alternatively, it is the same as an expansion for w-braids (Definition 2.11), with the obvious replacement of w-braids by wknots. Just as in the cases of ordinary knots and/or w-braids, the existence of an expansion $Z : \{w-knots\} \rightarrow \mathcal{A}^w(\uparrow)$ is equivalent to the statement "every weight system integrates", i.e., "every degree *m* linear functional on $\mathcal{A}^w(\uparrow)$ is the *m*th derivative of a type *m* invariant of long w-knots".

Theorem 3.11. There exists an expansion $Z : \{w\text{-knots}\} \to \mathcal{A}^w(\uparrow)$.

Proof. It is best to define Z by an example, and it is best to display the example only as a picture:

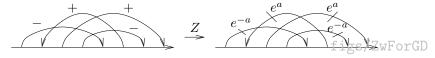


It is clear how to define Z(K) in the general case — for every crossing in K place an exponential reservoir of arrows (compare with (15)) next to that crossing, with the arrows heading from the upper strand to the lower strand, taking positive reservoirs (e^a , with a symbolizing the arrow) for positive crossings and negative reservoirs (e^{-a}) for negative crossings, and then tug the skeleton until it looks like a straight line. Note that the Tails Commute relation in \mathcal{A}^w is used to show that all reasonable ways of placing an arrow reservoir at a crossing (with its heading and sign fixed) are equivalent:



The same proof that shows the invariance of Z in the braids case (Theorem 2.15) works here as well, and the same argument as in the braids case shows the universality of Z.

EXAMPLA Remark 3.12. Using the language of Gauss diagrams (Remark 3.4) the definition of Z is even simpler. Simply map every positive arrow in a Gauss diagram to a positive (e^a) reservoir, and every negative one to a negative (e^{-a}) reservoir:



An expansion (a universal finite type invariant) is as interesting as its target space, for it is just a tool that takes linear functionals on the target space to finite type invariants on its domain space. The purpose of the next section is to find out how interesting is our present target space, $\mathcal{A}^w(\uparrow)$.

onForKnots

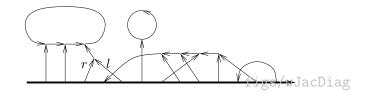


Figure 10. A w-Jacobi diagram on a long line skeleton of degree 11. It has a skeleton line at the bottom, 13 vertices along the skeleton (of which 2 are incoming and 11 are outgoing), 9 internal vertices (with only one explicitly marked with "left" (l) and "right" (r)) and one bubble. The four quadrivalent vertices that seem to appear in the diagram are just projection artifacts and graph-theoretically, they don't exist.

ec:Jacobi

3.5. Jacobi Diagrams, Trees and Wheels. In studying $\mathcal{A}^{w}(\uparrow)$ we again follow the model set by ordinary knots. Compare the following definitions and theorem with [BN1, Section 3].

def:wJac Definition 3.13. A "w-Jacobi diagram on a long line skeleton"¹⁸ is a connected graph made of the following ingredients:

- A "long" oriented "skeleton" line. We usually draw the skeleton line a bit thicker for emphasis.
- Other directed edges, sometimes called "arrows".
- Trivalent "skeleton vertices" in which an arrow starts or ends on the skeleton line.
- Trivalent "internal vertices" in which two arrows end and one arrow begins. The internal vertices are "oriented" of the two arrows that end in an internal vertices, one is marked as "left" and the other is marked as "right". In reality when a diagram is drawn in the plane, we almost never mark "left" and "right", but instead assume the "left" and "right" inherited from the plane, as seen from the outgoing arrow from the given vertex.

Note that we allow multiple arrows connecting the same two vertices (though at most two are possible, given connectedness and trivalence) and we allow "bubbles" — arrows that begin and end in the same vertex. Note that for the purpose of determining equality of diagrams the skeleton line is distinguished. The "degree" of a w-Jacobi diagram is half the number of trivalent vertices in it, including both internal and skeleton vertices. An example of a w-Jacobi diagram is in Figure 10.

Definition 3.14. Lat $\mathcal{D}^{wt}(\uparrow)$ be the graded vector space of formal linear combinations of w-Jacobi diagrams on a long line skeleton, and let $\mathcal{A}^{wt}(\uparrow)$ be $\mathcal{D}^{wt}(\uparrow)$ modulo the " $\overrightarrow{STU}_{1,2}$ " and TC relations of Figure 11. Note that that each diagram appearing in each \overrightarrow{STU} relation has a "central edge" e which can serve as an "identifying name" for that \overrightarrow{STU} . Thus given a diagram D with a marked edge e which is either on the skeleton or which contacts the skeleton, there is an unambiguous \overrightarrow{STU} relation "around" or "along" the edge e.

I like to call the following theorem "the bracket-rise theorem", for it justifies the introduction of internal vertices, and as should be clear from the \overrightarrow{STU} relations and as will fig:wJacDi

 $^{^{18}{\}rm What}$ a mouthful! We usually short this to "w-Jacobi diagram", or sometimes "arrow diagram" or just "diagram".

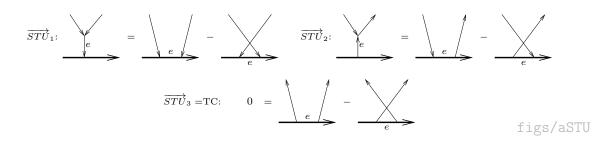


Figure 11. The $\overrightarrow{STU}_{1,2}$ and TC relations with their "central edges" marked *e*.

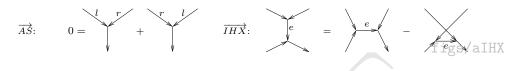


Figure 12. The \overrightarrow{AS} and \overrightarrow{IHX} relations.

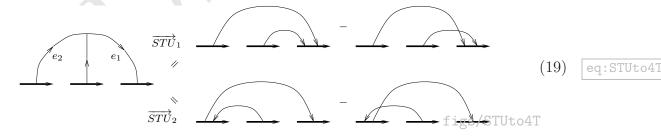
become even clearer in Section 3.6, internal vertices can be viewed as "brackets". Two other bracket-rise theorems are Theorem 6 of BN1 and Ohtsuki's theorem, Theorem 4.9 of Pol.

fig:aSTU

fig:aIHX

Theorem 3.15 (bracket-rise). The obvious inclusion $\iota : \mathcal{D}^v(\uparrow) \to \mathcal{D}^{wt}(\uparrow)$ of arrow diagrams (Definition 3.8) into w-Jacobi diagrams descends to the quotient $\mathcal{A}^w(\uparrow)$ and induces an isomorphism $\bar{\iota} : \mathcal{A}^w(\uparrow) \xrightarrow{\sim} \mathcal{A}^{wt}(\uparrow)$. Furthermore, the \overrightarrow{AS} and \overrightarrow{IHX} relations of Figure $\overrightarrow{I2}$ hold in $\mathcal{A}^{wt}(\uparrow)$.

Proof. The proof, joint with D. Thurston, is modeled after the proof of Theorem 6 of [BN1]. To show that ι descends to $\mathcal{A}^w(\uparrow)$ we just need to show that in $\mathcal{A}^{wt}(\uparrow)$, $\overrightarrow{4T}$ follows from $\overrightarrow{STU}_{1,2}$. Indeed, applying \overrightarrow{STU}_1 along the edge e_1 and \overrightarrow{STU}_2 along e_2 in the picture below, we get the two sides of $\overrightarrow{4T}$:



The fact that $\bar{\iota}$ is surjective is obvious; indeed, for diagrams in $\mathcal{A}^{wt}(\uparrow)$ that have no internal vertices there is nothing to show, for they are really in $\mathcal{A}^{w}(\uparrow)$. Further, by repeated use of $\overrightarrow{STU}_{1,2}$ relations, all internal vertices in any diagram in $\mathcal{A}^{wt}(\uparrow)$ can be removed (remember that the diagrams in $\mathcal{A}^{wt}(\uparrow)$ are always connected, and in particular, if they have an internal vertex they must have an internal vertex connected by an edge to the skeleton, and the latter vertex can be removed first).

To complete the proof that $\bar{\iota}$ is an isomorphism it is enough to show that the "elimination of internal vertices" procedure of the last paragraph is well defined — that its output is independent of the order in which $\overrightarrow{STU}_{1,2}$ relations are applied in order to eliminate internal

34

vertices. Indeed, this done, the elimination map would by definition satisfy the $\overline{STU}_{1,2}$ relations and thus descend to a well defined inverse for $\bar{c}_{1,STUto4T}$ On diagrams with just one internal vertex, Equation (19) shows that all ways of eliminating

On diagrams with just one internal vertex, Equation (19) shows that all ways of eliminating that vertex are equivalent modulo $\overrightarrow{4T}$ relations, and hence the elimination map is well defined on such diagrams.

Now assume that we have shown that the elimination map is well defined on all diagrams with at most 7 internal vertices, and let D be a diagram with 8 internal vertices¹⁹. Let e and e' be edges in D that connect the skeleton of D to an internal vertex. We need to show that any elimination process that begins with eliminating e yields the same answer, modulo $\overrightarrow{4T}$, as any elimination process that begins with eliminating e'. There are several cases to consider.

Case I. e and e' connect the skeleton to *different* internal vertices of D. In this case, after eliminating e we get a signed sum of two diagrams with exactly 7 internal vertices, and since the elimination process is well

defined on such diagrams, we may as well continue by eliminating e' in each of those, getting a signed sum of 4 diagrams with 6 internal vertices each. On the other hand, if we start by eliminating e' we can continue by eliminating e, and we get the *same* signed sum of 4 diagrams with 6 internal vertices.

Case II. e and e' are connected to the same internal vertex v of D, yet some other edge e'' exists in D that connects the skeleton of D to some other internal vertex v' in D. In that case, use the previous case and the transitivity of equality: (elimination starting with e)=(elimination)

and the transitivity of equality: (elimination starting with e)=(elimination starting with e'')=(elimination starting with e').

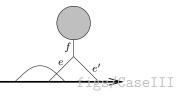
Case III. Case III is what remains if neither Case I nor Case II hold. In that case, D must have a schematic form as on the right, with the "blob" not connected to the skeleton other than via e or e', yet further arrows may exist outside of the blob. Let f denote the edge connecting the blob to e and e'. The "two in one out"

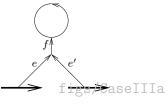
rule for vertices implies that any part of a diagram must have an excess of incoming edges over outgoing edges, equal to the total number of vertices in that diagram part. Applying this principle to the blob, we find that it must contain exactly one vertex, and that f and therefore e and e' must all be oriented upwards.

We leave it to the reader to verify that in this case the two ways of applying the elimination procedure, e and then f or e' and then f, yield the same answer modulo $\overrightarrow{4T}$ (in fact, that answer is 0).

We also leave it to the reader to verify that \overrightarrow{STU}_1 implies \overrightarrow{AS} and \overrightarrow{IHX} . Algebraically, these are restatements of the anti-symmetry of the bracket and of Jacobi's identity: if [x, y] := xy - yx, then 0 = [x, y] + [y, x] and [x, [y, z]] = [[x, y], z] - [[x, z], y].

Note that $\mathcal{A}^{wt}(\uparrow)$ inherits algebraic structure from $\mathcal{A}^{w}(\uparrow)$: it is an algebra by concatenation of diagrams, and a co-algebra with $\Delta(D)$, for $D \in \mathcal{D}^{wt}(\uparrow)$, being the sum of all ways of







aseII

¹⁹"7" here is a symbol denoting an arbitrary natural number and "8" denotes 7 + 1.



Figure 13. The left-arrow diagram D_L , the right-arrow diagram D_R and the k-wheel w_k .

fig:AwGene

ieAlgeb

dividing D between a "left co-factor" and a "right co-factor" so that connected components of D-S are kept intact, where S is the skeleton line of D (compare with [BN1, Definition 3.7]). As $\mathcal{A}^w(\uparrow)$ and $\mathcal{A}^{wt}(\uparrow)$ are canonically isomorphic, from this point on we will not keep the

distinction between the two spaces.

thm:Aw

Theorem 3.16. The bi-algebra $\mathcal{A}^w(\uparrow)$ is the bi-algebra of polynomials in the diagrams D_L , D_R and w_k (for $k \ge 1$) shown in Figure 13, where deg $D_L = \deg D_R = 1$ and deg $w_k = k$, subject to the one relation $w_1 = D_L - D_R$. Thus $\mathcal{A}^w(\uparrow)$ has two generators in degree 1 and one generator in every degree greater than 1, as stated in Section 3.3.

Proof. (sketch). Readers familiar with the diagrammatic PBW theorem $\begin{bmatrix} Bar-Natan:OnVassiliev BN1, Theorem 8 \\ BN1, Theorem 8 \\ at an obvious analogue for the <math>\mathcal{A}^w(\uparrow)$ case, and that the proof in $\begin{bmatrix} BN1 \\ BN1 \end{bmatrix}$ carries through almost verbatim. Namely, the space $\mathcal{A}^w(\uparrow)$ is isomorphic to a space $\mathcal{B}^w(\star)$ of "unitrivalent diagrams" with symmetrized univalent ends modulo \overrightarrow{AS} and \overrightarrow{IHX} . Given the "two in one out" rule for arrow diagrams in $\mathcal{A}^w(\uparrow)$ (and hence in $\mathcal{B}^w(\star)$) the connected components of diagrams in $\mathcal{B}^w(\star)$ can only be trees or wheels. Trees vanish if they have more than one leaf, as their leafs are symmetric while their internal vertices are anti-symmetric, so $\mathcal{B}^w(\star)$ is generated by wheels (which become the w_k 's in $\mathcal{A}^w(\uparrow)$) and by the one-leaf-one-root tree, which is simply a single arrow, and which becomes the average of D_L and D_R . The relation $w_1 = D_L - D_R$ is then easily verified using \overrightarrow{STU}_2 .

One may also argue directly, without using sophisticated tools. In short, let D be a diagram in $\mathcal{A}^w(\uparrow)$ and S is its skeleton. Then D - S may have several connected components, whose "legs" are intermingled along S. Using the \overline{STU} relations these legs can be sorted (at a cost of diagrams with fewer connected components, which could have been treated earlier in an inductive proof). At the end of the sorting procedure one can see that the only diagrams that remain are our declared generators. It remains to show that our generators are linearly independent (apart for the relation $w_1 = D_L - D_R$). For the generators in degree 1, simply write everything out explicitly in the spirit of Section 7.5.2. In higher degrees there is only one primitive diagram in each degree, so it is enough to show that $w_k \neq 0$ for every k. This can be done "by hand", but it is more easily done using Lie algebraic tools. See Section 3.6.

Exercise 3.17. Show that the bi-algebra $\mathcal{A}^{rw}(\uparrow)$ (see Section 3.3) is the bi-algebra of polynomials in the wheel diagrams w_k ($k \geq 2$).

thm:AwCirc Theorem 3.18. In $\mathcal{A}^w(\bigcirc)$ all wheels vanish and hence the bi-algebra $\mathcal{A}^w(\bigcirc)$ is the bialgebra of polynomials in a single variable $D_L = D_R$.

Proof. This is Lemma 2.7 of [Na]. In short, a wheel in $\mathcal{A}^w(\bigcirc)$ can be reduced using \overrightarrow{STU}_2 to a difference of trees. On of these trees has two adjoining leafs and hence is 0 by TC and \overrightarrow{AS} . In the other two of the leafs can be commuted "around the circle" using TC until they

are adjoining and hence vanish by TC and \overrightarrow{AS} . A picture is worth a thousand words, but sometimes it takes up more space.

Exercise 3.19. Show that $\mathcal{A}^{rw}(\bigcirc)$ vanishes except in degree 0.

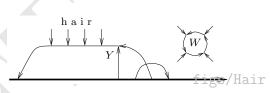
The following two exercises may help the reader to develop a better "feel" for $\mathcal{A}^w(\uparrow)$ and will be needed, within the discussion of the Alexander polynomial (especially within Definition 3.32).

Exercise 3.20. Show that the "Commutators Commute" (CC) relation, shown on the right, holds in $\mathcal{A}^w(\uparrow)$. (Interpreted in Lie algebras as in the next section, this relation becomes [[x, y], [z, w]] = 0, and hence the name "Commutators Commute"). Note that the proof of CC depends on the skeleton



having a single component; later, when we will work with \mathcal{A}^{w} -spaces with more complicated skeleta, the CC relation will not hold.

Exercise 3.21. Show that "detached wheels" and "hairy Y's" make sense in $\mathcal{A}^w(\uparrow)$. As on the right, a detached wheel is a wheel with a number of spokes, and a hairy Y is a combinatorial Y shape with further "hair" on its



trunk (its outgoing arrow). It is specified where the trunk and the leafs of the Y connect to the skeleton, but it is not specified where the spokes of the wheel and where the hair on the Y connect to the skeleton. The content of the exercise is to show that modulo the relations of $\mathcal{A}^w(\uparrow)$, it is not necessary to specify this further information: all ways of connecting the spokes and the hair to the skeleton are equivalent. Like the previous exercise, this result depends on the skeleton having a single component.

Remark 3.22. On some level, the results of this section remain incomplete. In the case of classical knots and classical chord diagrams, Jacobi diagrams have a topological interpretation using the Goussarov-Habiro calculus of claspers [Gou2, Hab]. In the w case such interpretation is still missing, though it is possible that many of the necessary hints are present in [HKS, HS].

ieAlgebras

3.6. The Relation with Lie Algebras. The theory of finite type invariants of knots is related to the theory of metrized Lie algebras via the space \mathcal{A} of chord diagrams, as explained in [BN1, Theorem 4, Exercise 5.1]. In a similar manner the theory of finite type invariants of w-knots is related to inhomogenized arbitrary finite-dimensional Lie algebras (or equivalently, to doubles of co-commutative Lie bialgebra) via the space $\mathcal{A}^w(\uparrow)$ of arrow diagrams.

3.6.1. Preliminaries. Given a finite dimensional Lie algebra \mathfrak{g} let $I\mathfrak{g} := \mathfrak{g}^* \rtimes \mathfrak{g}$ be the semidirect product of the dual \mathfrak{g}^* of \mathfrak{g} with \mathfrak{g} , with \mathfrak{g}^* taken as an Abelian algebra and with \mathfrak{g} acting on \mathfrak{g}^* by the usual coadjoint action. In formulas,

$$I\mathfrak{g} = \{(\varphi, x) : \varphi \in \mathfrak{g}^a st, x \in \mathfrak{g}\},\$$
$$[(\varphi_1, x_1), (\varphi_2, x_2)] = (x_1\varphi_2 - x_2\varphi_1, [x_1, x_2])$$

In the case where \mathfrak{g} is the algebra so(3) of infinitesimal symmetries of \mathbb{R}^3 , its dual \mathfrak{g}^* is itself \mathbb{R}^3 with the usual action of so(3) on it, and $I\mathfrak{g}$ is the algebra $\mathbb{R}^3 \rtimes so(3)$ of infinitesimal affine isometries of \mathbb{R}^3 . This is the Lie algebra of the Euclidean group of isometries of \mathbb{R}^3 , which is often denoted ISO(3). This explains our choice of the name $I\mathfrak{g}$.

Note that if \mathfrak{g} is a co-commutative Lie bialgebra then $I\mathfrak{g}$ is the "double" of \mathfrak{g} [Dr1]. This is a significant observation, for it is a part of the relationship between this paper and the Etingof-Kazhdan theory of quantization of Lie bialgebras [EK]. Yet we will make no explicit use of this observation below.

3.6.2. The Construction. Fixing a finite dimensional Lie algebra \mathfrak{g} we construct a map $\mathcal{T}_{\mathfrak{g}}^w$: $\mathcal{A}^w \to \mathcal{U}(I\mathfrak{g})$ which assigns to every arrow diagram D an element of the universal enveloping algebra $U(I\mathfrak{g})$. As is often the case in our subject, a picture of a typical example is worth more than a formal definition:

$$\xrightarrow{g^*} \mathfrak{g}^* \mathfrak{g}^*$$

In short, we break up the diagram D into its constituent pieces and assign a copy of the structure constants tensor $B \in \mathfrak{g}^* \otimes \mathfrak{g}^a st \otimes \mathfrak{g}$ to each internal vertex v of D (keeping an association between the tensor factors in $\mathfrak{g}^* \otimes \mathfrak{g}^* \otimes \mathfrak{g}$ and the edges emanating from v, as dictated by the orientations of the edges and of the vertex v itself). We assign the identity tensor in $\mathfrak{g}^* \otimes \mathfrak{g}$ to every arrow in D that is not connected to an internal vertex, and contract any pair of factors connected by a fully internal arrow. The remaining tensor factors ($\mathfrak{g}^* \otimes \mathfrak{g}^* \otimes \mathfrak{g} \otimes \mathfrak{g} \otimes \mathfrak{g}^* \otimes \mathfrak{g}^*$ in our examples) are all along the skeleton and can thus be ordered by the skeleton. We then multiply these factors to get an output $\mathcal{T}^w_{\mathfrak{g}}(D)$ in $\mathcal{U}(I\mathfrak{g})$.

It is also useful to restate this construction given a choice of a basis. Let (x_j) be a basis of \mathfrak{g} and let φ^i be the dual basis of \mathfrak{g}^* , so that $\varphi^i(x_j) = \delta^i_j$, and let b^k_{ij} denote the structure constants of \mathfrak{g} in the chosen basis: $[x_i, x_j] = \sum b^k_{ij} x_k$. Mark every arrow in D with lower case Latin letter from within $\{i, j, k, \ldots\}^{20}$. Form a product P_D by taking one $b^{\gamma}_{\alpha\beta}$ factor for each internal vertex v of D using the letters marking the edges around v for α , β and γ and

²⁰The supply of these can be made inexhaustible by the addition of numerical subscripts.

by taking one x_{α} or φ^{β} factor for each skeleton vertex of D, taken in the order that they appear along the skeleton, with the indices α and β dictated by the edge markings and with the choice between factors in \mathfrak{g} and factors in \mathfrak{g}^* dictated by the orientations of the edges. Finally let $\mathcal{T}_{\mathfrak{g}}^w(D)$ be the sum of P_D over the indices i, j, k, \ldots running from 1 to dim \mathfrak{g} :

$$\underbrace{ \begin{array}{c} & b_{ji}^{k} & k & b_{kl}^{m} \\ & i & j & n \\ & \varphi^{i} & \varphi^{j} & x_{n} & x_{m} & \varphi^{n} & \varphi^{l} \end{array}}_{\varphi^{l} & \varphi^{l} & \varphi^{l} \\ \end{array} } \underbrace{ \begin{array}{c} \dim \mathfrak{g} \\ \int \operatorname{dim} \operatorname{dim} \mathfrak{g} \\ \int \operatorname{dim} \operatorname{dim} \mathfrak{g} \\$$

The following is easy to verify (compare with BN1, Theorem 4, Exercise 5.1):

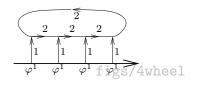
Proposition 3.23. The above two definitions of $T_{\mathfrak{g}}^w$ agree, are independent of the choices made within them, and respect all the relations defining \mathcal{A}^w .

While we do not provide a proof of this proposition here, it is worthwhile to state the correspondence between the relations defining \mathcal{A}^w and the Lie algebraic information in $\mathcal{U}(I\mathfrak{g})$: \overrightarrow{AS} is the antisymmetry of the bracket of \mathfrak{g} , \overrightarrow{IHX} is the Jacobi identity of \mathfrak{g} , \overrightarrow{STU}_1 and \overrightarrow{STU}_2 are the relations $[x_i, x_j] = x_i x_j - x_j x_i$ and $[\varphi^i, x_j] = \varphi^i x_j - x_j \varphi^i$ in $\mathcal{U}(I\mathfrak{g})$, TC is the fact that \mathfrak{g}^* is taken as an Abelian algebra, and $\overrightarrow{4T}$ is the fact that the identity tensor in $\mathfrak{g}^* \otimes \mathfrak{g}$ is \mathfrak{g} -invariant.

3.6.3. Example: The 2 Dimensional Non-Abelian Lie Algebra. Let \mathfrak{g} be the Lie algebra with two generators $x_{1,2}$ satisfying $[x_1, x_2] = x_2$, so that the only non-vanishing structure constants b_{ij}^k of \mathfrak{g} are $b_{12}^2 = -b_{21}^2 = 1$. Let $\varphi^i \in \mathfrak{g}^*$ be the dual basis of x_i ; by an easy calculation, we find that in $I\mathfrak{g}$ the element φ^1 is central, while $[x_1, \varphi^2] = -\varphi^2$ and $[x_2, \varphi^2] = \varphi^1$. We calculate $\mathcal{T}_{\mathfrak{g}}^w(D_L)$, $\mathcal{T}_{\mathfrak{g}}^w(D_R)$ and $\mathcal{T}_{\mathfrak{g}}^w(w_k)$ using the "in basis" technique of Equation (20). The outputs of these calculations lie in $\mathcal{U}(I\mathfrak{g})$; we display these results in a PBW basis in which the elements of \mathfrak{g}^* precede the elements of \mathfrak{g} :

$$\begin{aligned}
\mathcal{T}_{\mathfrak{g}}^{w}(D_{L}) &= x_{1}\varphi^{1} + x_{2}\varphi^{2} = \varphi^{1}x_{1} + \varphi^{2}x_{2} + [x_{2},\varphi^{2}] = \varphi^{1}x_{1} + \varphi^{2}x_{2} + \varphi_{1}, \\
\mathcal{T}_{\mathfrak{g}}^{w}(D_{R}) &= \varphi^{1}x_{1} + \varphi^{2}x_{2}, \\
\mathcal{T}_{\mathfrak{g}}^{w}(w_{k}) &= (\varphi^{1})^{k}.
\end{aligned}$$
(21)

For the last assertion above, note that all non-vanishing structure constants b_{ij}^k in our case have k = 2, and therefore all indices corresponding to edges that exit an internal vertex must be set equal to 2. This forces the "hub" of w_k to be marked 2 and therefore the legs to be marked 1, and therefore w_k is mapped to $(\varphi^1)^k$.



Note that the calculations in (21) are consistent with the relation $D_L - D_R = w_1$ of Theorem 3.16 and that they show that other than that relation, the generators of \mathcal{A}^w are linearly independent.

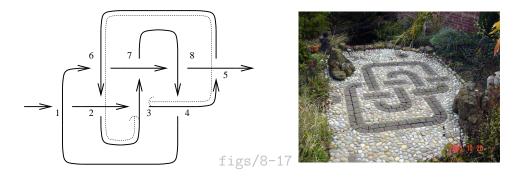


Figure 14. A long 8_{17} , with the span of crossing #3 marked. The projection is as in Brian Sanderson's garden. See [BN0]/SandersonsGarden.html.

Alexander

Alexander

3.7. The Alexander Polynomial. Let K be a long w-knot, let Z(K) be the invariant of Theorem 3.11. Theorem 3.27 below asserts that apart from framing issues, Z(K) contains precisely the same information as the Alexander polynomial A(K) of K (defined below). But we have to start with some definitions as well as with an embarrassing acknowledgment (Conjecture 3.26).

def:STA Definition 3.24. Enumerate the crossings of K from 1 to n in some arbitrary order. For $1 \leq j \leq n$, the "span" of crossing #i is the connected open interval along the line parametrizing K between the two times K "visits" crossing #i (see Figure 14). Form a matrix T = T(K) with T_{ij} the indicator function of "the lower strand of crossing #j is within the span of crossing #i" (so T_{ij} is 1 if for a given i, j the quoted statement is true, and 0 otherwise). Let s_i be the sign of crossing #i ((-, -, -, -, +, +, +, +) for Figure 14), let d_i be +1 if K visits the "over" strand of crossing #i before visiting the "under" strand of that crossing, and let $d_i = -1$ otherwise ((-, +, -, +, -, +) for Figure 14). Let S = S(K) be the diagonal matrix with $S_{ii} = s_i d_i$, and for an indeterminate X, let X^{-S} denote the diagonal matrix with diagonal entries $X^{-s_i d_i}$. Finally, let A(K) be the Laurent polynomial in $\mathbb{Z}[X, X^{-1}]$ given by

$$A(K)(X) := \det \left(I + T(I - X^{-S}) \right).$$
(22)

Example 3.25. For the knot diagram in Figure 14,

$$T = \begin{pmatrix} 0 & 1 & 1 & 1 & 1 & 0 & 1 & 0 \\ 0 & 0 & 1 & 0 & 1 & 0 & 0 & 0 \\ 0 & 1 & 0 & 1 & 0 & 0 & 0 \\ 0 & 1 & 0 & 1 & 0 & 0 & 0 \\ 0 & 1 & 0 & 1 & 0 & 1 & 0 \\ 0 & 1 & 0 & 1 & 0 & 1 & 1 \\ 0 & 1 & 0 & 1 & 0 & 1 & 0 \\ 0 & 0 & 0 & 1 & 0 & 1 & 0 \\ 0 & 0 & 0 & 0 & 0 & 0 & 0 & 1 & 0 \\ 0 & 0 & 0 & 0 & 0 & 0 & 0 & 0 & 1 \end{pmatrix}, \quad \text{and} \quad A = \begin{vmatrix} 1 & 1 - X & 1 - X & 1 - X & 0 & 1 - X & 0 & 1 \\ 0 & 1 & 1 - X & 1 & 0 & 1 - X & 0 & 0 & 0 \\ 0 & 1 - X & 0 & 1 & 1 - X & 0 & 1 - X & 0 & 0 \\ 0 & 1 - X & 0 & 1 & 1 - X & 0 & 1 - X & 0 \\ 0 & 1 - X & 0 & 1 & 1 - X & 0 & 1 - X & 0 \\ 0 & 1 - X & 0 & 1 - X & 0 & 1 - X & 0 \\ 0 & 1 - X & 0 & 1 - X & 0 & 1 - X & 0 \\ 0 & 1 - X & 0 & 1 - X & 0 & 1 - X & 0 \\ 0 & 1 - X & 0 & 1 - X & 0 & 1 - X & 0 \\ 0 & 1 - X & 0 & 1 - X & 0 & 1 - X & 0 \\ 0 & 1 - X & 0 & 1 - X & 0 & 1 - X & 0 \\ 0 & 0 & 0 & 1 - X & 0 & 1 - X & 1 \\ 0 & 1 - X & 0 & 1 - X & 0 & 1 - X & 0 \\ 0 & 0 & 0 & 1 - X & 0 & 1 - X^{-1} & 1 & 0 \\ 0 & 0 & 0 & 1 - X & 0 & 1 - X^{-1} & 1 & 0 \\ 0 & 0 & 0 & 1 - X & 0 & 1 - X^{-1} & 0 & 1 \end{vmatrix}$$

The last determinant equals $-X_{\text{Rolfsen:KnotsAndLinks}}^3 + 4X^2 - 8X + 11 - 8X^{-1} + 4X^{-2} - X^{-3}$, the Alexander polynomial of the knot 8_{17} (e.g. [Rol]).

Conjecture 3.26. For any (classical) knot K, A(K) is equal to the normalized Alexander polynomial [Rol] of K.

The overall shape of the definition of A(K), a determinant of a matrix constructed by reading out the crossings of K in a certain manner, is very similar to several of the known definitions of the Alexander polynomial. The Mathematica notebook [BN0, "wA"] verifies

40

eq:AKDef

fig:817

that Conjecture 3.26 for all prime knots with up to 11 crossings. Hence I have no doubt that Conjecture 3.26 is true. Yet I am embarrassed to acknowledge that so far I was not able to prove it by finding an appropriate Seifert surface for K and using the linking matrix formula for the Alexander polynomial, or by finding an appropriate presentation for the fundamental group of the complement of K and using the free differential (Fox) calculus formula for the Alexander polynomial²¹.

The following theorem asserts that Z(K) can be computed from A(K) (23) and that modulo a certain additional relation and with the appropriate identifications in place, Z(K) is A(K) (24).

Theorem 3.27. (Proof in Section 3.8). Let x be an indeterminate, let sl be as in Exercise 3.6, let D_L , D_R and w_k be as in Figure 13, and let $w : \mathbb{Q}[\![x]\!] \to \mathcal{A}^w$ be the linear map defined by $x^k \mapsto w_k$. Then for a w-knot K,

Alexander

$$Z(K) = \underbrace{\exp_{\mathcal{A}^w}\left(sl_L(K)D_L\right) \cdot \exp_{\mathcal{A}^w}\left(sl_R(K)D_R\right)}_{\text{minor part: self linking coded in arrows}} \cdot \underbrace{\exp_{\mathcal{A}^w}\left(-w\left(\log_{\mathbb{Q}[x]}A(K)(e^x)\right)\right)}_{\text{main part: Alexander coded in wheels}}, \quad (23)$$

where the logarithm and inner exponentiation are computed by formal power series in $\mathbb{Q}[\![x]\!]$ and the outer exponentiations are likewise computed in \mathcal{A}^w .

Let $\mathcal{A}^{\text{reduced}}$ be \mathcal{A}^w modulo the additional relations $D_L = D_R = \bigcup_{w_1 = 0 \text{ and } w_k w_l = w_{k+l} \text{ for } k, l \neq 1$. The quotient $\mathcal{A}^{\text{reduced}}$ can be identified with vector space of (infinite) linear combinations of $w_2 \cdot w_3 = w_{51} \text{gs/wkl}$ w_k 's (with $k \neq 1$). Identifying the k-wheel w_k with x^k , we see that $\mathcal{A}^{\text{reduced}}$ is the space of power series in x having no linear terms. Note by inspecting (22) that $A(K)(e^x)$ never has a term linear in x, and that modulo $w_k w_l = w_{k+l}$, the exponential and the logarithm in (23) cancel each other out. Hence within $\mathcal{A}^{\text{reduced}}$,

$$Z(K) = A^{-1}(K)(e^x).$$
(24) eq:ZisA

eq:AtoZ

Remark 3.28. In [HKS] K. Habiro, T. Kanenobu, and A. Shima show that all coefficients of the Alexander polynomial are finite type invariants of w-knots, and in [HS] K. Habiro and A. Shima show that all finite type invariants of w-knots are polynomials in the coefficients of the Alexander polynomial. Thus Theorem 3.27 is merely an "explicit form" of these earlier results.

²¹In fact, Conjecture 3.26 probably follows from the work below relating A(K) and Z(K) from the known fact that the weight system of the Alexander polynomial is supported on wheels [Vai, Ch], and from some minor further work to fix the normalizations. But this proof would be so indirect and ugly I would rather disown it.

anderProof

thm:Alexander

thm:Alexander

3.8. **Proof of Theorem 3.27.** We start with a sketch. The proof of Theorem 3.27 can be divided in three parts: differentiation, bulk management, and computation.

Differentiation. Both sides of our goal, Equation (23), are exponential in nature. When seeking to show an equality of exponentials it is often beneficial to compare their derivatives²². In our case the useful "derivatives" to use are the "Euler operator" E ("multiply every term by its degree", an analogue of $f \mapsto xf'$, defined in Section 3.8.1), and the "normalized Euler operator" $Z \mapsto \tilde{E}Z := Z^{-1}EZ$, which is a variant of the logarithmic derivative $f \mapsto$ $x(\log f)' = xf'/f$. Since \tilde{E} is one to one (Section 3.8.1) and since we know how to apply \tilde{E} to the right hand side of Equation (23) (Section 3.8.1), it is enough to show that with $B := T(\exp(-xS) - I)$ and suppressing the fixed w-knot K from the notation,

$$EZ = Z \cdot \left(sl_L D_L + sl_R D_R - w \left[x \operatorname{tr} \left((I - B)^{-1} T S \exp(-xS) \right) \right] \right) \qquad \text{in } \mathcal{A}^w.$$
(25)

Bulk Management. Next we seek to understand the left hand side of (25). Z is made up of "quantities in bulk": arrows that come in exponential "reservoirs". As it turns out, EZ is made up of the same bulk quantities, but also allowing for a single non-bulk "red excitation" (compare with $Ee^x = x \cdot e^x$; the "bulk" e^x remains, and single "excited red" x gets created). We wish manipulate and simplify that red excitation. This is best done by introducing a certain module, IAM_K , the "Infinitesimal Alexander Module" of K (see Section 3.8.2). The elements of IAM_K can be thought of as names for "bulk objects with a red excitation", and hence there is an "interpretation map" $\iota : IAM_K \to \mathcal{A}^w$, which maps every "name" into the object it represents. There are four special elements in IAM_K : an element λ , which is the name of EZ (that is, $\iota(\lambda) = EZ$), two elements δ_L and δ_R which are the names of $D_L \cdot Z$ and $D_R \cdot Z$ (so $\iota(\delta_{L,R}) = D_{L,R} \cdot Z$), and an element ω_1 which is the name of a "detached" 1-wheel that is appended to Z. The latter can take a coefficient which is a power of x, with $\iota(x^k\omega_1) = w(x^{k+1}) \cdot Z = (Z \text{ times a } (k+1)\text{-wheel})$. Thus it is enough to show that in IAM_K ,

$$\lambda = sl_L\delta_L + sl_R\delta_R - \operatorname{tr}\left((I-B)^{-1}TSX^{-S}\right)\omega_1, \quad \text{with} \quad X = e^x.$$

$$(26)$$

Indeed, applying ι to both sides of the above equation, we get Equation (25) back again. **Computation.** Last, we show in Section 3.8.3 that (26) holds true. This is a computation that happens entirely in IAM_K and does not mention finite type invariants, expansions or arrow diagrams in any way.

bsec:Euler

3.8.1. The Euler Operator. Let A be a completed graded algebra with unit, in which all degrees are ≥ 0 . Define a continuous linear operator $E: A \to A$ by setting $Ea = (\deg a)a$ for homogeneous $a \in A$. In the case $A = \mathbb{Q}[x]$, we have Ef = xf', the standard "Euler operator", and hence we adopt this name for E in general.

We say that $Z \in A$ is a "perturbation of the identity" if its degree 0 piece is 1. Such a Z is always invertible. For such a Z, set $\tilde{E}Z := Z^{-1} \cdot EZ$, and call the thus (partially) defined operator $\tilde{E} : A \to A$ the "normalized Euler operator". From this point on when we write $\tilde{E}Z$ for some $Z \in A$, we automatically assume that Z is a perturbation of the identity or that it is trivial to show that Z is a perturbation of the identity. Note that for $f \in \mathbb{Q}[x]$, we have $\tilde{E}f = x(\log f)'$, so \tilde{E} is a variant of the logarithmic derivative.

Claim 3.29. \tilde{E} is one to one.

eq:EofAtoZ

) |eq:Goa

²²Thanks, Dylan.

Proof. Assume $Z_1 \neq Z_2$ and let d be the smallest degree in which they differ. Then d > 0 and in degree d the difference $\tilde{E}Z_1 - \tilde{E}Z_2$ is d times the difference $Z_1 - Z_2$, and hence $\tilde{E}Z_1 \neq \tilde{E}Z_2$.

Thus in order to prove our goal, Equation (23), it is enough to compute \tilde{E} of both sides and to show the equality then. We start with the right hand side of (23); but first, we need some simple properties of E and \tilde{E} . The proofs of these properties are routine and hence they are omitted.

Proposition 3.30. The following hold true:

- (1) E is a derivation: E(fg) = (Ef)g + f(Eg).
- (2) If Z_1 commutes with Z_2 , then $\tilde{E}(Z_1Z_2) = \tilde{E}Z_1 + \tilde{E}Z_2$.
- (3) If z commutes with Ez, then $Ee^z = e^z(Ez)$ and $\tilde{E}e^z = Ez$.
- (4) If $w: A \to A$ is a morphism of graded algebras, then it commutes with E and E. \Box

Let us denote the right hand side of (23) by $Z_1(K)$. Then by the above proposition, remembering (Theorem 3.16) that \mathcal{A}^w is commutative and that deg $D_L = \deg D_R = 1$, we have

$$\tilde{E}Z_1(K) = sl_L D_L + sl_R D_R - w(E\log A(K)(e^x)) = SL - w\left(x\frac{d}{dx}\log A(K)(e^x)\right),$$

with $SL := sl_L D_L + sl_R D_R$. The rest is an exercise in matrices and differentiation. A(K) is a determinant (22), and in general, $\frac{d}{dx} \log \det(M) = \operatorname{tr} \left(M^{-1} \frac{d}{dx}M\right)$. So with $B = T(e^{-xS} - I)$ (so M = I - B), we have

$$\tilde{E}Z_1(K) = SL + w\left(x\operatorname{tr}\left((I-B)^{-1}\frac{d}{dx}B\right)\right) = SL - w\left(x\operatorname{tr}\left((I-B)^{-1}TSe^{-xS}\right)\right),$$

remised in Equation (25)

as promised in Equation (25).

sec:IAM

3.8.2. The Infinitesimal Alexander Module. Let K be a w-knot diagram. The Infinitesimal Alexander Module IAM_K of K is a certain module made from a certain space IAM_K^0 of pictures "annotating" K with "red excitations" modulo some pictorial relations that indicate how the red excitations can be moved around. The space IAM_K^0 in itself is made of three pieces, or "sectors". The "A sector" in which the excitations are red arrows, the "Y sector" in which the excitations are "red hairy Y-diagrams", and a rank 1 "W sector" for "red hairy wheels". There is an "interpretation map" $\iota : IAM_K^0 \to \mathcal{A}^w$ which descends to a well defined (and homonymous) $\iota : IAM_K \to \mathcal{A}^w$. Finally, there are some special elements λ , δ_L , and δ_R that live in the A sector of IAM_K^0 and ω_1 that lives in the W sector.

In principle, the description of IAM_K^0 and of IAM_K can be given independently of the interpretation map ι , and there are some good questions to ask about IAM_K (and the special elements in it) that are completely independent of the interpretation of the elements of IAM_K as "perturbed bulk quantities" within \mathcal{A}^w . Yet IAM_K is a complicated object and I fear its definition will appear completely artificial without its interpretation. Hence below the two definitions will be woven together.

 IAM_K and $\iota_{\text{frem}:GD}$ equally well be described in terms of K or in terms of the Gauss diagram of K (Remark 3.4). For pictorial simplicity, we choose to use the latter; so let G = G(K) be the Gauss diagram of K. It is best to read the following definition while at the same time studying Figure 15.

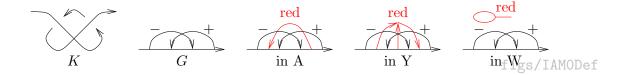


Figure 15. A sample w-knot K, it's Gauss diagram G, and one generator from each of the A, Y, and W sectors of IAM_K^0 . Red parts are marked with the word "red".

Definition 3.31. Let R be the ring $\mathbb{Z}[X, X^{-1}]$ of Laurent polynomials in X, and let R_1 be the subring of polynomials that vanish at X = 1 (i.e., whose sum of coefficients is 0)²³. Let IAM_K^0 be the direct sum of the following three modules (which for the purpose of taking the direct sum, are all regarded as \mathbb{Z} -modules):

- (1) The "A sector" is the free Z-module generated by all diagrams made from G by the addition of a single unmarked "red excitation" arrow, whose endpoints are on the skeleton of G and are distinct from each other and from all other endpoints of arrows in G. Such diagrams are considered combinatorially so two are equivalent iff they differ only by an orientation preserving diffeomorphism of the skeleton. Let us count: if K has n crossings, then G has n arrows and the skeleton of G get subdivided into m := 2n + 1 arcs. An A sector diagram is specified by the choice of an arc for the tail of the red arrow and an arc for the head (m^2 choices), except if the head and the tail fall within the same arc, their relative ordering has to be specified as well (m further choices). So the rank of the A sector over Z is m(m + 1).
- (2) The "Y sector" is the free R_1 -module generated by all diagrams made from G by the addition of a single "red excitation" Y-shape single-vertex graph, with two incoming edges ("tails") and one outgoing ("head"), modulo anti-symmetry for the two incoming edges (again, considered combinatorially). Counting is more elaborate: when the three edges of the Y end in distinct arcs in the skeleton of G, we have $\frac{1}{2}m(m-1)(m-2)$ possibilities ($\frac{1}{2}$ for the antisymmetry). When the two tails of the Y lie on the same arc, we get 0 by anti-symmetry. The remaining possibility is to have the head and one tail on one arc (order matters!) and the other tail on another, at 2m(m-1) possibilities. So the rank of the Y sector over R_1 is $m(m-1)(\frac{1}{2}m+1)$.
- (3) The "W sector" is the rank 1 free *R*-module with a single generator w_1 . It is not necessary for w_1 to have a pictorial representation, yet one, involving a single "red" 1-wheel, is shown in Figure 15.
- **Definition 3.32.** The "interpretation map" $\iota : IAM_K^0 \to \mathcal{A}^w$ is defined by sending the arrows (marked + or -) of a diagram in IAM_K^0 to $e^{\pm a}$ -exponential reservoirs of arrows, as in the definition of Z (see Remark 3.12). In addition, the red excitations of diagrams in IAM_K^0 are interpreted as follows:
 - (1) In the A sector, the red arrow is simply mapped to itself, with the colour red suppressed.
 - (2) In the Y sector diagrams have red Y's and coefficients $f \in R_1$. Substitute $X = e^x$ in f, expand in powers of x, and interpret $x^k Y$ as a "hairy Y with k 1 hairs" as in

fig:IAMODe

 $^{^{23}}R_1$ is only very lightly needed, and only within Definition 3.32. In particular, all that we say about IAM_K that does not concern the interpretation map ι is equally valid with R replacing R_1 .

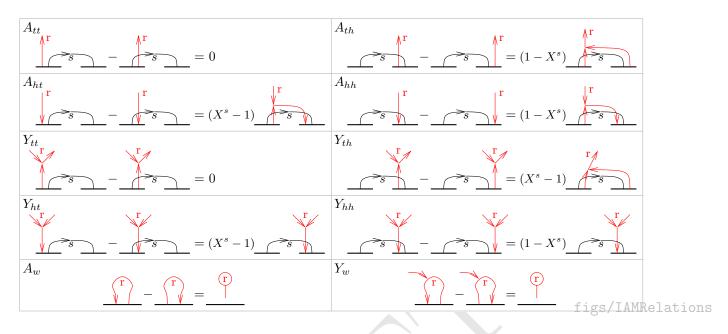


Figure 16. The relations \mathcal{R} making IAM_K .

fig:IAMRe

Exercise 3.21. Note that f(1) = 0, so only positive powers of x occur, so we never need to worry about "Y's with -1 hairs". This is the only point where the condition $f \in R_1$ (as opposed to $f \in R$) is needed.

(3) In the W sector treat the coefficients as above, but interpret $x_{[ax:hall}^k w_1$ as a detached w_{k+1} . I.e., as a detached wheel with k + 1 spokes, as in Exercise 3.21.

As stated above, IAM_K^0 is the quotient of IAM_K by some set of relations. The best way to think of this set of relations is as "everything that's obviously annihilated by ι ". Here's the same thing, in a more formal language:

Definition 3.33. Let $IAM_K := IAM_K^0/\mathcal{R}$, where \mathcal{R} is the set of relations depicted in Figure 16. The top 8 relations are about moving a leg of the red excitation across an arrow head or an arrow tail in G. Since the red excitation may be either an arrow (A) or a Y, its leg in motion may be either a tail or a head, and it may be moving either past a tail or past a head, there are 8 relations of that type. The last two relations indicate the "price" (always a red w_1), of commuting a red head across a red tail. As per custom, in each case only the changing part of the diagrams involved is shown. Further, the red excitations are marked with the letter "r" and the sign of an arrow in G is marked s; so always $s \in \{\pm 1\}$.

Proposition 3.34. The interpretation map ι indeed annihilates all the relations in \mathcal{R} .

Proof. ιA_{tt} and ιY_{tt} follow immediately from "Tails Commute". The formal identity $e^{\operatorname{ad} b}(a) = e^{b}ae^{-b}$ implies $e^{\operatorname{ad} b}(a)e^{b} = e^{b}a$ and hence $ae^{b} - e^{b}a = (1 - e^{\operatorname{ad} b})(a)e^{b}$. With a interpreted as "red head", b as "black head", and $\operatorname{ad} b$ as "hair" (justified by the ι -meaning of hair and by the \overrightarrow{STU}_{1} relation, Figure [11], the last equality becomes a proof of ιY_{hh} . Further pushing that same equality, we get $ae^{b} - e^{b}a = \frac{1 - e^{\operatorname{ad} b}}{\operatorname{ad} b}([b, a])$, where $\frac{1 - e^{\operatorname{ad} b}}{\operatorname{ad} b}$ is first interpreted as a power series $\frac{1 - e^{y}}{y}$ involving only non-negative powers of y, and then the substitution $y = \operatorname{ad} b$ is made. But that's ιA_{hh} , when one remembers that ι on the Y

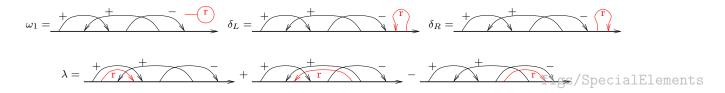


fig:Specia

Figure 17. The special elements ω_1 , δ_L , δ_R , and λ in IAM_G , for a sample 3-arrow Gauss diagram G.

sector automatically contains a single " $\frac{1}{\text{hair}}$ " factor. Similar arguments, though using \overline{STU}_2 instead of \overrightarrow{STU}_1 , prove that Y_{ht} , Y_{th} , A_{ht} , and A_{th} are all in ker ι . Finally, ιA_w and ιY_w are direct consequences of \overrightarrow{STU}_2 . In fact, ιA_w was encountered once before, as the relation $D_L - D_R = w_1$ of Theorem 3.16.

Finally, we come to the special elements λ , δ_L , δ_R and ω_1 .

Definition 3.35. Within IAM_G , let ω_1 be, as before, the generator of the W sector. Let δ_L and δ_R be "short" red arrows, as on the left hand side of the A_w relation (exercise: modulo \mathcal{R} , this is independent of the placement of these short arrows within G). Finally, let λ be the signed sum of exciting each of the (black) arrows in G in turn. The picture says all, and it is Figure 17.

Proposition 3.36. In $\mathcal{A}^w(\uparrow)$, the special elements of IAM_G are interpreted as follows: $\iota(\omega_1) = Zw_1, \, \iota(\delta_{L,R}) = ZD_{L,R,\text{EoIADO2}}$ and most interesting, $\iota(\lambda) = EZ$. Therefore, Equation (26) (if true) implies Equation (25) and hence it implies our goal, Theorem 3.27.

Proof. For the proof of this proposition, the only thing that isn't done yet and isn't trivial is the assertion $\iota(\lambda) = EZ$. But this assertion is a consequence of $Ee^{\pm a} = \pm ae^{\pm a}$ and of a Leibnitz law for the derivation E, appropriately generalized to a context where Z can be thought of as a "product" of "arrow reservoirs". The details are left to the reader.

3.8.3. The Computation of λ . Naturally, our next task is to prove Equation (26). This is done entirely algebraically within the finite rank module IAM_G . To read this section one need not know about $\mathcal{A}^w(\uparrow)$, or ι , or Z, but we do need to lay out some notation. Start by marking the arrows of G with a_1 through a_n in some order.

Let ϵ stand for the informal yet useful quantity "a little". Let λ_{ij} denote the difference $\lambda'_{ij} - \lambda''_{ij}$ of red excitations in the A sector of IAM_G , where λ'_{ij} is the diagram with a red arrow whose tail is ϵ to the right of the left end of a_i and whose head is $\frac{1}{2}\epsilon$ away from head of a_j in the direction of the tail of a_j , and where λ''_{ij} has a red arrow whose tail is ϵ to the left of the right end of a_i and whose head is as before, $\frac{1}{2}\epsilon$ away from head of a_j in the direction of the tail of a_i . Let $\Lambda = (\lambda_{ij})$ be the matrix whose entries are the λ_{ij} 's, as shown in Figure 18.

Similarly, let y_{ij} denote the element in the Y sector of IAM_G whose red Y has its head $\frac{1}{2}\epsilon$ away from head of a_j in the direction of the tail of a_j , its right tail (as seen from the head) ϵ to the left of the right end of a_i and its left tail ϵ to the right of the left end of a_i . Let $Y = (y_{ij})$ be the matrix whose entries are the y_{ij} 's, as shown in Figure 18.

Proposition 3.37. With S and T as in Definition $\frac{\text{def:STA}}{3.24}$, and with $B = T(X^{-S} - I)$ and λ and SL as above, the following identities between elements of IAM_G and matrices with

puteLambda

MStructure

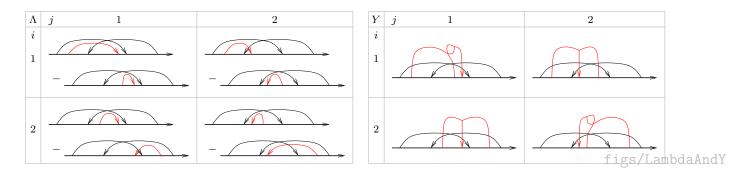


Figure 18. The matrices Λ and Y for a sample 2-arrow Gauss diagram (the signs on a_1 and a_2 are suppressed, and so are the r marks). The twists in y_{11} and y_{22} may be replaced by minus signs.

entries in IAM_G hold true:

$$\lambda - SL = \operatorname{tr} S\Lambda \tag{27}$$

$$\Lambda = -BY - TX^{-S}w_1 \tag{28}$$

$$Y = BY + TX^{-S}w_1 \tag{29}$$

Proof of Equation (26) given Proposition 3.37. The last of the equalities above implies that $Y = (I - B)^{-1}TX^{-S}w_1$. Thus

$$\lambda - SL = \operatorname{tr} S\Lambda = -\operatorname{tr} S(BY + TX^{-S}w_1) = -\operatorname{tr} S(B(I-B)^{-1}TX^{-S} + TX^{-S})w_1$$
$$= -\operatorname{tr} \left((I-B)^{-1}TSX^{-S} \right) w_1.$$

This is exactly Equation (26) Proof of Proposition 3.37. Equation (27) is trivial. The proofs of Equations (28) and (29) both have the same simple cores, that have to be supplamented by highly unpleasant tracking of signs and conventions and powers of X. Let us start from the cores.

To prove Equation (28) we wish to "compute" $\lambda_{ik} = \lambda'_{ik} - \lambda''_{ik}$. As λ'_{ik} and λ''_{ik} have their heads in the same place, we can compute their difference by gradually sliding the tail of λ'_{ik} from its original position near the left end of a_i towards the right end of a_i , where it would be cancelled by λ_{ik}'' . As the tail slides we pick up a y_{ik} term each time it crosses a head of an a_j (relation A_{th}), we pick up a vanishing term each time it crosses a tail (relation A_{tt}), and we pick up a w_1 term if the tail needs to cross over its own head (relation A_w). Ignoring signs and $(X^{\pm 1} - 1)$ factors, the sum of the y_{ik} -terms should be proportional to TY, for indeed, the matrix T has non-zero entries precisely when the head of an a_i falls within the span of an a_i . Unignoring these signs and factors, we get -BY (recall that $B = T(X^{-S} - I)$ is just T with added $(X^{\pm 1} - 1)$ factors). Similarly, a w_1 term arises in this process when a tail has to cross over its own head, that is, when the head of a_k is within the span of a_i . Thus the w_1 term should be proportional to Tw_1 , and we claim it is $-TX^{-S}w_1$.

The core of the proof of Equation (29) is more or less the same. We wish to "compute" y_{ik} by sliding its left leg, starting near the left end of a_i , towards its right leg, which is stationary near the right end of a_i . When the two legs come together, we get 0 because of the anti-symmetry of Y excitations. Along the way we pick up further Y terms from the fig:Lambda

 Y_{th} relations, and sometimes a w_1 term from the Y_w relation. When all signs and $(X^{\pm 1} - 1)$ factors are accounted for, we get Equation (29).

I leave it to the reader to complete the details in the above proofs. It is a major headache, and I would not have trusted myself had I not written a computer program to manipulate quantities in IAM_G by a brute force application of the relations in \mathcal{R} . Everything checks; see [BN0, "The Infinitesimal Alexander Module"]. \square

This concludes the proof of Theorem 3.27.

Remark 3.38. I chose the name "Infinitesimal Alexander Module" as in my mind there is some similarity between IAM_K and the "Alexander Module" of K. Yet beyond the above, I did not embark on any serious study of IAM_K . In particular, I do not know if IAM_K in itself is an invariant of K (though I suspect it wouldn't be hard to show that it is), I do not know if IAM_K contains any further information beyond SL and the Alexander polynomial, and I do not know if there is any formal relationship between IAM_K and the Alexander module of K.

Remark 3.39. The logarithmic derivative of the Alexander polynomial also appears in Lescop's Les1, Les2. I don't know if its appearances there are related to its appearance here.

48

3.9. Some Further Comments.

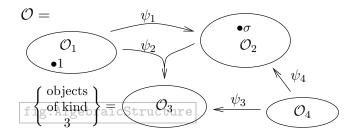
3.9.1. Round w-Knots.

Exercise 3.40. Go over Sections 3.1-3.7 and figure out how everything gets modified in the case of round w-knots. The key points are: there is only one self-linking number, $D_L = D_R$ so $w_1 = 0$ but otherwise \mathcal{A}^w is unchanged, finite type invariants make sense just the same and an expansion can be given using the same formula, there is a "Jacobi diagram" picture with a round skeleton, the target space of $\mathcal{T}_{\mathfrak{g}}^w$ becomes the co-invariants $\mathcal{U}(I\mathfrak{g})/(uv = vu)$ of $\mathcal{U}(I\mathfrak{g})$, and it remains injective in general, and the relationship with the Alexander polynomial holds with minor modifications.

3.9.2. The Relationship with u-Knots. MORE.



Figure 19. An algebraic structure O with 4 kinds of objects and one binary, 3 unary and two 0-nary operations (the constants 1 and σ).



c:Projectivization

4. Algebraic Structures, Projectivizations, Expansions, Circuit Algebras

Section Summary. In this section we define the "projectivization" (see 4.2) of an arbitrary algebraic structure (4.1) and introduce the notions of "expansions" and "homomorphic expansions" (4.3) for such projectivizations. Everything is so general that practically anything is an example. The baby-example of quandles is built in into the section; the braid groups and w-braid groups appeared already in Section 2, yet our main goal is to set the language for the examples of w-tangles and w-tangled graphs, which appear later in this paper. Both of these examples are types of "circuit algebras", and hence we end this section with a general discussion of circuit algebras (see 4.4).

4.1. Algebraic Structures. An "algebraic structure" \mathcal{O} is some collection (\mathcal{O}_{α}) of sets of objects of different kinds, where the subscript α denotes the "kind" of the objects in \mathcal{O}_{α} , along with some collection of "operations" ψ_{β} , where each ψ_{β} is an arbitrary map with domain some product $\mathcal{O}_{\alpha_1} \times \cdots \times \mathcal{O}_{\alpha_k}$ of sets of objects, and range a single set \mathcal{O}_{α_0} (so operations may be unary or binary or multinary, but they always return a value of some fixed kind). We also allow some named "constants" within some \mathcal{O}_{α} 's (or equivalently, allow some 0-nary operations).²⁴ The operations may or may not be subject to axioms — an "axiom" is an identity asserting that some composition of operations is equal to some other composition of operations. Figure 19 illustrates the general notion of an algebraic structure. Here are a few specific

Figure 19 illustrates the general notion of an algebraic structure. Here are a few specific examples:

- Groups: one kind of objects, one binary "multiplication", one unary "inverse", one constant "the identity", and some axioms.
- Group homomorphisms: Two kinds of objects, one for each group. 7 operations 3 for each of the two groups and the homomorphism itself, going between the two groups. Many axioms.
- A group acting on a set, a group extension, a split group extension and many other examples from group theory.
- A quandle. It is worthwhile to quote the abstract of the paper that introduced the definition (Joyce, [Joy]):

The two operations of conjugation in a group, $x \triangleright y = y^{-1}xy$ and $x \triangleright^{-1} y = yxy^{-1}$ satisfy certain identities. A set with two operations satisfying these identities is called a quandle. The Wirtinger presentation of the knot group

Structures

neralities

²⁴One may alternatively define "algebraic structures" using the theory of "multicategories" [Lei]. Using this language, an algebraic structure is simply a functor from some "structure" multicategory C into the multicategory **Set** (or into **Vect**, if all O_i are vector spaces and all operations are multilinear). A "morphism" between two algebraic structures over the same multicategory C is a natural transformation between the two functors representing those structures.

involves only relations of the form $y^{-1}xy = z$ and so may be construed as presenting a quandle rather than a group. This quandle, called the knot quandle, is not only an invariant of the knot, but in fact a classifying invariant of the knot

- Also see Definition 4.2.
 Planar algebras as in [Jon] and circuit algebras as in Section 4.4.
 Planar algebras as in [Jon] and circuit algebras as in Section 4.4.
- The algebra of knotted trivalent graphs as in BN8, Dal.
- Let $\varsigma : B \to S$ be an arbitrary homomorphism of groups (though our notation suggests what we have in mind -B may well be braids, and S may well be permutations). We can consider an algebraic structure \mathcal{O} whose kinds are the elements of S, for which the objects of kind $s \in S$ are the elements of $\mathcal{O}_s := \varsigma^{-1}(s)$, and with the product in B defining operations $\mathcal{O}_{s_1} \times \mathcal{O}_{s_2} \to \mathcal{O}_{s_1 s_2}$.
- Clearly, many more examples appear throughout mathematics.

tivization

4.2. **Projectivization.** Any algebraic structure \mathcal{O} has a projectivization. First extend \mathcal{O} to allow formal linear combinations of objects of the same kind (extending the operations in a linear or multi-linear manner), then let \mathcal{I} , the "augmentation ideal", be the sub-structure made out of all such combinations in which the sum of coefficients is 0, then let \mathcal{I}^m be the set of all outputs of algebraic expressions (that is, arbitrary compositions of the operations in \mathcal{O}) that have at least m inputs in \mathcal{I} (and possibly, further inputs in \mathcal{O}), and finally, set

$$\operatorname{proj} \mathcal{O} := \bigoplus_{m \ge 0} \mathcal{I}^m / \mathcal{I}^{m+1}.$$
(30) eq:pr

Clearly, with the operation inherited from \mathcal{O} , the projectivization proj \mathcal{O} is again algebraic structure with the same multi-graph of spaces and operations, but with new objects and with new operations that may or may not satisfy the axioms satisfied by the operations of \mathcal{O} . The main new feature in proj \mathcal{O} is that it is a "graded" structure; we denote the degree m piece $\mathcal{I}^m/\mathcal{I}^{m+1}$ of proj \mathcal{O} by $\operatorname{proj}_m \mathcal{O}$.

I believe that many of the most interesting graded structures that appear in mathematics are the result of this construction, and that many of the interesting graded equations that appear in mathematics arise when one tries to find "expansions", or "universal finite type invariants", which are also morphisms²⁵ $Z : \mathcal{O} \to \text{proj} \mathcal{O}$ (see Section 4.3) or when one studies "automorphisms" of such expansions²⁶ Indeed, the paper you are reading now is really the study of the projectivizations of various algebraic structures associated with w-knotted objects. I would like to believe that much of the theory of quantum groups (at "generic" \hbar) will eventually be shown to be a study of the projectivizations of various algebraic structures associated with v-knotted objects.

Thus I believe that the operation described in Equation (30) is truly fundamental and therefore worthy of a catchy name. So why "projectivization"? Well, it reminds me of graded spaces, but really, that's all. I simply found no better name. I'm open to suggestions.

MORE: Q&A - So why not gr?

Let us end this section with two examples.

Proposition 4.1. If G is a group, $\operatorname{proj} G$ is a graded associative algebra with unit.

Definition 4.2. A quandle is a set Q with a binary operation $\uparrow : Q \times Q \rightarrow Q$ satisfying the following axioms:

- (1) $\forall x \in Q, x \uparrow x = x.$
- (2) For any fixed $y \in Q$, the map $x \mapsto x \uparrow y$ is invertible²⁷.
- (3) Self-distributivity: $\forall x, y, x \in Q, (x \uparrow y) \uparrow z = (x \uparrow z) \uparrow (y \uparrow z).$

We say that a quandle Q has a unit, or is unital, if there is a distiguished element $1 \in Q$ satisfying the further axiom:

ef:quandle

foot:upinv

²⁵Indeed, if \mathcal{O} is finitely presented then finding such a morphism $Z : \mathcal{O} \to \operatorname{proj} \mathcal{O}$ amounts to finding its values on the generators of \mathcal{O} , subject to the relations of \mathcal{O} . Thus it is equivalent to solving a system of equations written in some graded spaces.

²⁶The Drinfel'd graded Grothendieck-Teichmuller group GRT is an example of such an automorphism group. See [Dr3, BN6].

²⁷This can alternatively be stated as "there exists a second binary operation \uparrow^{-1} so that $\forall x, x = (x\uparrow y)\uparrow^{-1}y = (x\uparrow^{-1}y)\uparrow y$ ", so this axiom can still be phrased within the language of "algebraic structures". Yet note that below we do not use this axiom at all.

(4) $\forall x \in Q, x \uparrow 1 = x \text{ and } 1 \uparrow x = 1.$

If G is a group, it is also a (unital) quandle by setting $x \uparrow y := y^{-1}xy$, yet there are many quandles that do not arise from groups in this way.

Proposition 4.3. If Q is a unital quandle, $\operatorname{proj}_0 Q$ is one-dimensional and $\operatorname{proj}_{>0} Q$ is a graded Lie algebra generated by $\operatorname{proj}_1 Q$.

Proof. For any algebraic structure A with just one kind of objects, $\operatorname{proj}_0 A$ is onedimensional, generated by the equivalence class [x] of any single object x. In particular, $\operatorname{proj}_0 Q$ is one-dimensional and generated by [1]. Let $\mathcal{I} \subset \mathbb{Q}Q$ be the augmentation ideal of Q. For any $x \in Q$ set $\bar{x} := x - 1 \in \mathcal{I}$. Then \mathcal{I} is generated by the \bar{x} 's, and therefore \mathcal{I}^m is generated by expressions involving the operation \uparrow applied to some m elements of $\bar{Q} := \{\bar{x} : x \in Q\}$ and possibly some further elements $y_i \in Q$. When regarded in $\mathcal{I}^m/\mathcal{I}^{m+1}$, any y_i is such a generating expression can be replaced by 1, for the difference would be the same expression with y_i replaced by \bar{y}_i , and this is now a member of \mathcal{I}^{m+1} . But for any element $z \in \mathcal{I}$ we have $z \uparrow 1 = z$ and $1 \uparrow z = 0$, so all the 1's can be eliminated from the expressions generating \mathcal{I}^m . Thus $\operatorname{proj}_{>0}Q$ is generated by \bar{Q} and hence by $\operatorname{proj}_1 Q$.

Let $\Delta : \mathbb{Q}Q \to \mathbb{Q}Q \otimes \mathbb{Q}Q$ be the linear extension of the operation $x \mapsto x \otimes x$ defined on $x \in Q$, and extend \uparrow to a binary operator $\uparrow_2 : (\mathbb{Q}Q \otimes \mathbb{Q}Q) \otimes (\mathbb{Q}Q \otimes \mathbb{Q}Q) \to \mathbb{Q}Q \otimes \mathbb{Q}Q$ by using \uparrow twice, to pair the first and third tensor factors and then to pair the second and the fourth tensor factors. With this language in place, the self-distributivity axiom becomes the following *linear* statement, which holds for every $x, y, z \in \mathbb{Q}Q$:

$$(x\uparrow y)\uparrow z = \uparrow \circ \uparrow_2 (x \otimes y \otimes \Delta z).$$
(31)

Clearly, we need to understand Δ better. By direct computation, if $x \in Q$ then $\Delta \bar{x} = \bar{x} \otimes 1 + 1 \otimes \bar{x} + \bar{x} \otimes \bar{x}$. We claim that in general, if z is a generating expression of \mathcal{I}^m (that is, a formula made of m elements of \bar{Q} and m-1 applications of \uparrow), then

$$\Delta z = z \otimes 1 + 1 \otimes z + \sum z'_i \otimes z''_i, \quad \text{with} \quad \sum z'_i \otimes z''_i \in \sum_{\substack{m'+m''=m+1, \\ m',m''>0}} \mathcal{I}^{m'} \otimes \mathcal{I}^{m''}. \quad (32) \quad \text{eq:Quand}$$

Indeed, for the generators of \mathcal{I}^1 this had just been shown, and if $z = z_1 \uparrow z_2$ is a generator of \mathcal{I}^m , with z_1 and z_2 generators of \mathcal{I}^{m_1} and \mathcal{I}^{m_2} with $1 \leq m_1, m_2 < m$ and $m_1 + m_2 = m$, then (using $w \uparrow 1 = w$ and $1 \uparrow w = 0$ for $w \in \mathcal{I}$),

$$\begin{aligned} \Delta z &= \Delta(z_1 \uparrow z_2) = (\Delta z_1) \uparrow_2(\Delta z_2) \\ &= (z_1 \otimes 1 + 1 \otimes z_1 + \sum_{ij} z'_{ij} \otimes z''_{ij}) \uparrow_2(z_2 \otimes 1 + 1 \otimes z_2 + \sum_{ij} z'_{2k} \otimes z''_{2k}) \\ &= (z_1 \uparrow z_2) \otimes 1 + 1 \otimes (z_1 \uparrow z_2) \\ &+ \sum_j \left((z'_{1j} \uparrow z_2) \otimes z''_{1j} + z'_{1j} \otimes (z''_{1j} \uparrow z_2) + \sum_k (z'_{1j} \uparrow z'_{2k}) \otimes (z''_{1j} \uparrow z''_{2k}) \right), \end{aligned}$$

and it is easy to see that the last line agrees with (32).

We can now combine Equations (31) and (32) to get that for any $x, y, z \in \mathbb{Q}Q$,

$$(x\uparrow y)\uparrow z = (x\uparrow z)\uparrow y + x\uparrow (y\uparrow z) + \sum_{53} (x\uparrow z'_i)\uparrow (y\uparrow z''_i).$$

eq:LinSelf

If $x \in \mathcal{I}^{m_1}$, $y \in \mathcal{I}^{m_2}$, and $z \in \mathcal{I}^{m_3}$, then by (32) the last term above is in $\mathcal{I}^{m_1+m_2+m_3+1}$, and so the above identity becomes the Jacobi identity $(x\uparrow y)\uparrow z = (x\uparrow z)\uparrow y + x\uparrow(y\uparrow z)$ in $\operatorname{proj}_{m_1+m_2+m_3}Q$.

MORE. It remains to show that within $\text{proj}_{>0}Q$, the operation \uparrow is anti-symmetric.

Exercise 4.4. Verify that in the above proof axiom (2) of Definition 4.2 was not used. Verify also that if this axiom is introduced as in footnote 27 using a second operation \uparrow^{-1} (thus enlarging the set of algebraic expressions that we need to consider as in MORE), Proposition 4.3 remains true.

Expansions

4.3. Expansions and Homomorphic Expansions. We start with the definition. Given an algebraic structure \mathcal{O} let fil \mathcal{O} denote the filtered structure of linear combinations of objects in \mathcal{O} (respecting kinds), filtered by the powers (\mathcal{I}^m) of the augmentation ideal \mathcal{I} . Recall also that any graded space $G = \bigoplus_m G_m$ is automatically filtered, by $(\bigoplus_{n\geq m} G_n)_{m=0}^{\infty}$.

Definition 4.5. An "expansion" Z for \mathcal{O} is a map $Z : \mathcal{O} \to \operatorname{proj} \mathcal{O}$ that preserves the kinds of objects and whose linear extention (also called Z) to fil \mathcal{O} respects the filtration of both sides, and for which (gr Z) : (gr fil $\mathcal{O} = \operatorname{proj} \mathcal{O}) \to (\operatorname{gr} \operatorname{proj} \mathcal{O} = \operatorname{proj} \mathcal{O})$ is the identity map of $\operatorname{proj} \mathcal{O}$.

In practical terms, this is equivalent to saying that Z is a map $\mathcal{O} \to \operatorname{proj} \mathcal{O}$ whose restriction to \mathcal{I}^m vanishes in degrees less than m (in $\operatorname{proj} \mathcal{O}$) and whose degree m piece is the projection $\mathcal{I}^m \to \mathcal{I}^m / \mathcal{I}^{m+1}$.

We come now to what is perhaps the most crucial definition in this paper.

Definition 4.6. A "homomorphic expansion" is an expansion which also commutes with all the algebraic operations defined on the algebraic structure \mathcal{O} .

Why Bother with Homomorphic Expansions? Primarily, for two reasons:

- Often times proj \mathcal{O} is simpler to work with than \mathcal{O} ; for one, it is graded and so it allows for finite "degree by degree" computations, whereas often times, such as in many topological examples, anything in \mathcal{O} is inherently infinite. Thus it can be beneficial to translate questions about \mathcal{O} to questions about proj \mathcal{O} . A simplistic example would be, "is some element $a \in \mathcal{O}$ the square (relative to some fixed operation) of an element $b \in \mathcal{O}$?". Well, if Z is a homomorphic expansion and by a finite computation it can be shown that Z(a) is not a square already in degree 7 in proj \mathcal{O} , then we've given a conclusive negative answer to the example question. Some less simplistic and more relevant examples appear in [BN8].
- Often times $\operatorname{proj} \mathcal{O}$ is "finitely presented", meaning that it is generated by some finitely many elements $g_1, \ldots, g_k \in \mathcal{O}$, subject to some relations $R_1 \ldots R_n$ that can be written in terms of g_1, \ldots, g_k and the operations of \mathcal{O} . In this case, finding a homomorphic expansion Z is essentially equivalent to guessing the values of Z on g_1, \ldots, g_k , in such a manner that these values $Z(g_1), \ldots, Z(g_k)$ would satisfy the proj \mathcal{O} versions of the relations $R_1 \ldots R_n$. So finding Z amounts to solving equations in graded spaces. It is often the case (as will be demonstrated in this paper; see also [BN3, BN6]) that these equations are very interesting for their own algebraic sake, and that viewing such equations as arising from an attempt to solve a problem about \mathcal{O} sheds further light on their meaning.

In practice, often times the first difficulty in searching for an expansion (or a homomorphic expansion) $Z: \mathcal{O} \to \operatorname{proj} \mathcal{O}$ is that its would-be target space $\operatorname{proj} \mathcal{O}$ is hard to identify. It is typically easy to make a suggestion \mathcal{A} for what $\operatorname{proj} \mathcal{O}$ could be. It is typically easy to come up with a reasonable generating set \mathcal{D}_m for \mathcal{I}_m^m (keep some knot theoretic examples in mind, or the case of quandles as in Proposition 4.3). It is a bit harder but not exceedingly difficult to discover some relations \mathcal{R} satisfied by the elements of the image of \mathcal{D} in $\mathcal{I}^m/\mathcal{I}^{m+1}$ (4T, $\overline{4T}$, and more in knot theory, the Jacobi relation in Proposition 4.3). Thus we set $\mathcal{A} := \mathcal{D}/\mathcal{R}$; but it is often very hard to be sure that we found everything that ought to go in

Figure 20. The J-K flip flop, a very basic memory cell, is an electronic circuit that can be realized using 9 components — two triple-input "and" gates, two standard "nor" gates, and 5 "junctions" in which 3 wires connect (many engineers would not consider the junctions to be real components, but we do). Note that the "crossing" in the middle of the figure is merely a projection artifact and does not indicate an electrical

connection, and that electronically speaking, we need not specify how this crossing may be implemented in \mathbb{R}^3 . The J-K flip flop has 5 external connections (labeled J, K, CP, Q, and Q') and hence in the circuit algebra of computer parts, it lives in C_5 . In the directed circuit algebra of computer parts it would be in $C_{3,2}$ as it has 3 incoming wires (J, CP, and K) and two outgoing wires (Q and Q').

 \mathcal{R} ; so perhaps our suggestion \mathcal{A} is still too big? Finding 4T, or Jacobi in Proposition 4.3 was actually not *that* easy. Perhaps we missed some further relations that are hiding in proj Q, for example?

The notion of an \mathcal{A} -expansion, defined below, solves two problems are once. Once we find an \mathcal{A} -expansion we know that we've identified proj \mathcal{O} correctly, and we automatically get what we really wanted, a (proj \mathcal{O})-valued expansion.

Definition 4.7. A "candidate projectivization" for an algebraic structure \mathcal{O} is a graded structure \mathcal{A} with the same operations as \mathcal{O} along with a homomorphic surjective graded map $\pi : \mathcal{A} \to \operatorname{proj} \mathcal{O}$. An " \mathcal{A} expansion" is a kind and filtration respecting map $Z_{\mathcal{A}} : \mathcal{O} \to \mathcal{A}$ for which $(\operatorname{gr} Z_{\mathcal{A}}) \circ \pi : \mathcal{A} \to \mathcal{A}$ is the identity. There's no need to define "homomorphic \mathcal{A} -expansions".

Proposition 4.8. If \mathcal{A} is a candidate projectivization of \mathcal{O} and $Z_{\mathcal{A}} : \mathcal{O} \to \mathcal{A}$ is a homomorphic \mathcal{A} -expansion, then $\pi : \mathcal{A} \to \operatorname{proj} \mathcal{O}$ is an isomorphism and $Z := \pi \circ Z_{\mathcal{A}}$ is a homomorphic expansion. (Often in this case, \mathcal{A} is identified with $\operatorname{proj} \mathcal{O}$ and $Z_{\mathcal{A}}$ is identified with Z).

Proof. π is surjective by birth. Since $(\text{gr } Z_{\mathcal{A}}) \circ \pi$ is the identity, π it is also injective and hence it is an isomorphism. The rest is immediate.

MORE: A bit on the general theory of expansions and their indeterminacy, expansions for free groups and free quandles.

4.4. **Circuit Algebras.** "Circuit algebras" are so common and everyday, and they make such a useful language (definitely for the purposes of this paper, but also elsewhere), I find it hard to believe they haven't made it into the standard mathematical vocabulary²⁸. People familiar with planar algebras [Jon] may note that circuit algebras are just the same as planar algebras, except with the planarity requirement dropped from the "connection diagrams" (and all colourings dropped as well). For the rest, I'll start with an image and then move on to the dry definition.

Image 4.9. Electronic circuits are made of "components" that can be wired together in many ways. On a logical level, we only care to know which pin of which component is connected

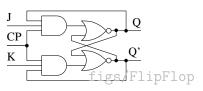




fig:FlipFl



itAlgebras

 $^{^{28}\}mathrm{Or}$ have they, and I've been looking the wrong way?

Figure 21. The circuit algebra product of 4 big black components and 1 small black component carried out using a green wiring diagram, is an even bigger component that has many golden connections (at bottom). When plugged into a yet bigger circuit, the CPU board of a laptop, our circuit functions as 4,294,967,296 binary memory cells.



with which other pin of the same or other component. On a logical level, we don't really need to know how the wires between those pins are embedded in space (see Figures 20 and 21). "Printed Circuit Boards" (PCBs) are operators that make smaller components ("chips") into bigger ones ("circuits") — logically speaking, a PCB is simply a set of "wiring instructions", telling us which pins on which components are made to connect (and again, we never care precisely how the wires are routed provided they reach their intended destinations, and ever since the invention of multi-layered PCBs, all conceivable topologies for wiring are actually realizable). PCBs can be composed (think "plugging a graphics card onto a motherboard"); the result of a composition of PCBs, logically speaking, is simply a larger PCB which takes a larger number of components as inputs and outputs a larger circuit. Finally, it doesn't matter if several PCB are connected together and then the chips are placed on them, or if the chips are placed first and the PCBs are connected later; the resulting overall circuit remains the same.

We start process of drying (formalizing) this image by defining "wiring diagrams", the abstract analogs of printed circuit boards. Let \mathbb{N} denote the set of natural numbers including 0, and for $n \in \mathbb{N}$ let \underline{n} denote some fixed set with n elements, say $\{1, 2, \ldots, n\}$.

Definition 4.10. Let $k, n, n_1, \ldots, n_k \in \mathbb{N}$ be natural numbers. A "wiring diagram" D with inputs $\underline{n_1}, \ldots, \underline{n_k}$ and outputs \underline{n} is an unoriented compact 1-manifold whose boundary is $\underline{n} \amalg \underline{n_1} \amalg \cdots \amalg \underline{n_k}$, regarded up to homeomorphism. In strictly combinatorial terms, it is a pairing of the elements of the set $\underline{n} \amalg \underline{n_1} \amalg \cdots \amalg \underline{n_k}$ along with a single further natural number that counts closed circles. If $D_1; \ldots; D_m$ are wiring diagrams with inputs $\underline{n_{11}}, \ldots, \underline{n_{1k_1}}; \ldots; \underline{n_{m1}}, \ldots, \underline{n_{mk_m}}$ and outputs $\underline{n_1}; \ldots; \underline{n_m}$ and D is a wiring diagram with inputs $\underline{n_1}; \ldots; \underline{n_m}$ and outputs $\underline{n_1}; \ldots; \underline{n_m}$ and D is a wiring diagram with inputs $\underline{n_1}; \ldots; \underline{n_m}$ and outputs \underline{n} , there is an obvious "composition" $D(D_1, \ldots, D_m)$ (obtained by gluing the corresponding 1-manifolds, and also describable in completely combinatorial terms) which is a wiring diagram with inputs $(\underline{n_{ij}})_{1 \leq i \leq k_j, 1 \leq j \leq m}$ and outputs \underline{n} (note that closed circles may be created in $D(D_1, \ldots, D_m)$ even if none existed in D and in $D_1; \ldots; D_m$).

A circuit algebra is an algebraic structure (in the sense of Section 4.2) whose operations are parametrized by wiring diagrams. Here's a formal definition:

Definition 4.11. A circuit algebra consists of the following data:

- For every natural number $n \ge 0$ a set (or a \mathbb{Z} -module) C_n "of circuits with n legs".
- For any wiring diagram D with inputs $\underline{n}_1, \ldots, \underline{n}_k$ and outputs \underline{n} , an operation (denoted by the same letter) $D: C_{n_1} \times \cdots \times C_{n_k} \to C_n$ (or linear $D: C_{n_1} \otimes \cdots \otimes C_{n_k} \to C_n$ if we work with \mathbb{Z} -modules).

We insist that the obvious "identity" wiring diagrams with \underline{n} inputs and \underline{n} outputs act as the identity of C_n , and that the actions of wiring diagrams be compatible in the obvious sense with the composition operation on wiring diagrams.

A silly but useful example of a circuit algebra is the circuit algebra S of empty circuits, or in our context, of "skeletons". The circuits with n legs for S are wiring diagrams with n outputs and no inputs; namely, they are 1-manifolds with boundary \underline{n} (so n must be even).

More generally one may pick some collection of "basic components" (perhaps some logic gates and junctions for electronic circuits as in Figure 20) and speak of the "free circuit algebra" generated by these components. Even more generally we can speak of circuit algebras given in terms of "generators and relations"; in the case of electronics, our relations may include the likes of De Morgan's law $\neg(p \lor q) = (\neg p) \land (\neg q)$ and the laws governing the placement of resistors in parallel or in series. We feel there is no need to present the details here, yet many examples of circuit algebras given in terms of generators and relations appear in this paper, starting with the next section.

People familiar with electric circuits know very well that connectors sometimes come in "male" and "female" versions, and that you can't plug a USB cable into a headphone jack and expect your system to cooperate. Thus one may define "directed circuit algebras" in which the wiring diagrams are oriented, the circuit sets C_n get replaced by $C_{n_1n_2}$ for "circuits with n_1 incoming wires and n_2 outgoing wires" and only orientation preserving connections are ever allowed. Likewise there is a "coloured" version of everything, in which the wires may be coloured by the elements of some given set X which may include among its members the elements "USB" and "audio" and in which connections are allowed only if the colour coding is respected. We will not give formal definitions of directed and/or coloured circuit algebras here, yet we will allow ourselves to freely use these notions. Likewise for the obvious analogues of the skeletons algebra S and for algebras given in terms of generators and relations.

Note that there is an obvious notion of "a morphism between two circuit algebras" and that circuit algebras (directed or not, coloured or not) form a category. We feel that a precise definition is not needed. Yet a lovely example is the "implementation morphism" of logic circuits in the style of Figure 20 into more basic circuits made of transistors and resistors.

Perhaps the prime mathematical example of a circuit algebra is tensor algebra. If t_1 is an element (a "circuit") in some tensor product of vector spaces and their duals, and t_2 is the same except in a possibly different tensor product of vector spaces and their duals, then once an appropriate pairing D (a "wiring diagram") of the relevant vector spaces is chosen, t_1 and t_2 can be contracted ("wired together") to make a new tensor $D(t_1, t_2)$. The pairing D must pair a vector space with its own dual, and so this circuit algebra is coloured by the set of vector spaces involved, and directed, by declaring (say) that some vector spaces are of one gender and their duals are of the other. We have in fact encountered this circuit algebra already, in Section 3.6.

Let G be a group. A G-graded algebra A is a collection $\{A_g : g \in G\}$ of vector spaces, along with products $A_g \otimes A_h \to A_{gh}$ that induce an overall structure of an algebra on $A := \bigoplus_{g \in G} A_g$. In a similar vein, we define the notion of an S-graded circuit algebra:

Definition 4.12. An S-graded circuit algebra, or a "circuit algebra with skeletons", is an algebraic structure C with spaces C_{β} , one for each element β of the circuit algebra of skeletons S, along with composition operations $D_{\beta_1,\ldots,\beta_k}: C_{\beta_1} \times \cdots \times C_{\beta_k} \to C_{\beta}$, defined whenever D is a wiring diagram and $\beta = D(\beta_1,\ldots,\beta_k)$, so that with the obvious induced structure, $\coprod_{\beta} C_{\beta}$ is a circuit algebra. A similar definition can be made if/when the skeletons are taken to be directed or coloured.

Loosely speaking, a circuit algebra with skeletons is a circuit algebra in which every element T has a well-defined skeleton $\varsigma(T) \in \mathcal{S}$. Yet note that as an algebraic structure a circuit algebra with skeletons has more "spaces" than an ordinary circuit algebra, for its spaces are enumerated by skeleta and not merely by integers. The prime examples for circuit algebras with skeletons appear in the next section.

w-tangles

5. W-TANGLES

In 5.1 we introduce v-tangles and w-tangles, the obvious Section Summary. v- and w- counterparts of the standard knot-theoretic notion of "tangles", and briefly discuss their finite type invariants and their associated spaces of "arrow diagrams", $\mathcal{A}^{v}(\uparrow_{n})$ and $\mathcal{A}^{w}(\uparrow_{n})$. We then construct a homomorphic expansion, or a "well-behaved" universal finite type invariant for w-tangles. Once again, the only tangles algebraic tool we need to use is $\exp(a) := \sum_{l \in \mathcal{S}} a^n / n!$ and indeed Section 5.1 is but a routine extension of parts of Section 3. We break away in 5.2 and show that $\mathcal{A}^w(\uparrow_n) \cong \mathcal{U}(\mathfrak{a}_n \oplus \mathfrak{tder}_n \ltimes \mathfrak{tr}_n)$, where \mathfrak{a}_n is an Abelian algebra of rank n and where ssian:KashiwaraVe \mathfrak{toer}_n and \mathfrak{tr}_n , two of the primary spaces used by Alekseev and Torossian AT, have simple descriptions in terms of words and free Lie algebras. In 5.3 we discuss a subclass of w-tangles called "special" w-tangles, and relate them by similar means to Alekseev and Torossian's \mathfrak{sder}_n and to "tree level" ordinary Vassiliev theory.

vw-tangles

5.1. v-Tangles and w-Tangles. With the (surprisingly pleasant) task of defining circuit algebras completed in Section 4.4, the definition of v-tangles and w-tangles is simple.

Definition 5.1. The (S-graded) circuit algebra vT of v-tangles is the S-graded directed circuit algebra generated by two generators in $C_{2,2}$ called the "positive crossing" and the "negative crossing", modulo the usual R2 and R3 moves as depicted in Figure 6 (these relations clearly make sense as circuit algebra relations between our two generators), with the obvious meaning for their skeleta. The circuit algebra wT of w-tangles is the same, except we also mod out by the OC relation of Figure 6 (note that each side in that relation involves only two generators, with the apparent third crossing being merely a projection artifact).

Remark 5.2. One may also define v-tangles and w-tangles using the language of planar algebras, except then another generator is required (the "virtual crossing") and also a few further relations (VR1–VR3, M), and some of the operations (non-planar wirings) become less elegant to define.

Our next task is to study the projectivizations $\operatorname{proj} vT$ and $\operatorname{proj} vT$ of vT and wT. Again, the language of circuit algebras makes it exceedingly simple.

Definition 5.3. The (S-graded) circuit algebra $\mathcal{D}^v = \mathcal{D}^w$ of arrow diagrams is the graded and S-graded directed circuit algebra generated by a single degree 1 generator a in C_{22} algebra generated by a single degree 1 generator a in $C_{2,2}$ called "the arrow" as shown on the right, with the obvious



meaning for its skeleton. There are morphisms $\pi : \mathcal{D}^v \to vT$ and $\pi : \mathcal{D}^w \to wT$ defined by mapping the arrow to an overcrossing minus a no-crossing. (On the right some virtual crossings were added to make the skeleta match). Let \mathcal{A}^v be $\mathcal{D}^v/6T$ and let $\mathcal{A}^w := \mathcal{A}^v/TC =$ ForKnots $\mathcal{D}^w/\overline{4T}, TC$, with 6T, $\overline{4T}$, and TC being the same relation as in Figures 8 and 9 (allowing skeleta parts that are not explicitly connected to really lie on separate skeleton components).

Proposition 5.4. The maps π above induce surjections $\pi : \mathcal{A}^v \to \text{proj} vT$ and $\pi : \mathcal{A}^w \to$ proj wT. Hence in the language of Definition 4.7, A^v and A^w are candidate projectivizations of vT and wT.

Proof. MORE We do not know if \mathcal{A}^v is indeed the projectivizations of vT (also see [BHLR]). Yet in the w case, the picture is simple:

Theorem 5.5. The assignment $\times \mapsto e^a$ (with an obvious interpretation for e^a) extends to a well defined $Z : wT \to \mathcal{A}^w$. The resulting map Z is a homomorphic \mathcal{A}^w -expansion, and in particular, $\mathcal{A}^w \cong \operatorname{proj} wT$ and Z is a homomorphic expansion.

Proof. There is nothing new here. Z is satisfies the Reidemeister moves for the same reasons as in Theorem 2.15 and Theorem 3.11 and as there it also satisfies the universallity property. The rest follows from Proposition 4.8.

In a similar spirit to Definition 3.13, one may define a "w-Jacobi diagram" (often shorts to "arrow diagram") on an arbitrary skeleton. Denote the circuit algebra of formal linear combinations of arrow diagrams by \mathcal{A}^{wt} . We have the following bracket-rise theorem:

Theorem 5.6. The obvious inclusion of diagrams induces a circuit algebra isomorphism $\mathcal{A}^w \cong \mathcal{A}^{wt}$. Furthermore, the \overrightarrow{AS} and \overrightarrow{IHX} relations of Figure 12 hold in \mathcal{A}^{wt} .

Proof. The proof of Theorem 3.15 can be repeated verbatim. Note that that proof does not make use of the connectivity of the skeleton.

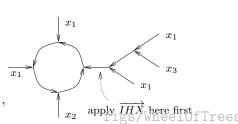
Given the above theorem, we no longer keep the distinction between \mathcal{A}^w and \mathcal{A}^{wt} .

5.2. $\mathcal{A}^w(\uparrow_n)$ and the Alekseev-Torossian Spaces.

c:ATSpaces

Definition 5.7. Let $vT(\uparrow_n)$ (likewise $wT(\uparrow_n)$) be the set of v-tangles (w-tangles) whose skeleton is the disjoint union of *n* directed lines. Likewise let $\mathcal{A}^v(\uparrow_n)$ and $\mathcal{A}^w(\uparrow_n)$ be the parts of \mathcal{A}^v and \mathcal{A}^w in which the skeleton is the disjoint union of *n* directed lines.

In the same manner as in the case of knots (Theorem 3.16), $\mathcal{A}^{w}(\uparrow_{n})$ is a bi-algebra isomorphic (via a diagrammatic PBW theorem, applied independently on each component of the skeleton) to a space $\mathcal{B}^{w}(\star_{n})$ of unitravelent diagrams with symmetrized ends coloured with colours in some *n*-element set (say $\{x_{1}, \ldots, x_{n}\}$), modulo \overrightarrow{AS} and \overrightarrow{IHX} . The primitives \mathcal{P}_{n} of $\mathcal{B}^{w}(\star_{n})$ are the connected diagrams (and hence the primitives of $\mathcal{A}^{w}(\uparrow_{n})$ are the diagram



nected diagrams (and hence the primitives of $\mathcal{A}^{w}(\uparrow_{n})$ are the diagrams that remain connected even when the skeleton is removed). Given the "two in one out" rule for internal vertices, the diagrams in \mathcal{P}_{n} can only be trees or wheels ("wheels of trees" can be reduced to simple wheels by repeatedly using \overrightarrow{IHX} , as on the right).

Thus \mathcal{P}_n is easy to identify. It is a direct sum $\mathcal{P}_n = \langle \text{trees} \rangle \oplus \langle \text{wheels} \rangle$. The wheels part is simply the vector space generated by all cyclic words in the letters x_1, \ldots, x_n . Alekseev and Torossian [AT] denote this space \mathfrak{tr}_n , and so shall we. The trees in \mathcal{P}_n have leafs coloured x_1, \ldots, x_n . Modulo \overrightarrow{AS} and \overrightarrow{IHX} , they correspond to elements of the free Lie algebra \mathfrak{lie}_n on the generators x_1, \ldots, x_n . But the root of each such tree also carries a label in $\{x_1, \ldots, x_n\}$, hence there are *n* types of such trees as separated by their roots, and so \mathcal{P}_n is isomorphic to the direct sum $\mathfrak{tr}_n \oplus \bigoplus_{i=1}^n \mathfrak{lie}_n$ of \mathfrak{tr}_n and *n* copies of \mathfrak{lie}_n .

By the Milnor-Moore theorem [MM], $\mathcal{A}^{w}(\uparrow_{n})$ is isomrphic to the universal enveloping algebra $\mathcal{U}(\mathcal{P}_{n})$, with \mathcal{P}_{n} identified as a subspace of $\mathcal{A}^{w}(\uparrow_{n})$ using the PBW symmetrization map $\chi : \mathcal{B}(\star_{n}) \to \mathcal{A}^{w}(\uparrow_{n})$. Thus in order to understand $\mathcal{A}^{w}(\uparrow_{n})$ as an associative algebra, it is enough to understand the Lie algebra structure induced on \mathcal{P}_{n} via the commutator bracket of $\mathcal{A}^{w}(\uparrow_{n})$.

We now wish to identify $\mathcal{P}(\uparrow_n)$ as the Lie algebra $\mathfrak{tr}_n \rtimes (\mathfrak{a}_n \oplus \mathfrak{tder}_n)$, which in itself is a combination of the Lie algebras \mathfrak{a}_n , \mathfrak{tder}_n and \mathfrak{tr}_n studied by Alekseev and Torossian [AT]. Here are the relevant definitions:

Definition 5.8. Let \mathfrak{a}_n denote the vector space with basis x_1, \ldots, x_n , also regarded as an Abelian Lie algebra of dimension n. As before, let $\mathfrak{lie}_n = \mathfrak{lie}(\mathfrak{a}_n)$ denote the free Lie algebra on n generators, now identified as the basis elements of \mathfrak{a}_n . Let $\mathfrak{der}_n = \mathfrak{der}(\mathfrak{lie}_n)$ be the Lie algebra of derivations acting on \mathfrak{lie}_n , and let

$$\mathfrak{tder}_n = \{ D \in \mathfrak{der}_n : \forall i \; \exists a_i \; \text{s.t.} \; D(x_i) = [x_i, a_i] \}$$

denote the subalgebra of "tangential derivations". A tangential derivation D is determined by the a_i 's for which $D(x_i) = [x_i, a_i]$, and determines them up to the ambiguity $a_i \mapsto a_i + \alpha_i x_i$, where the α_i 's are scalars. Thus as vector spaces, $\mathfrak{a}_n \oplus \mathfrak{tder}_n \cong \bigoplus_{i=1}^n \mathfrak{lie}_n$

Definition 5.9. Let $Ass_n = \mathcal{U}(\mathfrak{lie}_n)$ be the free associative algebra "of words", and let Ass_n^+ be the degree > 0 part of Ass_n. As before, we let $\mathfrak{tr}_n = \operatorname{Ass}_n^+ / (x_{i_1} x_{i_2} \cdots x_{i_m} = x_{i_2} \cdots x_{i_m} x_{i_1})$ denote "cyclic words" or "(coloured) wheels". Ass_n, Ass_n⁺, and \mathfrak{tr}_n are \mathfrak{tor}_n -modules and there is an obvious equivariant "trace" tr : $\operatorname{Ass}_n^+ \to \mathfrak{tr}_n$.

NEW

Proposition 5.10. There is a short exact sequence of Lie algebras $0 \longrightarrow \mathfrak{tr}_n \xrightarrow{\mathcal{T}} \mathcal{P}(\uparrow_n) \xrightarrow{\mathcal{T}} \mathfrak{a}_n \not\cong \mathfrak{tder}_n \longrightarrow 0. \quad \text{The inclusion}$

Call the inclusion map above ι and the quotient map π . ι is defined the natural Proof. way: \mathfrak{tr}_n is spanned by coloured "floating" wheels, and such a wheel is mapped into \mathcal{P}_n by attaching its legs to their assigned strands in arbitrary order. Note that this is well-defined: wheels have only tails, and tails commute.

As vector spaces, the statement is already proven: $\mathcal{P}(\uparrow_n)$ is generated by trees and wheels (with the legs fixed on n strands). When factoring out by the wheels, only trees remain. Trees have one head and many tails. All the tails commute with each other, and commuting a tail with a head on a strands costs a wheel (by STU), thus in the quotient the head also commutes with the tails. Therefore, the quotient is the space of floating (coloured) trees, which we have previously identified with $\bigoplus_{i=1}^{n} \mathfrak{lie}_{n} \cong \mathfrak{a}_{n} \oplus \mathfrak{tder}_{n}$.

It remains to show that the maps are Lie algebra maps as well. For ι this is easy: the Lie algebra \mathfrak{tr}_n is commutative, and is mapped to the commutative (due to TC) subalgebra of $\mathcal{P}(\uparrow_n)$ generated by wheels.

To show that π is a map of Lie algebras, we give two proofs, first a "hands-on" one, then a "conceptual" one.

Hands-on argument. \mathfrak{a}_n is the image of single arrows on one strand. These commute with everything in $\mathcal{P}(\uparrow_n)$, and so does \mathfrak{a}_n in the direct sum.

It remains to show that the bracket of \mathfrak{tder}_n works the same way as commuting trees in $\mathcal{P}(\uparrow_n)$. Let D and D' be elements of \mathfrak{tder}_n represented by $(a_1, ..., a_n)$ and $(a'_1, ..., a'_n)$, meaning that $D(x_i) = [x_i, a_i]$ and $D'(x_i) = [x_i, a'_i]$ for i = 1, ..., n. Let us compute the commutator of these elements:

$$[D, D'](x_i) = (DD' - D'D)(x_i) = D[x_i, a'_i] - D'[x_i, a_i] = = [[x_i, a_i], a'_i] + [x_i, Da'_i] - [[x_i, a'_i], a_i] - [x_i, D'a_i] = {62}$$

$$= [x_i, Da'_i] - [x_i, D'a_i] + [x_i, [a_i, a'_i]] = [x_i, Da'_i - D'a_i + [a_i, a'_i]].$$

Here the third equality is due to the Leibnitz rule of drivations, while the fourth is a Jacobi identity.

Now let T and T' be two trees in $\mathcal{P}(\uparrow_n)/\mathfrak{tr}_n$, their heads on strands i and j, respectively (i may or may not equal j). Let us call the element in \mathfrak{lie}_n given by forming the appropriate commutator of the colors of T's leaves a_i , and similarly a'_j for T'. In \mathfrak{tder}_n , let $D = \pi(T)$ and $D' = \pi(T')$. D and D' are determined by $(0, \ldots, a_i, \ldots, 0)$, and $(0, \ldots, a'_j, \ldots, 0)$, respectively. (In each case, the i - th or the j - th is the only non-zero component). The commutator of these elements is given by $[D, D'](x_i) = [Da'_i - D'a_i + [a_i, a'_i], x_i]$, and $[D, D'](x_j) = [Da'_j - D'a_j + [a_j, a'_j], x_j]$. Note that unless i = j, $a_j = a'_i = 0$.

In $\mathcal{P}(\uparrow_n)/\mathfrak{tr}_n$, all tails commute, as well as a head of a tree with its own tails. Therefore, commuting two trees only incurs a cost when commuting a head of one tree over the tails of the other on the same strand, and the two heads over each other, if they are on the same strand.

If $i \neq j$, then commuting the head of T over the tails of T' by \overline{STU} costs a sum of trees given by Da'_j , with heads on strand j, while moving the head of T' over the tails of T costs exactly $-D'a_i$, with heads on strand i, as needed.

If i = j, then everything happens on starnd *i*, and the cost is $(Da'_i - D'a_i + [a_i, a'_i])$, where the last term is what happens when the two heads cross each other.

Conceptual argument. There is an action of $\mathcal{P}(\uparrow_n)$ on \mathfrak{lie}_n , the following way: introduce and extra strand on the right. An element of \mathfrak{lie}_n corresponds to a tree with its head on the extra strand. The commutator of an element of $\mathcal{P}(\uparrow_n)$ (considered as an element of $\mathcal{P}(\uparrow_{n+1})$ by the obvious inclusion) is again a tree with head on strand (n+1), defined to be the result of the action. The with

The tree we are acting on has only tails on the first n strands, so elements of \mathfrak{tr}_n , which also only have tails, act trivially. So do single (local) arrows on one strand (\mathfrak{a}_n) . It remains to show that trees act as \mathfrak{tder}_n , and it's enough to check this on the generators of \mathfrak{lie}_n (as the Leibnitz rule is obviously satisfied). Generators of \mathfrak{lie}_n are arrows pointing from one of the first n strands, say strand i, to strand (n+1). A tree with head on strand i acts on this

nerator

element, according \overrightarrow{STU} , by forming the commutator, which is exactly the action of \mathfrak{tder}_n . To identify $\mathcal{P}(\uparrow_n)$ as the semidirect product $\mathfrak{tr}_n \rtimes (\mathfrak{a}_n \oplus \mathfrak{tder}_n)$, it remains to show that the short exact sequence above splits. This is indeed the case, although not canonically. Two —of the many— splitting maps $u, l : \mathfrak{tder}_n \oplus \mathfrak{a}_n \to \mathcal{P}(\uparrow_n)$ are described as follows: $tder_n \oplus \mathfrak{a}_n$ is identified with $\bigoplus_{i=1}^n \mathfrak{lie}_n$, which in turn is identified with floating (coloured) trees (including arrows). A map to $\mathcal{P}(\uparrow_n)$ can be given by specifying how to place the legs on thir specified strands. A tree may have many tails but has only one head, and due to TC, only the positioning of the head matters. Let u (for *upper*) be the map placing the head of each tree above all its tails on the same strand, while l (for *lower*) places the head below all the tails. It is obvious that these are both Lie algebra maps and that $\pi \circ u$ and $\pi \circ l$ are both the identity of $\mathfrak{tder}_n \oplus \mathfrak{a}_n$. This makes $\mathcal{P}(\uparrow_n)$ a semidirect product.

div **Definition 5.11.** For any $D \in \mathfrak{tor}_n$, (l-u)D is in the kernel of π , therefore is in the image of ι , so $\iota^{-1}(l-u)D$ makes sense. We call this element div D.

[AT] define div the following way: div $(a_1, ..., a_n) := \sum_{k=1}^n \operatorname{tr}((\partial_k a_k) x_k)$, where ∂_k picks out the words of a sum which end in x_k and deletes their last letter x_k , and deletes all other words (the ones which do not end in x_k).

Proposition 5.13. The div of Definition $\frac{\text{div}}{5.11}$ the div of $\begin{bmatrix} \text{AlekseevTorossian:KashiwaraVergne} \\ \text{AT} \end{bmatrix}$ are the same.

Proof. It is enough to verify the claim for the linear generators of \mathfrak{tder}_n , namely, elements of the form $(0, ..., a_j, ..., 0)$, where $a_j \in \mathfrak{lie}_n$ or equivalently, single (floating, colored) trees, where the color of the head is j. By the Jacobi identity, each a_j can be written in a form $a_j = [x_{i_1}, [x_{i_2}, [..., x_{i_k}]...]$. Equivalently, by \overline{IHX} , each tree has a standard "comb" form, as shown on the picture on the right.

For an associative word $Y = y_1 y_{2_{AT}} y_l \in Ass^+$ we introduce the notation $[Y] := [y_1, [y_2, [..., y_l]...].$ The div of [AT] picks out the words that end in x_j , forgets the rest, and considers these as cyclic words. Therefore, by interpreting the Lie brackets as commutators, one can easily check that for a_j written as above,

$$\operatorname{div}((0,...,a_j,...,0)) = \sum_{\alpha:i_{\alpha}=x_j} -x_{i_1}...x_{i_{\alpha-1}}[x_{i_{\alpha+1}}...x_{i_k}]x_j.$$
(33) divfo

In Definition 5.11, div of a tree is the difference between attaching its head on the appropriate strand (here, strand j) below all of its tails and above. As shown in the figure below, moving the head across each of the tails on strand j requires an j velation, which "costs" a wheel (of trees, which is equivalent to a sum of honest wheels), namely, the head gets connected to the tail in question. So div of the tree represented by a_j is given by

 $\sum_{\alpha:x_{i\alpha}=j}$ "connect the head to the α leaf".

This obviously gets mapped to the formula above via the correspondence between wheels and cyclic words.

MORE NOW. END NEW MORE.

ubsec:sder

5.3. The Relationship with u-Tangles. MORE.

c:w-graphs

MORE.

6. W-TANGLED GRAPHS

7. Odds and Ends

7.1. What means "closed form"? As stated earlier, one of my hopes for this paper is that it will lead to closed-form formulas for tree-level associators. The notion "closed-form" in itself requires an explanation (see footnote 3). Is e^x a closed form expression for $\sum_{n=0}^{\infty} \frac{x^n}{n!}$, or is it just an artificial name given for a transcendental function we cannot otherwise reduce? Likewise, why not call some tree-level associator Φ^{tree} and now it is "in closed form"?

For us, "closed-form" should mean "useful for computations". More precisely, it means that the quantity in question is an element of some space \mathcal{A}^{cf} of "useful closed-form thingies" whose elements have finite descriptions (hopefully, finite and short) and on which some operations are defined by algorithms which terminate in finite time (hopefully, finite and short). Furthermore, there should be a finite-time algorithm to decide whether two descriptions of elements of \mathcal{A}^{cf} describe the same element²⁹. It is even better if the said decision algorithm takes the form "bring each of the two elements in question to a canonical form by means of some finite (and hopefully short) procedure, and then compare the canonical forms verbatim"; if this is the case, many algorithms that involve managing a large number of elements become simpler and faster.

Thus for example, polynomials in a variable x are always of closed form, for they are simply described by finite sequences of integers (which in themselves are finite sequences of digits), the standard operations on polynomials $(+, \times, \text{ and, say, } \frac{d}{dx})$ are algorithmically computable, and it is easy to write the "polynomial equality" computer program. Likewise for rational functions and even for rational functions of x and e^x .

On the other hand, general elements Φ of the space $\mathcal{A}^{\text{tree}}(\uparrow_3)$ of potential tree-level associators are not closed-form, for they are determined by infinitely many coefficients. Thus iterative constructions of associators, such as the one in [BN3] are computationally useful only within bounded-degree quotients of $\mathcal{A}^{\text{tree}}(\uparrow_3)$ and not as all-degree closed-form formulas. Likewise, "explicit" formulas for an associator Φ in terms of multiple ζ -values (e.g. [LM1]) are not useful for computations as it is not clear how to apply tangle-theoretic operations to Φ (such as $\Phi \mapsto \Phi^{1342}$ or $\Phi \mapsto (1 \otimes \Delta \otimes 1)\Phi$) while staying within some space of "objects with finite description in terms of multiple ζ -values". And even if a reasonable space of such objects could be defined, it remains an open problem to decide whether a given rational linear combination of multiple ζ -values is equal to 0.

²⁹In our context, if it is hard to decide within the target space of an invariant whether two elements are equal or not, the invariant is not too useful in deciding whether two knotted objects are equal or not.

ec:FreeInW

7.2. The Injectivity of $i_u: F_n \to wB_{n+1}$. Just for completeness, we sketch here an algebraic proof of the injectivity of the map $i_u: F_n \to wB_{n+1}$ discussed in Section 2.2.3. There's some circularity in our argument — we need this injectivity in order to motivate the definition of the map $\Psi: wB_n \to \operatorname{Aut}(F_n)$, and in the proof below we use Ψ to prove the injectivity of i_u . But Ψ exists regardless of how its definition is motivated, and it can be shown to be well defined by explicitly verifying that it respects the relations defining wB_n . So our proof is logically valid.

Claim 7.1. The map $i_u : F_n \to wB_{n+1}$ is injective.

Proof. (sketch). Let H be the subgroup of wB_{n+1} MORE



:FTDetails

7.3. Finite Type Invariants of v-Braids and w-Braids, in some Detail. As mentioned in Section 2.2, w-braids are v-braids modulo an additional relation. So we start with a discussion of finite type invariants of v-braids. For simplicity we take our base ring to be \mathbb{Q} ; everywhere we could replace it by an arbitrary field of characteristic 0^{30} , and many definitions make sense also over \mathbb{Z} or even with \mathbb{Q} replaced by an arbitrary Abelian group.

7.3.1. Basic Definitions. Let $\mathbb{Q}vB_n$ denote group ring of vB_n , the algebra of formal linear combinations of elements of vB_n , and let $\mathbb{Q}S_n$ be the group ring of S_n . The skeleton homomorphism of Remark 2.1 extends to a homomorphism $\varsigma : \mathbb{Q}vB_n \to \mathbb{Q}S_n$. Let \mathcal{I} (or \mathcal{I}_n when we need to be more precise) denote the kernel of the skeleton homomorphism; it is the ideal in $\mathbb{Q}vB_n$ generated by formal differences of v-braids having the same skeleton. One may easily check that \mathcal{I} is generated by differences of the form $\mathbb{X} - \mathbb{X}$ and $\mathbb{X} - \mathbb{X}$. Following [GPV] we call such differences "semi-virtual crossings" and denote them by \mathbb{X} and \mathbb{X} , respectively³¹. In a similar manner, for any natural number m the mth power \mathcal{I}^m of \mathcal{I} is generated by "m-fold iterated differences" of v-braids, or equally well, by "m-singular v-braids", which are v-braids that are also have exactly m semi-virtual crossings (subject to relations which we don't need to specify).

Let $V: vB_n \to A$ be an invariant of v-braids with values in some vector space A. We say that V is "of type m" (for some $m \in \mathbb{Z}_{\geq 0}$) if its linear extension to $\mathbb{Q}vB_n$ vanishes on \mathcal{I}^{m+1} (alternatively, on all m + 1-singular v-braids, in clear analogy with the standard definition of finite type invariants). If V is of type m for some unspecified m, we say that V is "of finite type". Given a type m invariant V, we can restrict it to \mathcal{I}^m and as it vanishes on \mathcal{I}^{m+1} , this restriction can be regarded as an element of $(\mathcal{I}^m/\mathcal{I}^{m+1})^*$. If two type m invariants define the same element of $(\mathcal{I}^m/\mathcal{I}^{m+1})^*$ then their difference vanishes on \mathcal{I}^m , and so it is an invariant of type m - 1. Thus it is clear that an understanding of $\mathcal{I}^m/\mathcal{I}^{m+1}$ will be instrumental to an inductive understanding of finite type invariants. Hence the following definition.

Definition 7.2. The projectivization³² proj vB_n is the direct sum

$$\operatorname{proj} vB_n := \bigoplus_{m \ge 0} \mathcal{I}^m / \mathcal{I}^{m+1}.$$

Note that throughout this paper, whenever we write an infinite direct sum, we automatically complete it. Therefore an element in proj vB_n is an infinite sequence $D = (D_0, D_1, ...)$, where $D_m \in \mathcal{I}^m/\mathcal{I}^{m+1}$. The projectivization proj vB_n is a graded space, with the degree m piece being $\mathcal{I}^m/\mathcal{I}^{m+1}$.

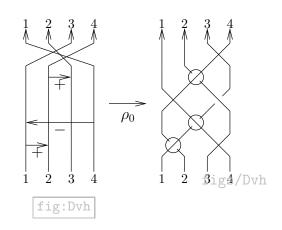
We proceed with the study of proj vB_n (and thus of finite type invariants of v-braids) in three steps. In Section 7.3.2 we introduce a space \mathcal{D}_n^v and a surjection $\rho_0 : \mathcal{D}_n^v \to \text{proj } vB_n$. In Section 7.3.3 we find some relations in ker ρ_0 , most notably the 6T relation, and introduce the quotient $\mathcal{A}_n^v := \mathcal{D}_n^v/6T$. And then in Section 7.3.4 we introduce the notion of a "universal finite type invariant" and explain how the existence of such a gadget proves that $\text{proj } vB_n$

 $^{^{30}}$ Or using the variation of constants method, we can simply declare that \mathbb{Q} is an arbitrary field of characteristic 0.

³¹The signs in $\rtimes \leftrightarrow \times - \times$ and $\Join \leftrightarrow \times - \times$ are "crossings come with their sign and their virtual counterparts come with the opposite sign" [subsec:Projectivization]

³²Why "projectivization"? See Section 4.2.

Figure 22. The horizontal 3-arrow diagram $(D, \beta) = (a_{12}^+ a_{41}^- a_{23}^+, 3421)$ and its image via ρ_0 . The first arrow, a_{12}^+ starts at strand 1, ends at strand 2 and carries a + sign, so it is mapped to a positive semi-virtual crossing of strand 1 over strand 2. Likewise the second arrow a_{41}^- maps to a negative semi-virtual crossing of strand 4 over strand 1, and a_{23}^+ to a positive semi-virtual crossing of strand 2 over strand 3. We also show one possible choice for a representative of the image of $\rho_0(D,\beta)$ in $\mathcal{I}^m/\mathcal{I}^{m+1}$: it is a v-braid with semi-virtual crossings as specified by D and whose overall skeleton is 3421.



is isomorphic to \mathcal{A}_n^v (in a more traditional language this is the statement that every weight system integrates to an invariant).

Unfortunately, we do not know if there is a universal finite type invariant of v-braids. Thus in Section 7.4 we return to the subject of w-braids and prove the weaker statement that there exists a universal finite type invariant of w-braids.

7.3.2. Arrow Diagrams. We are looking for a space that will surject on $\mathcal{I}^m/\mathcal{I}^{m+1}$. In other words, we are looking for a set of generators for \mathcal{I}^m , and we are willing to call two such generators the same if their difference is in \mathcal{I}^{m+1} . But that's easy. Left and right multiples of the formal differences $\mathbb{X} = \mathbb{X} - \mathbb{X}$ and $\mathbb{X} = \mathbb{X} - \mathbb{X}$ generate I, so products of the schematic form

$$B_0(\mathbb{X}|\mathbb{X})B_1(\mathbb{X}|\mathbb{X})B_2\cdots B_{m-1}(\mathbb{X}|\mathbb{X})B_m$$

generate \mathcal{I}^m (here $(\mathbb{X}|\mathbb{X})$ means "either a \mathbb{X} or a \mathbb{X} ", and there are exactly m of those in any product). Furthermore, inside such a product any B_k can be replaced by any other v-braid B'_k having the same skeleton (e.g., with $\varsigma(B_k)$), for then $B_k - B'_k \in \mathcal{I}$ and the whole product changes by something in \mathcal{I}^{m+1} . Also, the relations in (3) and in (5) imply the relations shown on the right for \mathbb{X} , and similar relations for \mathbb{X} . With this freedom, a product as in (34) is determined

by the strand-placements of the \aleph 's and the \aleph 's. That is, for each semi-virtual crossing in such a product, we only need to know which strand number is the "over" strand, which strand number is the "under" strand, and a sign that determines whether it is the positive semi-virtual \aleph or the negative semi-virtual \aleph . This motivates the following definition.

Definition 7.3. A "horizontal *m*-arrow diagrams" (analogues to the "chord diagrams" of, say, [BNI]) is an ordered pair (D,β) in which D is a word of length m in the alphabet $\{a_{ij}^+, a_{ij}^- : i, j \in \{1, \ldots, n\}, i \neq j\}$ and β is a permutation in S_n . Let \mathcal{D}_m^{vh} be the space of formal linear combinations of horizontal *m*-arrow diagrams. We usually use a pictorial notation for horizontal arrow diagram, as demonstrated in Figure 22.

There is a surjection $\rho_0 : \mathcal{D}_m^{vh} \to \mathcal{I}^m/\mathcal{I}^{m+1}$. The definition of ρ_0 is suggested by the first paragraph of this section and an example is shown in Figure 22; we will skip the formal definition here. We also skip the formal proof of the surjectivity of ρ_0 .



Finally, consider the product $\boxtimes \cdot \boxtimes$ and use the second Reidemeister move for both virtual and non-virtual crossings:

 $\mathbb{X} = (\mathbb{X} - \mathbb{X})(\mathbb{X} - \mathbb{X}) = \mathbb{X} + \mathbb{X} - \mathbb{X} - \mathbb{X} = (\mathbb{X} - 1) + (\mathbb{X}) = \mathbb{X} - \mathbb{X}.$

If a total of m-1 further semi-virtual crossings are multiplied into this equality on the left and on the right, along with arbitrary further crossings and virtual crossings, the left hand side of the equality becomes a member of \mathcal{I}^{m+1} , and therefore, as a member of $\mathcal{I}^m/\mathcal{I}^{m+1}$, it is 0. Thus with "..." standing for extras added on the left and on the right, we have that in $\mathcal{I}^m/\mathcal{I}^{m+1}$,

$$0 = \dots (\boxtimes \times - \times \boxtimes) \dots = \rho_0 (\dots)$$

MORE.

7.3.3. The 6T Relations. MORE.

7.3.4. The Notion of a Universal Finite Type Invariant. MORE.

7.4. Finite type invariants of w-braids. MORE.

ubsec:UFTI ec:wbraids

bsubsec:6T




Figure 23. The 15 arrow diagrams of degree at most 2.

bsec:ToTwo

:DegreeOne

7.5. Arrow Diagrams to Degree 2. Just as an example, in this section we study the spaces $\mathcal{A}^{-}(\uparrow)$, $\mathcal{A}^{r-}(\uparrow)$, $\mathcal{P}^{-}(\uparrow)$, $\mathcal{A}^{-}(\bigcirc)$ and $\mathcal{A}^{r-}(\bigcirc)$ in degrees $m \leq 2$ in detail, both in the "v" case and in the "w" case (the "u" case has been known since long).

7.5.1. Arrow Diagrams in Degree 0. There is only one degree 0 arrow diagram, the empty diagram D_0 (see Figure 23). There are no relations, and thus $\{D_0\}$ is the basis of $\mathcal{G}_0\mathcal{A}^-(\uparrow)$ and of $\mathcal{G}_0\mathcal{A}^{r-}(\uparrow)$ and its obvious closure, the empty circle, is the basis of $\mathcal{G}_0\mathcal{A}^-(\bigcirc)$ and of $\mathcal{G}_0\mathcal{A}^{r-}(\bigcirc)$. D_0 is the unit 1, yet $\Delta D_0 = D_0 \otimes D_0 = 1 \otimes 1 \neq D_0 \otimes 1 + 1 \otimes D_0$, so D_0 is not primitive and dim $\mathcal{G}_0\mathcal{P}^-(\uparrow) = 0$.

7.5.2. Arrow Diagrams in Degree 1. There is only two degree 1 arrow diagrams, the "right arrow" diagram D_R and the "left arrow" diagram D_L (see Figure 23). There are no 6T relations, and thus $\{D_R, D_L\}$ is the basis of $\mathcal{G}_1 \mathcal{A}^-(\uparrow)$. Both D_R and D_L vanish modulo FI, so dim $\mathcal{G}_1 \mathcal{A}^{r-}(\uparrow) = \dim \mathcal{G}_1 \mathcal{A}^{r-}(\bigcirc) = 0$. Both D_R and D_L are primitive, so dim $\mathcal{G}_1 \mathcal{P}^-(\uparrow) = 2$. Finally, the closures of D_R and D_L are equal, so $\mathcal{G}_0 \mathcal{A}^-(\bigcirc) = \langle D_R \rangle = \langle D_L \rangle$.

7.5.3. Arrow Diagrams in Degree 2. There are 12 degree 2 arrow diagrams, which we denote D_1, \ldots, D_{12} (see Figure 23). There are six 6T relations, corresponding to the 6 ways of ordering the 3 vertical strands that appear in a 6T relation (see Figure 3) along a long line. The ordering (ijk) becomes the relation $D_3 + D_9 + D_3 = D_6 + D_3 + D_6$. Likewise, $(ikj) \mapsto D_6 + D_1 + D_{11} = D_3 + D_5 + D_1, (jik) \mapsto D_{10} + D_2 + D_6 = D_2 + D_5 + D_3,$ $(jki) \mapsto D_4 + D_7 + D_1 = D_8 + D_1 + D_{11}, (kij) \mapsto D_2 + D_7 + D_4 = D_{10} + D_2 + D_8,$ and $(kji) \mapsto D_8 + D_4 + D_8 = D_4 + D_{12} + D_4$. After some linear algebra, we find that $\{D_1, D_2, D_6, D_8, D_9, D_{11}, D_{12}\}$ form a basis of $\mathcal{G}_2\mathcal{A}^v(\uparrow)$, and that the remaining diagrams reduce to the basis as follows: $D_3 = 2D_6 - D_9$, $D_4 = 2D_8 - D_{12}$, $D_5 = D_9 + D_{11} - D_6$, $D_7 = D_{11} + D_{12} - D_8$, and $D_{10} = D_{11}$. In $\mathcal{G}_2 \mathcal{A}^{rv}(\uparrow)$ we have that $D_{5-12} = 0$, and in view of the above relations, we also get that $D_3 = D_4 = 0$. Thus $\{D_1, D_2\}$ is a basis of $\mathcal{G}_2 \mathcal{A}^{rv}(\uparrow)$. There are 3 OC relations to write for $\mathcal{G}_2\mathcal{A}^w(\uparrow)$: $D_2=D_{10}, D_3=D_6$, and $D_4=D_8$. Along with the 6T relations, we find that $\{D_1, D_3 = D_6 = D_9, D_2 = D_5 = D_7 = D_{10} = D_{11}, D_4 = D_{11}, D_{12} = D_{12}, D_{13} = D_{13}, D_{14} = D_{14}, D_{14}, D_{14}$ $D_8 = D_{12}$ is a basis of $\mathcal{G}_2 \mathcal{A}^w(\uparrow)$ When also mod out by FI, only one diagram remains non-zero in $\mathcal{G}_2\mathcal{A}^{rw}(\uparrow)$ and it is D_1 . We leave the determination of the primitives and the spaces with a circle skeleton as an exercise to the reader.

fig:Deg0-2

8. GLOSSARY OF NOTATION

c:glossary

Δ	Cloning, co-product, 2.5.1.2. subsubsec:	PvB_n	the group of pure v-braids, 2,1,1 subsec:wBraids
Ψ	the map $\Psi: wB_n \to \operatorname{Aut}(F_n), 2.2.3.$	PwB_n	the group of pure w-braids 2.2
σ_i	a crossing between adjacent strands,	S_n	the symmetric group, 2.1.1.
	2.1.1. subsubsec	Abstrac	a virtual crossing between adjacent
σ_{ij}	strand i crosses over strand j , 2.1.2	r	strands, 2.1.1.
ς	the skeleton morphism, 2.1.1.	$^{-}$ UC	the Undercrossings Commute relation,
θ	inversion, antipode, 2511		2.2. subsubsec:Planar
ξ_i	the generators of F_n , 2.2.3.	vB_n	the virtual braid group, 2.1.1.
B_n	the braid group, 2.11	wB_n	the group of w-braids, 2.2.
F_n	the free group, 2.2.3.	x_i	the generators of FA_n , 2.5.1.5.
FA_n	the free associative algebra, 2.5.1.5.	Z	expansions throughout.
OC	the Overcrossings Commute relation,		
	2.2.		

References

waraVergne	[AT]	A. Alekseev and C. Torossian, <i>The Kashiwara-Vergne conjecture and Drinfeld's associators</i> , arXiv:0802.4300.
an:VasCalc	[AS]	Z. Amir-Khosravi and S. Sankaran, $VasCalc - A$ Vassiliev Invariants Calculator, electronic doc-
ruOfProida	[A n]	ument tree, http://katlas.math.toronto.edu/drorbn/?title=VasCalc.
ryOfBraids Statistics	[Ar] [BWC]	 E. Artin, Theory of Braids, Ann. of Math. 48-1 (1947) 101–126. J. C. Baez, D. K. Wise, and A. S. Crans, Exotic Statistics for Strings in 4d BF Theory, Adv. Theor.
DUALISLIUS		Math. Phys. 11 (2007) 707–749, arXiv:gr-qc/0603085.
dUniversal	[Ba]	V. G. Bardakov, The Virtual and Universal Braids, Fundamenta Mathematicae 184 (2004) 1–18,
doni ver sar		arXiv:math.GR/0407400.
tualBraids	[BB]	V. G. Bardakov and P. Bellingeri, <i>Combinatorial Properties of Virtual Braids</i> , to appear in Topology
o a a 1 b 1 a 1 a b		and its Applications, arXiv:math.GR/0609563.
-Natan:WKO	[BN0]	D. Bar-Natan, Finite Type Invariants of W-Knotted Objects: From Alexan-
		der to Kashiwara and Vergne (self-reference), paper and related files at
		http://www.math.toronto.edu/~drorbn/papers/WKO/
nVassiliev	[BN1]	D. Bar-Natan, On the Vassiliev knot invariants, Topology 34 (1995) 423–472.
n:Homotopy	[BN2]	D. Bar-Natan, Vassiliev homotopy string link invariants, Jour. of Knot Theory and its Ramifica-
		tions 4 (1995) 13–32.
-Natan:NAT	[BN3]	D. Bar-Natan, Non-associative tangles, in Geometric topology (proceedings of the Georgia inter-
		national topology conference), (W. H. Kazez, ed.), 139–183, Amer. Math. Soc. and International
		Press, Providence, 1997.
mputations	[BN4]	D. Bar-Natan, Some computations related to Vassiliev invariants, electronic publication,
		http://www.math.toronto.edu/~drorbn/LOP.html#Computations.
tan:Braids	[BN5]	D. Bar-Natan, Vassiliev and quantum invariants of braids, in Proc. of Symp. in Appl. Math. 51
		(1996) 129–144, The interface of knots and physics, (L. H. Kauffman, ed.), Amer. Math. Soc.,
• •	[DNI4]	Providence.
ssociators	[BN6]	D. Bar-Natan, On Associators and the Grothendieck-Teichmuller Group I, Selecta Mathematica,
Notor FWD	[DN7]	New Series 4 (1998) 183–212.
-Natan:EMP	[BN7]	D. Bar-Natan, <i>Finite Type Invariants</i> , in <i>Encyclopedia of Mathematical Physics</i> , (JP. Francoise, C. L. Nahan and Tagu S. T. edg.) Electrical Oxford 2006 (vol. 2 p. 240)
an:AKT-CFA	[BN8]	 G. L. Naber and Tsou S. T., eds.) Elsevier, Oxford, 2006 (vol. 2 p. 340). D. Bar-Natan, Algebraic Knot Theory — A Call for Action, web document, 2006,
all. AN I OF A	[DN0]	http://www.math.toronto.edu/~drorbn/papers/AKT-CFA.html.
ton:Aarhus	[BGRT]	D. Bar-Natan, S. Garoufalidis, L. Rozansky, and D. P. Thurston, <i>The Århus integral of rational</i>
	[10 0101]	homology 3-spheres I–III, Selecta Mathematica, New Series 8 (2002) 315–339, arXiv:q-alg/9706004,
		8 (2002) 341–371, arXiv:math.QA/9801049, 10 (2004) 305–324, arXiv:math.QA/9808013.
ema:v-Dims	[BHLR]	D. Bar-Natan, I. Halacheva, L. Leung, and F. Roukema,
		Some Dimensions of Spaces of Finite Type Invariants of Virtual Knots, submitted.
plications	[BLT]	D. Bar-Natan, T. Q. T. Le, and D. P. Thurston, Two applications of elementary knot
		theory to Lie algebras and Vassiliev invariants, Geometry and Topology 7-1 (2003) 1-31,
		arXiv:math.QA/0204311.
undamental	[BS]	D. Bar-Natan and A. Stoimenow, <i>The fundamental theorem of Vassiliev invariants</i> , in Proc. of the
		Århus Conf. Geometry and physics, (J. E. Andersen, J. Dupont, H. Pedersen, and A. Swann, eds.),
		lecture notes in pure and applied mathematics 184 (1997) 101–134, Marcel Dekker, New-York.
		Also arXiv:q-alg/9702009.
ermutation	[BP]	B. Berceanu and S. Papadima, Universal Representations of Braid and Braid-Permutation Groups,
alfī imlainm	[D/T]	arXiv:0708.0634.
elfLinking	[BT] [BH]	R. Bott and C. Taubes, On the self-linking of knots, Jour. Math. Phys. 35 (1994). T. Brondle and A. Hatebor, Configuration Spaces of Pings and Wickets, arXiv:0805.4354
AndWickets edSurfaces	[BH] [CS]	T. Brendle and A. Hatcher, <i>Configuration Spaces of Rings and Wickets</i> , arXiv:0805.4354. J. S. Carter and M. Saito, <i>Knotted surfaces and their diagrams</i> , Mathematical Surveys and Mono-
eapurraces		graphs 55, American Mathematical Society, Providence 1998.
:Alexander	[CCM]	A. S. Cattaneo, P. Cotta-Ramusino, and M. Martellini, <i>Three-dimensional BF Theories and the</i>
		Alexander-Conway Invariant of Knots, Nucl. Phys. B436 (1995) 355–384, arXiv:hep-th/9407070.

CCFM:BF34	[CCFM]	A. S. Cattaneo, P. Cotta-Ramusino, J. Froehlich, and M. Martellini, <i>Topological BF Theories in 3 and 4 Dimensions</i> , J. Math. Phys. 36 (1995) 6137–6160, arXiv:hep-th/9505027.
lvinMorton	[Ch]	S. V. Chmutov, A proof of the Melvin-Morton conjecture and Feynman diagrams, Jour. of Knot Theory and its Ramifications 7-1 (1998) 23-40.
o:KIforKTG ntumGroups	[Da] [Dr1]	 Z. Dancso, On a Kontsevich Integral for Knotted Trivalent Graphs, arXiv:0811.4615. V. G. Drinfel'd, Quantum Groups, in Proceedings of the International Congress of Mathematicians, 798–820, Berkeley, 1986.
:QuasiHopf feld:GalQQ	[Dr2] [Dr3]	 V. G. Drinfel'd, Quasi-Hopf Algebras, Leningrad Math. J. 1 (1990) 1419–1457. V. G. Drinfel'd, On Quasitriangular Quasi-Hopf Algebras and a Group Closely Connected with
e:Kishinos	[Dye]	 Gal(Q/Q), Leningrad Math. J. 2 (1991) 829–860. H. A. Dye, Virtual knots undetected by 1 and 2-strand bracket polynomials, Topology and its Applications 153-1 (2005) 141–160, arXiv:math.GT/0402308.
Processing ialgebrasl	[Ep] [EK]	 D. Epstein, Word Processing in Groups, AK Peters, 1992. P. Etingof and D. Kazhdan, Quantization of Lie Bialgebras, I, Selecta Mathematica, New Series 2 (1996) 1–41, arXiv:q-alg/9506005.
ermutation tionGroups quivalence	[FRR] [Gol] [Gou1]	 R. Fenn, R. Rimanyi, and C. Rourke, <i>The Braid-Permutation Group</i>, Topology 36 (1997) 123–135. D. L. Goldsmith, <i>The Theory of Motion Groups</i>, Mich. Math. J. 28-1 (1981) 3–17. M. Goussarov, <i>On n-equivalence of knots and invariants of finite degree</i>, Zapiski nauch. sem. POMI
1		208 (1993) 152–173 (English translation in <i>Topology of manifolds and varieties</i> (O. Viro, editor), Amer. Math. Soc., Providence 1994, 173–192).
3Manifolds	[Gou2]	M. Goussarov, <i>Finite type invariants and n-equivalence of 3-manifolds</i> , C. R. Acad. Sci. Paris Sér I Math. 329-6 (1999) 517–522.
rtualKnots	$[\mathrm{GPV}]$	M. Goussarov, M. Polyak, and O. Viro, <i>Finite type invariants of classical and virtual knots</i> , Topology 39 (2000) 1045–1068, arXiv:math.GT/9810073.
ormalForms	[GK]	M. Gutiérrez and S. Krstić, Normal Forms for Basis-Conjugating Automorphisms of a Free Group, Int. Jour. of Algebra and Computation 8-6 (1998) 631–669.
aum:Milnor	[HM]	N. Habegger and G. Masbaum, <i>The Kontsevich integral and Milnor's invariants</i> , Topology 39 (2000) 1253–1289.
o:Claspers uShima:R2K	[Hab] [HKS]	 K. Habiro, Claspers and finite type invariants of links, Geom. Topol. 4 (2000) 1–83. K. Habiro, T. Kanenobu, and A. Shima, Finite Type Invariants of Ribbon 2-Knots, in Low Dimensional Topology, (H. Nencka, ed.) Cont. Math. 233 (1999) 187–196.
hima:R2KII	[HS]	K. Habiro and A. Shima, <i>Finite Type Invariants of Ribbon 2-Knots, II</i> , Topology and its Applications 111-3 (2001) 265–287.
icAnalogue	[Hav]	A. Haviv, Towards a diagrammatic analogue of the Reshetikhin-Turaev link invariants, Hebrew University PhD thesis, September 2002, arXiv:math.QA/0211031.
rAlgebrasI	[Jon]	V. Jones, <i>Planar algebras</i> , <i>I</i> , New Zealand Journal of Mathematics, to appear, arXiv:math.QA/9909027.
notQuandle	[Joy]	D. Joyce, A Classifying Invariant of Knots, the Knot Quandle, Journal of Pure and Appl. Algebra 23 (1982) 37–65.
rationsR2K	[KS]	T. Kanenobu, A. Shima, Two Filtrations of Ribbon 2-konts, Topology and Appl. 121 (2002) 143– 168.
Conjecture	[KV]	M. Kashiwara and M. Vergne, <i>The Campbell-Hausdorff Formula and Invariant Hyperfunctions</i> , Invent. Math. 47 (1978) 249–272.
an:OnKnots KnotTheory	[Ka1] [Ka2]	L. H. Kauffman, On knots, Princeton Univ. Press, Princeton, 1987. L. H. Kauffman, Virtual Knot Theory, European J. Comb. 20 (1999) 663–690, arXiv:math.GT/9811028.
tualBraids	[KL]	L. H. Kauffman and S. Lambropoulou, <i>Virtual Braids</i> , Fundamenta Mathematicae 184 (2005) 159–186, arXiv:math.GT/0407349.
ler:Twelve	[Kn]	J. A. Kneissler, <i>The number of primitive Vassiliev invariants up to degree twelve</i> , preprint, June 1997, arXiv:q-alg/9706022.
hno:deRham	[Ko]	T. Kohno, Vassiliev invariants and de-Rham complex on the space of knots, Contemp. Math. 179 (1994) 123–138.

irtualLink	[Kup]	G. Kuperberg, What is a Virtual Link?, Algebr. Geom. Topol. 3 (2003) 587–591,
• .	[T Z]	arXiv:math.GT/0208039.
ssociators	[Kur] [Le]	 V. Kurlin, Compressed Drinfeld associators, Journal of Algebra 292-1 (2005) 184-242. T. Q. T. Le, An invariant of integral homology 3-spheres which is universal for all finite type
LIVELSALLIS	[ne]	invariants, in Solitons, geometry and topology: on the crossroad, (V. Buchstaber and S. Novikov,
ami AIOMEL V	[T] [1]	eds.) AMS Translations Series 2, Providence, arXiv:q-alg/9601002.
ami:HOMFLY	[LM1]	T. Q. T. Le and J. Murakami, On Kontsevich's integral for the HOMFLY polynomial and relations of multiple ζ -numbers, Topology and its Applications 62 (1995) 193–206.
:Universal	[LM2]	T. Q. T. Le and J. Murakami, The universal Vassiliev-Kontsevich invariant for framed oriented links, Compositio Math. 102 (1996) 41–64, arXiv:hep-th/9401016.
:Universal	[LMO]	T. Q. T. Le, J. Murakami, and T. Ohtsuki, On a universal quantum invariant of 3-manifolds, Topology 37-3 (1998) 539–574, arXiv:q-alg/9512002.
ClosedForm	[Lee]	P. Lee, Closed-Form Associators and Braidors in a Partly Commutative Quotient, University of
toreUighor		Toronto preprint, December 2007, http://individual.utoronto.ca/PetersKnotPage/. Tom Leinster, <i>Higher Operads, Higher Categories</i> , London Mathematical Society Lecture Note Se-
ter:Higher	[Lei]	ries 298 , Cambridge University Press, ISBN 0-521-53215-9, arXiv:math.CT/0305049.
antLinking	[Les1]	C. Lescop, Knot Invariants Derived from the Equivariant Linking Pairing, arXiv:1001.4474.
escop:Cube	[Les2]	C. Lescop, On the Cube of the Equivariant Linking Pairing for 3 Manifolds of Rank One, in preparation.
alFormulas	[Leu]	L. Leung, Combinatorial Formulas for Classical Lie Weight Systems on Arrow Diagrams, University of Toronto preprint, December 2008, arXiv:0812.2342.
berum:gl11	[Lie]	J. Lieberum, The Drinfeld Associator of $gl(1 1)$, arXiv:math.QA/0204346.
Expansions	[Lin]	X-S. Lin, Power Series Expansions and Invariants of Links, in Geometric topology (proceedings of
		the Georgia international topology conference), (W. H. Kazez, ed.), 184–202, Amer. Math. Soc. and International Press, Providence, 1997.
olitar:CGT	[MKS]	W. Magnus, A. Karras, and D. Solitar, Combinatorial Group Theory: Presentations of Groups in Terms of Generators and Relations, Wiley, New York, 1966.
onjugating	[Mc]	J. McCool, On Basis-Conjugating Automorphisms of Free Groups, Can. J. Math. 38-6 (1986) 1525–1529.
Moore:Hopf	[MM]	J. Milnor and J. Moore, On the structure of Hopf algebras, Annals of Math. 81 (1965) 211–264.
Naot:BF	[Na]	G. Naot, On Chern-Simons Theory with an Inhomogeneous Gauge Group and BF Theory Knot Invariants, J. Math. Phys. 46 (2005) 122302, arXiv:math.GT/0310366.
alHomology	[Oh]	T. Ohtsuki, Finite type invariants of integral homology 3-spheres, Jour. of Knot Theory and its Ramifications $5(1)$ (1996) 101–115.
owDiagrams	[Po]	M. Polyak, On the Algebra of Arrow Diagrams, Let. Math. Phys. 51 (2000) 275–291.
tsAndLinks	[Rol]	D. Rolfsen, Knots and Links, AMS Chelsea, 2003.
oukema:GPV	[Rou]	F. Roukema, Goussarov-Polyak-Viro Combinatorial Formulas for Finite Type Invariants, arXiv:0711.4001.
TorusKnots	[Sa]	S. Satoh, Virtual Knot Presentations of Ribbon Torus Knots, J. of Knot Theory and its Ramifica- tions 9-4 (2000) 531–542.
xpressions	[Th]	D. Thurston, Integral expressions for the Vassiliev knot invariants, Harvard University senior thesis,
:Primitive	[Vai]	 April 1995, arXiv:math.QA/9901110. A. Vaintrob, Melvin Morton Conjecture and Primitive Feynman Diagrams, Int. Jour. of Math. 8-4 (1007) 527 552
ev:CohKnot	[Vas]	(1997) 537-553. V. A. Vassiliev, Cohomology of knot spaces, in Theory of Singularities and its Applications (Provi-
	[,]	dence) (V. I. Arnold, ed.), Amer. Math. Soc., Providence, 1990.
Embeddings	[Win]	B. Winter, On Codimension Two Ribbon Embeddings, arXiv:0904.0684.

Everything below is to be blanked out before the completion of this paper.

To Do

Unsorted.

- Verify conventions in the definition of Ψ .
- Add something about ribbon surfaces.
- Clarify the relationship between UTFI and expansions.
- Clarify the 4D conventions for FlyingRings and RibbonTubes.
- Pageref and name non-local refs.

Sorted.

- Do the w-knots section.
- Finish the "FT in detail" section.
- Start with w-tangles.
- Write the "more on expansions" section.
- Finish the paper.
- Freeze Mathematica notebooks.

RECYCLING

Exercise 8.1. Do the same for the obviously-defined "w-links", excluding the material about the Alexander polynomial. Note that the wheels that are obtained in the case of w-links have legs coloured by the components of the w-link in question. Hence if there is more than one component, the number of such wheels grows exponentially in the degree and thus Z contains more information than can be coded in a polynomial of even a multi-variable polynomial.

Conjecture 8.2. In the case of ordinary links seen as w-links, if we mod out the target space of Z by the "Commutators Commute" relation shown on the right, what remains of the wheels part of Z is precisely the multi-variable Alexander polynomial.



DEPARTMENT OF MATHEMATICS, UNIVERSITY OF TORONTO, TORONTO ONTARIO M5S 2E4, CANADA *E-mail address*: drorbn@math.toronto.edu, zsuzsi@math.toronto.edu *URL*: http://www.math.toronto.edu/~drorbn, http://www.math.toronto.edu/zsuzsi